

POST MATCH SUMMARY REPORT



JUDENTUS

Al Ain FC 0 - 5 Juventus FC

Group G - Match 16 18 June 2025 21:00 Kick Off Audi Field

Match Summary - Teams



Al Ain FC

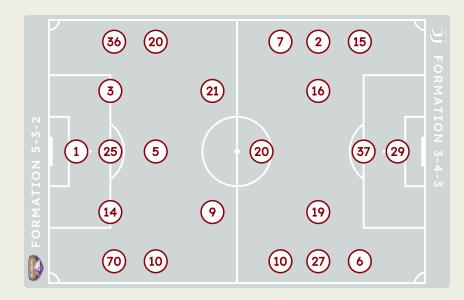
STARTING

- 5 MF PARK Yongwoo + 76'
- 9 FW Kodjo LABA
- 10 FW KAKU **↓ 77'**
- 2 14 DF Marcel RATNIK
- 20 MF Matias PALACIOS
- 20 MF Mailas PALACIOS
- 21 MF Soufiane RAHIMI 👃 90+2'
- 25 DF RAMY RABIA
- 36 DF Facundo ZABALA
- 70 MF Abdoul Karim TRAORE 73

SUBSTITUTES

- 17 GK KHALID EISA
 - 4 DF Yahya BENKHALEQ
- 🕽 6 MF YAHIA NADER 👚 68'
- 8 MF MOHAMMED ABBAS
- 13 FW Houssine RAHIMI
- 15 MF ERIK
- 2 16 DF KHALID ALHASHMI
- 🕽 19 MF Mateo SANABRIA
- 28 MF Nassim CHADLI 1 76'
- 29 DF FABIO CARDOSO
- 🔍 56 DF Amadou NIANG 🚹 68'
- 72 FW MOHAMED AWADALLA
- 97 DF Adis JASIC 177'
- 99 FW Josna LOULENDO

♦



Distribution in the Final Third



Juventus FC



STARTING

- Michele DI GREGORIO GK 29
 - ALBERTO COSTA DF 2
 - Lloyd KELLY DF 6
- **60' ⊕ 58' ⊕ 21'** FRANCISCO CONCEICAO FW 7
 - **↓ 62' ③ 31'** Kenan YILDIZ FW 10 (
 - Pierre KALULU DF 15
 - 5' Weston McKENNIE MF 16
 - Weston McKeninte MF 10
 - **↓ 45′** Khephren THURAM MF 19
- ↓ 71′
 ⊕ 45+4′
 ⊕ 11′
 Randal KOLO MUANI
 FW 20
 - 16' Andrea CAMBIASO DF 27

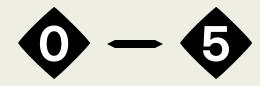
 71' Nicolo SAVONA DF 37

SUBSTITUTES

- Carlo PINSOGLIO GK 23
- Giovanni DAFFARA GK 38
- Giovanni GAROFANI GK 64
- 82' 171' Federico GATTI DF 4
 - Manuel LOCATELLI MF 5
 - 400 T KOOPMETNERS ME S
- ↑ 62′ Teun KOOPMEINERS MF 8 ↑ 71′ Dusan VLAHOVIC FW 9
 - Nico GONZALEZ FW 11
 - Vasilije ADZIC MF 17
 - Filip KOSTIC MF 18
 - 1 45' Timothy WEAH FW 22
 - Daniele RUGANI DF 24
 - ↑ 45′ DOUGLAS LUIZ MF 26
 - Jonas ROUHI DF 40
 - Samuel MBANGULA FW 51

Match Summary - Key Statistics





Juventus FC



Possession



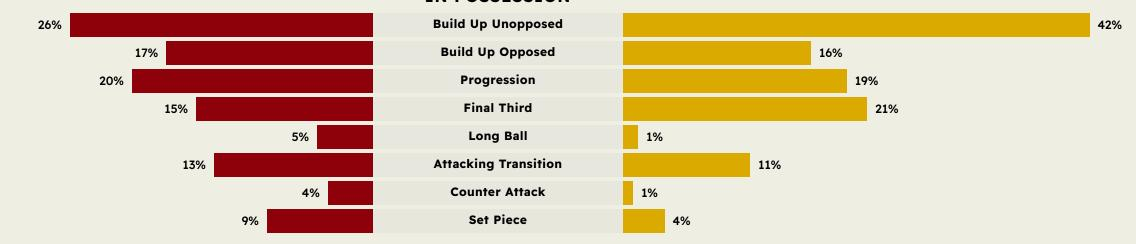


Phases of Play

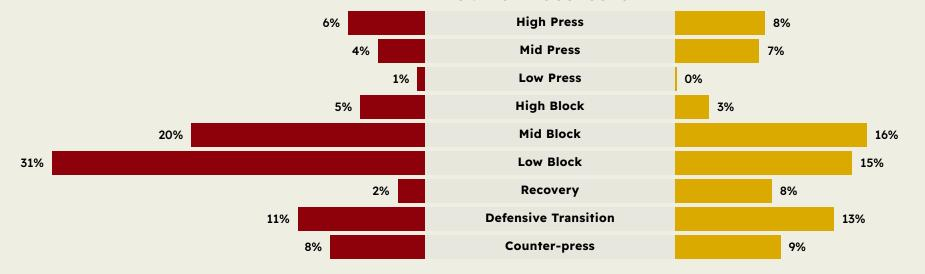




IN POSSESSION



OUT OF POSSESSION



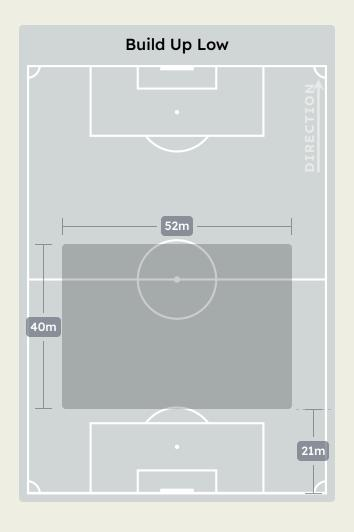


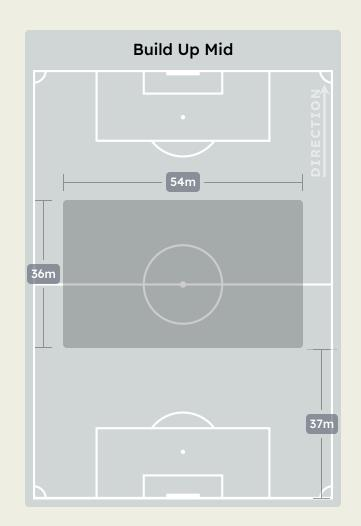
IN POSSESSION

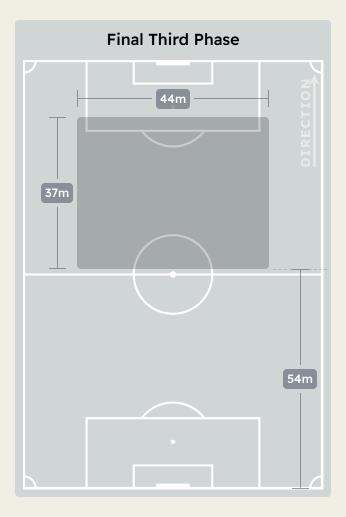


In Possession Line Height & Team Length





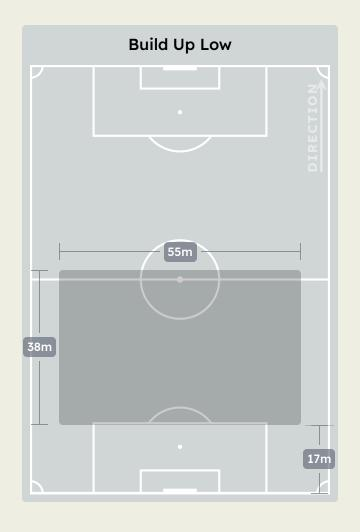


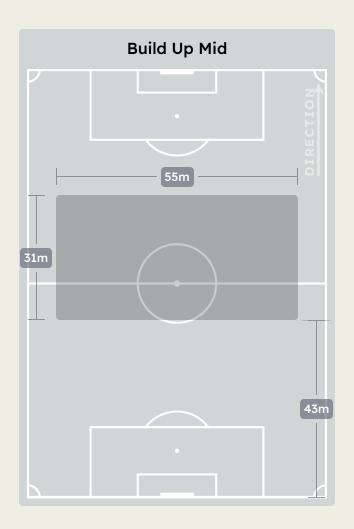


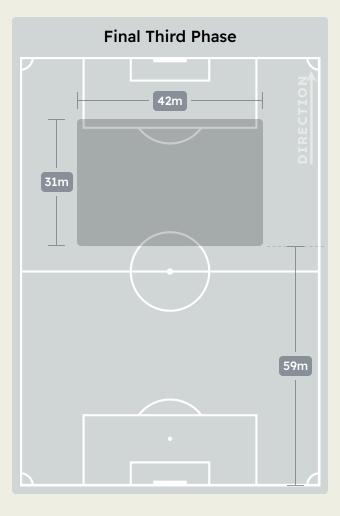
In Possession Line Height & Team Length













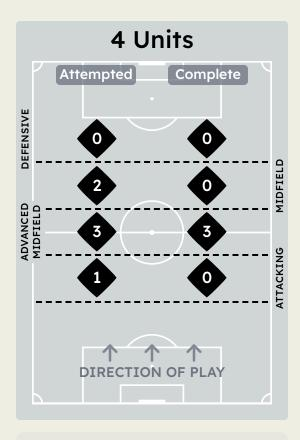
Attempted Line Breaks

122

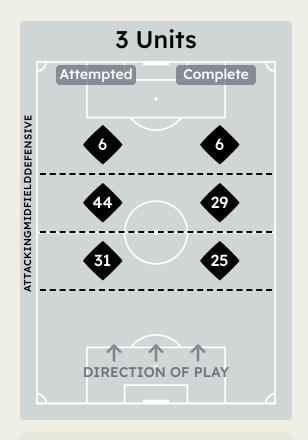




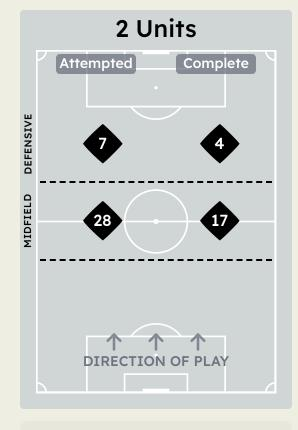




Attempted Line Breaks 6
Inside Shape 6
Outside Shape 0



Attempted Line Breaks 81
Inside Shape 50
Outside Shape 31



Attempted Line Breaks 35
Inside Shape 21
Outside Shape 14



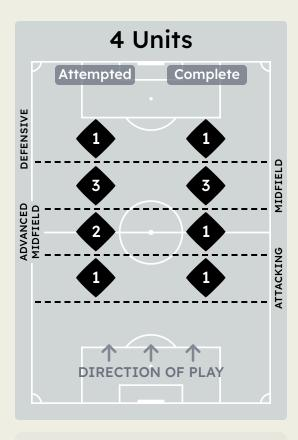
Attempted Line Breaks

149

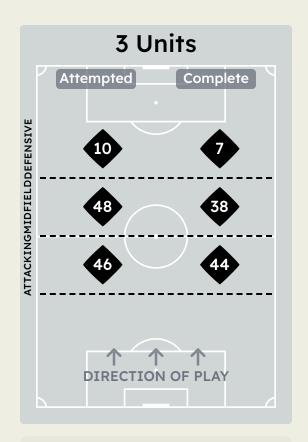




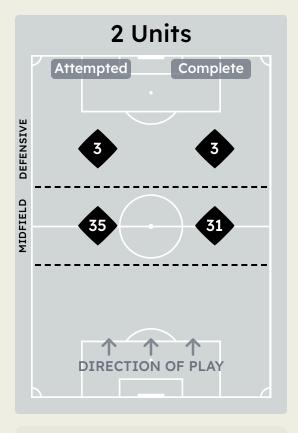




Attempted Line Breaks 7
Inside Shape 2
Outside Shape 5



Attempted Line Breaks	104
Inside Shape	49
Outside Shape	55



Attempted Line Breaks	38
Inside Shape	17
Outside Shape	21



						4 U	nits			3 Units		2 U	Inits		Direction		Di	stribution [*]	Туре
#	Player	Line Breaks Attempted	Line Breaks Completed	Line Break Completion %	Attacking Line	Attacking Midfield Line	Midfield Line	Defensive Line	Attacking Line	Midfield Line	Defensive Line	Midfield Line	Defensive Line	Through	Around	Over	Pass	Cross	Ball Progression
1	RUI PATRICIO	13	8	62%		2			5	5		1				13	13		
3	KOUAME AUTONNE	7	6	86%					5	2				2	3	2	7		
5	PARK Yongwoo	11	6	55%						4		7		4	5	2	9		2
9	Kodjo LABA	3	2	67%						1			2	2	1		3		
10	KAKU	10	9	90%					2	4	2	2		3	2	5	9	1	
14	Marcel RATNIK	14	10	71%					7	5	1		1	2	5	7	14		
20	Matias PALACIOS	11	7	64%		1				4		5	1	5	3	3	10	1	
21	Soufiane RAHIMI	1	1	100%							1				1				1
25	RAMY RABIA	12	8	67%					6	2		4		4	3	5	12		
36	Facundo ZABALA	16	11	69%					3	6		5	2	3	10	3	13		3
70	Abdoul Karim TRAORE	10	6	60%			2		3	2	2	1		2	4	4	10		
6	YAHIA NADER	5	4	80%						3		1	1	4	1		5		
28	Nassim CHADLI	2	1	50%						2					1	1	2		
56	Amadou NIANG	3	2	67%						2		1		1	2		3		
80	Joshua UDOH																		
97	Adis JASIC	4	3	75%	1					2		1		2	1	1	4		

Juventus FC



						4 Uı	nits			3 Units		2 \	Jnits		Direction		Di	stribution ⁻	Гуре
#	Player	Line Breaks Attempted	Line Breaks Completed	Line Break Completion %	Attacking Line	Attacking Midfield Line	Midfield Line	Defensive Line	Attacking Line	Midfield Line	Defensive Line	Midfield Line	Defensive Line	Through	Around	Over	Pass	Cross	Ball Progression
29	Michele DI GREGORIO	13	8	62%	1	1			6	4		1		2	2	9	13		
2	ALBERTO COSTA	10	7	70%			1			7		2		4	4	2	9		1
6	Lloyd KELLY	19	18	95%					9	6		4		3	13	3	19		
7	FRANCISCO CONCEICAO	12	12	100%						5	1	4	2	2	10		10		2
10	Kenan YILDIZ	6	5	83%		1				2	1	2		2	2	2	5	1	
15	Pierre KALULU	17	16	94%					9	2	1	5		5	11	1	17		
16	Weston McKENNIE	11	9	82%					1	8		2		8	2	1	11		
19	Khephren THURAM	11	10	91%			1	1	1	4	1	3		5	1	5	10		1
20	Randal KOLO MUANI	2	1	50%						1	1			1	1		2		
27	Andrea CAMBIASO	4	4	100%					1	1		1	1	2		2	4		
37	Nicolo SAVONA	9	8	89%					7		1	1		1	6	2	9		
4	Federico GATTI	2	2	100%					1			1		1	1		1		1
8	Teun KOOPMEINERS	6	4	67%			1		3	1	1			5		1	6		
9	Dusan VLAHOVIC																		
22	Timothy WEAH	12	10	83%					2	5	2	3		3	9		12		
26	DOUGLAS LUIZ	15	15	100%					6	2	1	6		10	4	1	14		1

Passing Networks



# Passes From ↓ to →	RUI PATRICIO	KOUAME AUTONNE	PARK Yongwoo	Kodjo LABA	KAKU	Marcel RATNIK	Matias PALACIOS	Soufiane RAHIMI	RAMY RABIA	Facundo ZABALA	Abdoul Karim TRAORE	YAHIA NADER	Nassim CHADLI	Amadou NIANG	Joshua UDOH	Adis JASIC
1 RUI PATRICIO		C	O	4	1	U	1	1	4	3	S	J	U	J	J	U
3 KOUAME AUTONNE	1		1	2			1	2	3	3						
5 PARK Yongwoo		3		4	5	1	3	1		9	5			1		
9 Kodjo LABA			3		3	1	4	3	1	1	1	1	2			
10 KAKU		1	5	5		1	4	1	1	4	1	1				
14 Marcel RATNIK	3		1	2	2		2	1	6		6		1			4
20 Matias PALACIOS	1	4	6	1	9	1		1	1	7	5					
21 Soufiane RAHIMI		1	1				4		1	2	1	2	1			
25 RAMY RABIA	9	2	1	3	1	10	1			2	1	1		1		
36 Facundo ZABALA			3	3			9	5			1	4		1		
70 Abdoul Karim TRAORE			3	1	3	7	1	1	4	1		4	2			
6 YAHIA NADER				2	2	1		2		3	1)	5		1
28 Nassim CHADLI						3								J		1
56 Amadou NIANG				1					6	2	2)	J
80 Joshua UDOH																J
97 Adis JASIC				2							2		1	1		

Top 5 Player to Player Passers										
Player	Passed To	% of Total Team Passes								
RAMY RABIA	Marcel RATNIK	3.3%								
PARK Yongwoo	Facundo ZABALA	3%								
Matias PALACIOS	KAKU	3%								
RAMY RABIA	RUI PATRICIO	3%								
Facundo ZABALA	Matias PALACIOS	3%								

Passing Networks

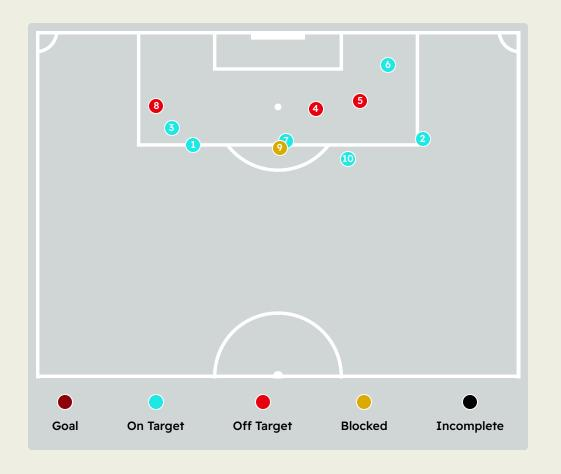
# Passes From ↓ to →	Michele DI GREGORIO	ALBERTO COSTA	Lloyd KELLY	FRANCISCO CONCEICAO	Kenan YILDIZ	Pierre KALULU	Weston McKENNIE	Khephren THURAM	Randal KOLO MUANI	Andrea CAMBIASO	Nicolo SAVONA	Federico GATTI	Teun KOOPMEINERS	Dusan VLAHOVIC	Timothy WEAH	DOUGLAS LUIZ
29 Michele DI GREGORIO		3	7	1	1	6	1		1		2	1	1			
2 ALBERTO COSTA	1		J	10	2	13	6	1	2	1		1		1		2
6 Lloyd KELLY	5			4	5	2	3	4	3	11	4	1	6		15	3
7 FRANCISCO CONCEICAO		6	2		5	9	1	4	1	1	3	1			2	4
10 Kenan YILDIZ			2	3		1	3	4	1	5	4				1	
15 Pierre KALULU	6	16	5	10	3		5	4	2	1	12	3	4		1	12
16 Weston McKENNIE		6	2	5	1	11		2	1	3	4	1	2	1		7
19 Khephren THURAM		2	9	3	2	2	1		3	4	3					
20 Randal KOLO MUANI	1	2	1		2	2	1	1		1					1	
27 Andrea CAMBIASO		1	5	1	1	2	3	8	1		3					
37 Nicolo SAVONA	9	1	11	2	4	9	4	3		J		J	U		1	5
4 Federico GATTI	1	2	4	1		2	1				J		2		2	2
8 Teun KOOPMEINERS	1	1	5			5	3					3		1	3	4
9 Dusan VLAHOVIC							2						1		J	J
22 Timothy WEAH		1	7		2	2			1			2	6	1		10
26 DOUGLAS LUIZ		3	5	7		10	10				4	3	6		3	

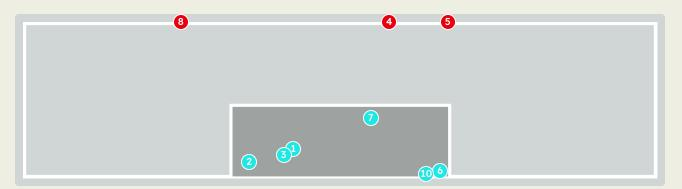
Juventus FC



Top 5 Player to Player Passers									
Player	Passed To	% of Total Team Passes							
Pierre KALULU	ALBERTO COSTA	2.8%							
Lloyd KELLY	Timothy WEAH	2.6%							
ALBERTO COSTA	Pierre KALULU	2.3%							
Pierre KALULU	DOUGLAS LUIZ	2.1%							
Pierre KALULU	Nicolo SAVONA	2.1%							





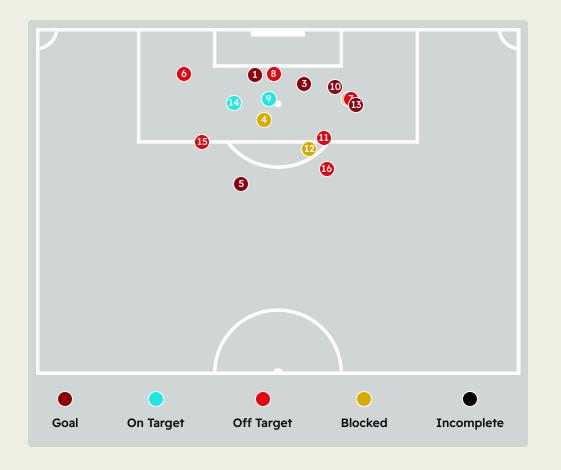


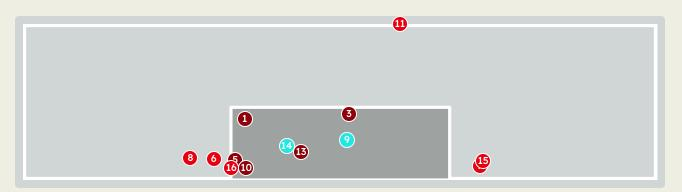
Key	Outcome	Shots
•	Goals	0
	On Target	6
•	Off Target	3
	Blocked	1
•	Incomplete	0



Time	Player	Outcome	Body Part	Delivery Type
9	ಎ Facundo ZABALA	On Target - Saved	Right Foot	Ball Progression
16	,	On Target - Goal Prevented	Left Foot	Freekick
18	∠	On Target - Saved	Right Foot	Other
24	∠ ₁ Soufiane RAHIMI	Off Target	Head	Cross
45	,	Off Target	Head	Pass
45	∪ Kodjo LABA	On Target - Saved	Right Foot	Other
48	∪ Kodjo LABA	On Target - Saved	Right Foot	Pass
48	ಎರ್ Facundo ZABALA	Off Target	Left Foot	Ball Progression
79	∪ Kodjo LABA	Incomplete - Blocked	Right Foot	Pass
85	∠∪ Nassim CHADLI	On Target - Saved	Left Foot	Pass







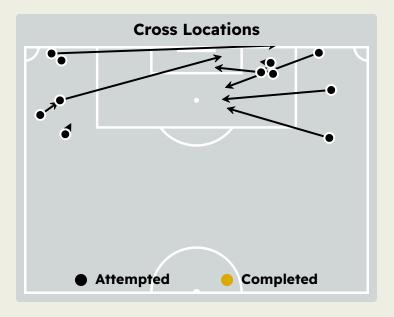
Key	Outcome	Shots
•	Goals	5
•	On Target	2
•	Off Target	6
•	Blocked	3
•	Incomplete	0

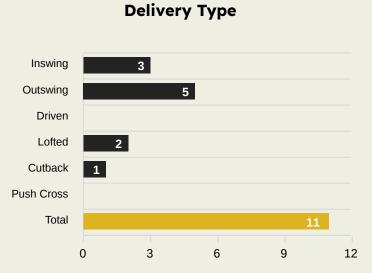


Time	Player	Outcome	Body Part	Delivery Type
10	∠∪ Randal KOLO MUANI	On Target - Goal	Head	Cross
20	⊷ Kenan YILDIZ	Incomplete - Blocked	Right Foot	Pass
20	FRANCISCO CONCEICAO	Deflected On Target - Goal	Left Foot	Pass
29	√ Khephren THURAM	Incomplete - Blocked	Right Foot	Pass
30	. Kenan YILDIZ	On Target - Goal	Right Foot	Pass
34	. Kenan YILDIZ	Off Target	Left Foot	Pass
37	FRANCISCO CONCEICAO	Deflected Off Target - Defensive Event	Left Foot	Pass
39	□ Lloyd KELLY	Off Target	Head	Corner
44	□ Lloyd KELLY	On Target - Saved	Head	Pass
48	∠∪ Randal KOLO MUANI	On Target - Goal	Right Foot	Pass
52	→ Weston McKENNIE	Off Target	Left Foot	Pass
56	∠ ALBERTO COSTA	Incomplete - Blocked	Right Foot	Pass
57	FRANCISCO CONCEICAO	Deflected On Target - Goal	Left Foot	Ball Progression
65	∠∪ Randal KOLO MUANI	On Target - Saved	Right Foot	Pass
88	20 DOUGLAS LUIZ	Off Target	Right Foot	Pass
89	20 DOUGLAS LUIZ	Off Target	Right Foot	Pass

Crosses (Open Play)





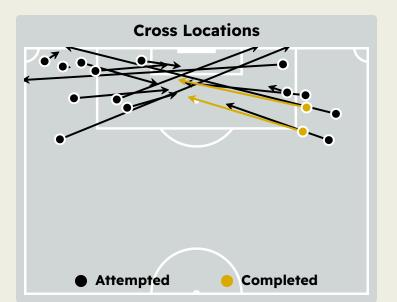


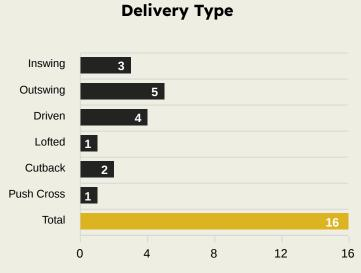
Cross Zones							
	0		3				
5				3			

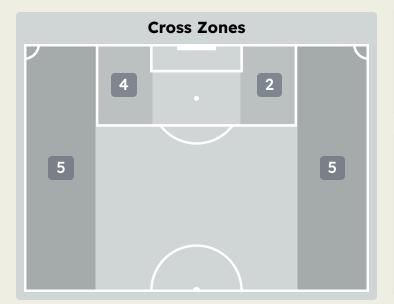


#	Player	Inswing	Outswing	Driven	Lofted	Cutback	Push Cross	Total Attempted
1	RUI PATRICIO							
3	KOUAME AUTONNE							
5	PARK Yongwoo		1					1
9	Kodjo LABA				1			1
10	KAKU	1			1			2
14	Marcel RATNIK							
20	Matias PALACIOS	1	1					2
21	Soufiane RAHIMI	1	2			1		4
25	RAMY RABIA							
36	Facundo ZABALA		1					1
70	Abdoul Karim TRAORE							
6	YAHIA NADER							
28	Nassim CHADLI							
56	Amadou NIANG							
80	Joshua UDOH							
97	Adis JASIC							

Crosses (Open Play)









Juventus FC



#	Player	Inswing	Outswing	Driven	Lofted	Cutback	Push Cross	Total Attempted
29	Michele DI GREGORIO							
2	ALBERTO COSTA		1		1		1	3
6	Lloyd KELLY			3		1		4
7	FRANCISCO CONCEICAO	1	1	1				3
10	Kenan YILDIZ		1			1		2
15	Pierre KALULU	1						1
16	Weston McKENNIE							
19	Khephren THURAM		2					2
20	Randal KOLO MUANI							
27	Andrea CAMBIASO	1						1
37	Nicolo SAVONA							
4	Federico GATTI							
8	Teun KOOPMEINERS							
9	Dusan VLAHOVIC							
22	Timothy WEAH							
26	DOUGLAS LUIZ							

Offering to Receive

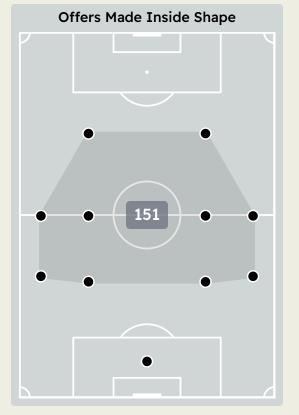


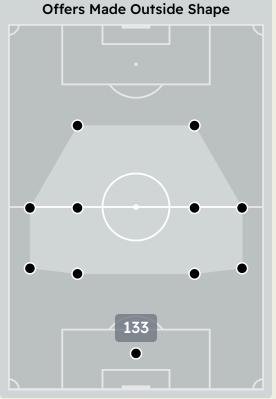












#	Player	Offers Made	Offers Received	% Made & Received
1	RUI PATRICIO	4	4	100%
3	KOUAME AUTONNE	9	2	22.2%
5	PARK Yongwoo	43	18	41.9%
9	Kodjo LABA	26	10	38.5%
10	KAKU	21	10	47.6%
14	Marcel RATNIK	9	1	11.1%
20	Matias PALACIOS	36	19	52.8%
21	Soufiane RAHIMI	53	11	20.8%
25	RAMY RABIA	9	6	66.7%
36	Facundo ZABALA	26	11	42.3%
70	Abdoul Karim TRAORE	19	6	31.6%
6	YAHIA NADER	9	5	55.6%
28	Nassim CHADLI	12	6	50%
56	Amadou NIANG	2	2	100%
80	Joshua UDOH	0	0	0%
97	Adis JASIC	6	2	33.3%



136

Offers Made in Middle Third

Offering to Receive



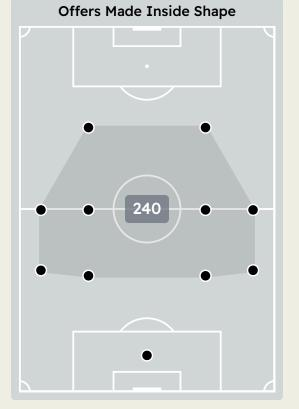














#	Player	Made	Received	Received
29	Michele DI GREGORIO	22	9	40.9%
2	ALBERTO COSTA	10	2	20%
6	Lloyd KELLY	27	9	33.3%
7	FRANCISCO CONCEICAO	60	19	31.7%
10	Kenan YILDIZ	67	20	29.9%
15	Pierre KALULU	32	14	43.8%
16	Weston McKENNIE	18	7	38.9%
19	Khephren THURAM	26	13	50%
20	Randal KOLO MUANI	20	8	40%
27	Andrea CAMBIASO	39	16	41%
37	Nicolo SAVONA	20	13	65%
4	Federico GATTI	0	0	0%
8	Teun KOOPMEINERS	34	16	47.1%
9	Dusan VLAHOVIC	11	4	36.4%
22	Timothy WEAH	28	18	64.3%
26	DOUGLAS LUIZ	27	16	59.3%

94
Offers Made in Defensive Third

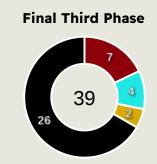
182

Offers Made in Middle Third

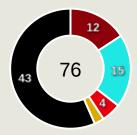
Movement to Receive



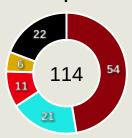
Movement Types by Phase



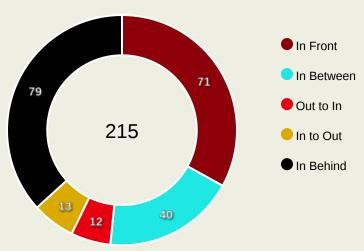
Progression Phase



Build Up Phase

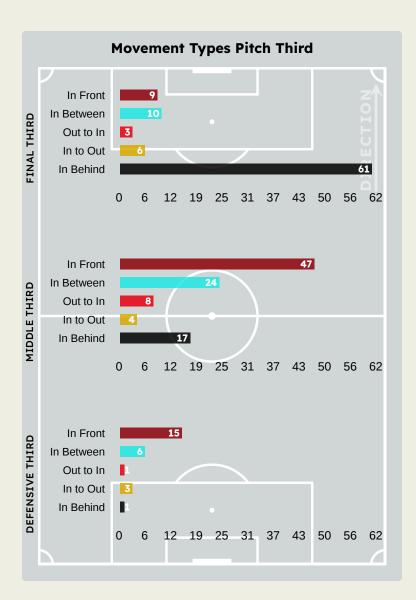


All Movement Types



Top Ranked Players

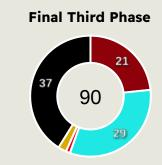
Туре	Player	Movements
In Front	□ PARK Yongwoo	23
In Between	□ PARK Yongwoo	11
Out to In	∠ Matias PALACIOS	6
In to Out	□ PARK Yongwoo	4
In Behind	∠. Soufiane RAHIMI	39



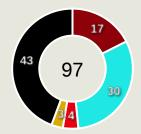
Movement to Receive

Juventus FC

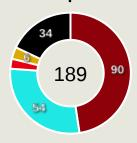
Movement Types by Phase

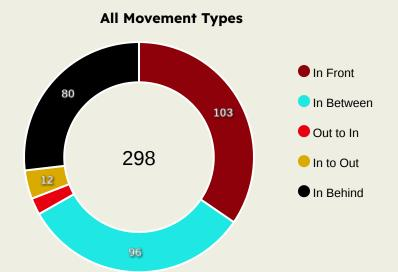


Progression Phase



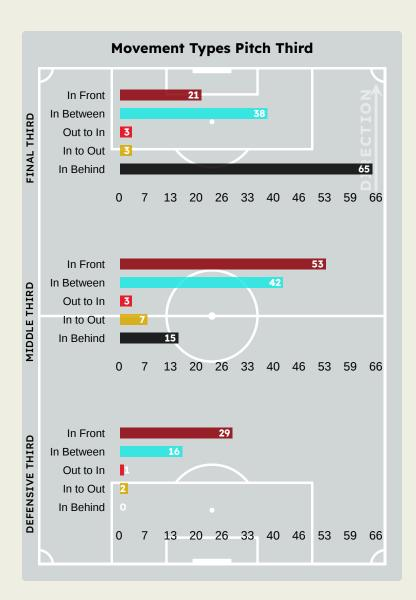
Build Up Phase





Top Ranked Players

Туре	Player	Movements
In Front	ے DOUGLAS LUIZ	17
In Between	. Kenan YILDIZ	28
Out to In	₁₀ Kenan YILDIZ	2
In to Out	√ Weston McKENNIE	4
In Behind	FRANCISCO CONCEICAO	17





OUT OF POSSESSION



Defensive Actions



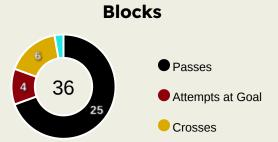


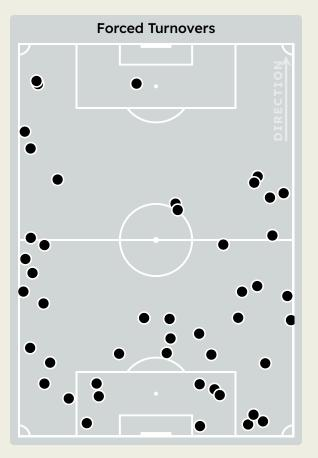


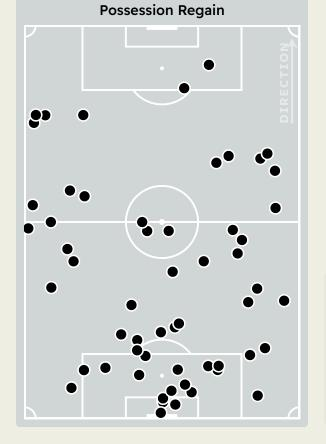


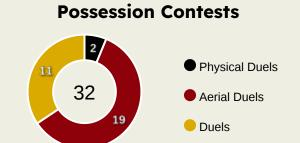












Most Possession Regains 11 Marcel RATNIK RIGHT CENTRE BACK

#	Player	Total Possession Regains
1	RUI PATRICIO	2
3	KOUAME AUTONNE	2
5	PARK Yongwoo	6
9	Kodjo LABA	
10	KAKU	1
14	Marcel RATNIK	11
20	Matias PALACIOS	1
21	Soufiane RAHIMI	4
25	RAMY RABIA	4
36	Facundo ZABALA	3
70	Abdoul Karim TRAORE	6
6	YAHIA NADER	
28	Nassim CHADLI	
56	Amadou NIANG	4
80	Joshua UDOH	
97	Adis JASIC	

Defensive Actions



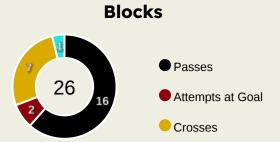


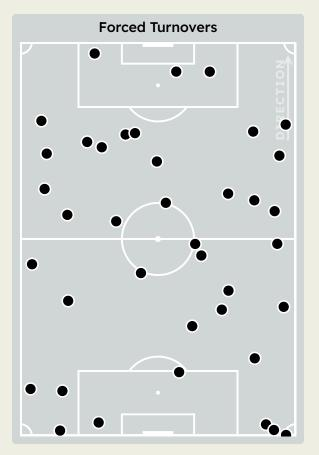


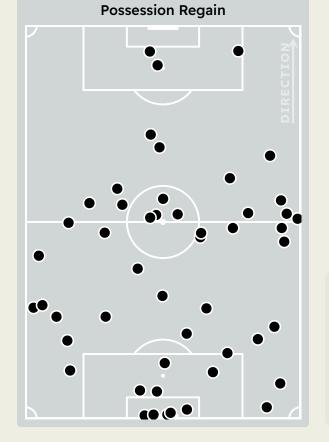


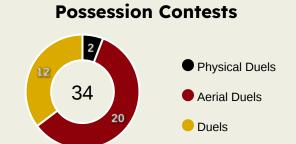












Most Possession Regains Pierre KALULU RIGHT BACK

Juventus FC

Player	Total Possession Regains
Michele DI GREGORIO	4
ALBERTO COSTA	6
Lloyd KELLY	3
FRANCISCO CONCEICAO	3
Kenan YILDIZ	1
Pierre KALULU	8
Weston McKENNIE	2
Khephren THURAM	2
Randal KOLO MUANI	
Andrea CAMBIASO	4
Nicolo SAVONA	7
Federico GATTI	1

2

1

2

10

16

19

20

27

37

8 Teun KOOPMEINERS

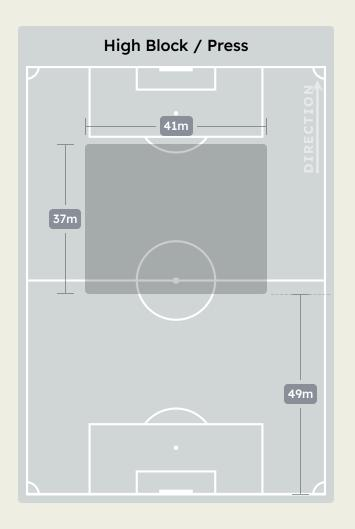
9 Dusan VLAHOVIC

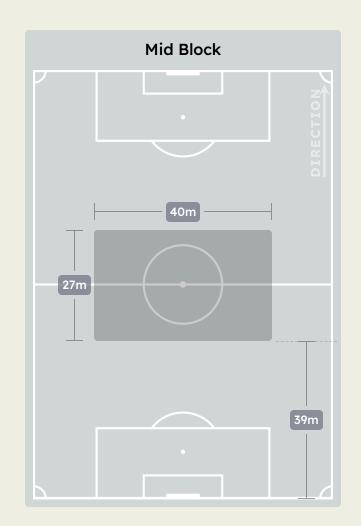
22 Timothy WEAH

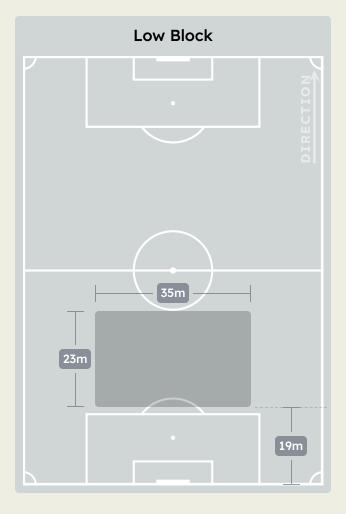
26 DOUGLAS LUIZ

Defensive Line Height & Team Length





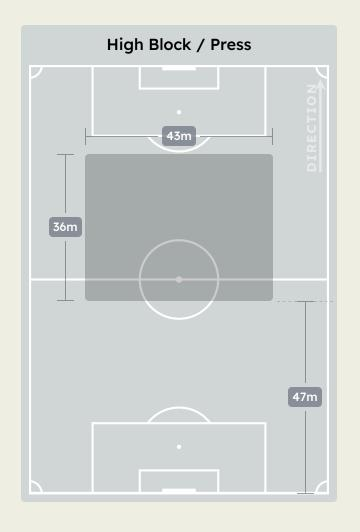


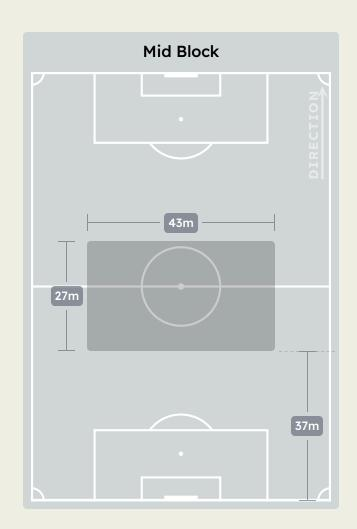


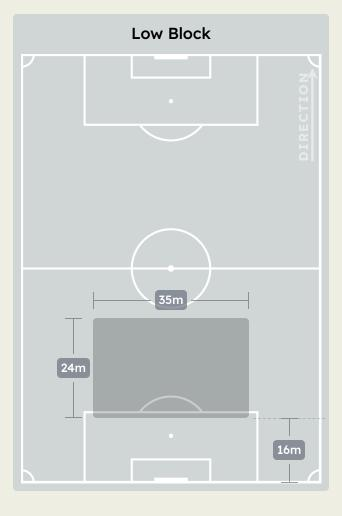
Defensive Line Height & Team Length











Defensive Pressure



Juventus FC







10
RAMY RABIA
CENTRE BACK

Most Direct Pressures

Pierre KALULU

RIGHT BACK





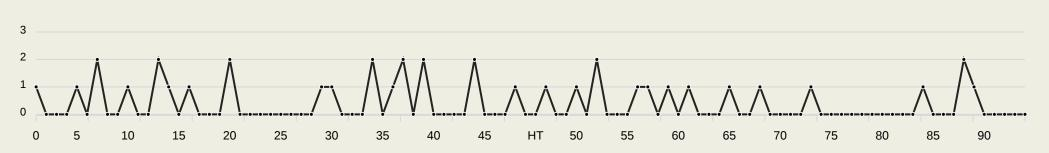
GOALKEEPING



Goalkeeping Involvement



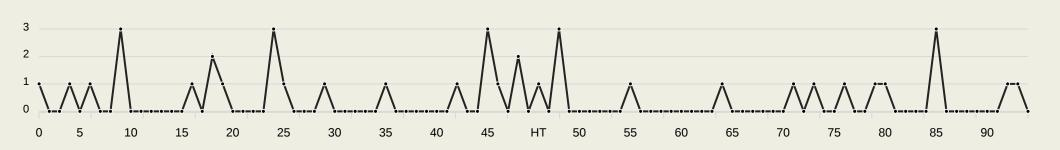
Al Ain FC GK Involvement Timeline





Juventus FC

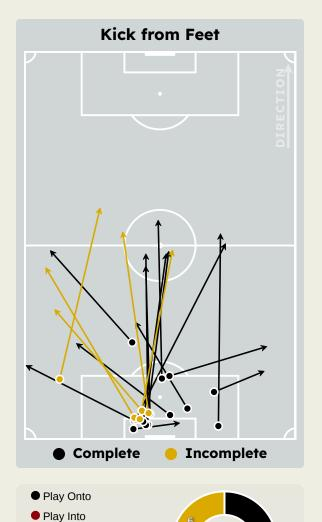
Juventus FC GK Involvement Timeline





Goalkeeping Distribution





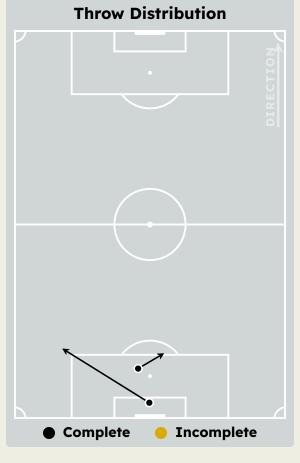
Play Around

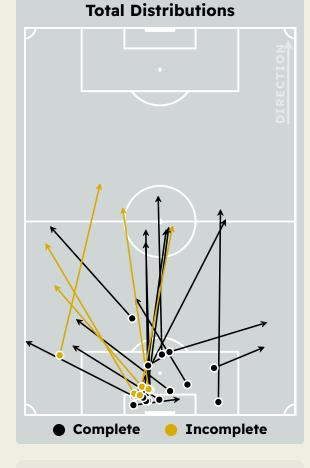
Play Through


Play Beyond

Other





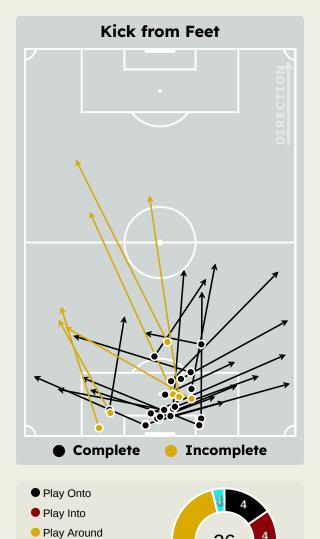






Goalkeeping Distribution

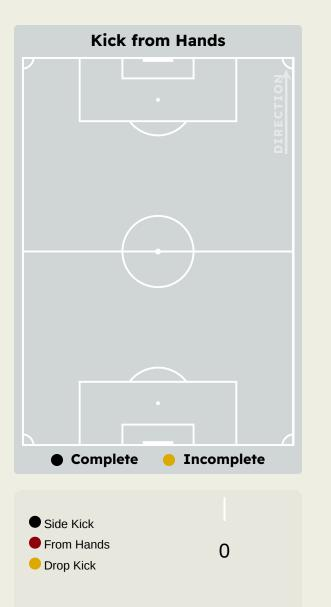


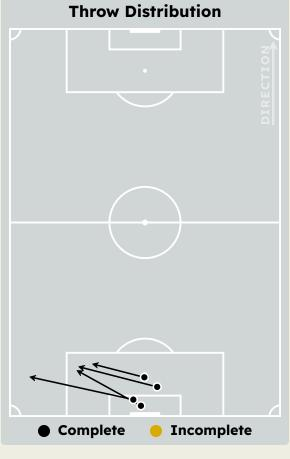


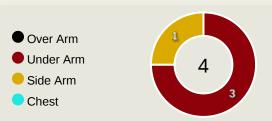
Play Through

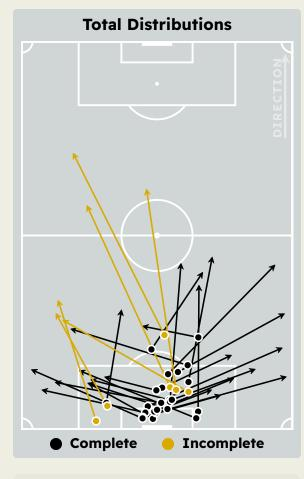
Play Beyond

Other







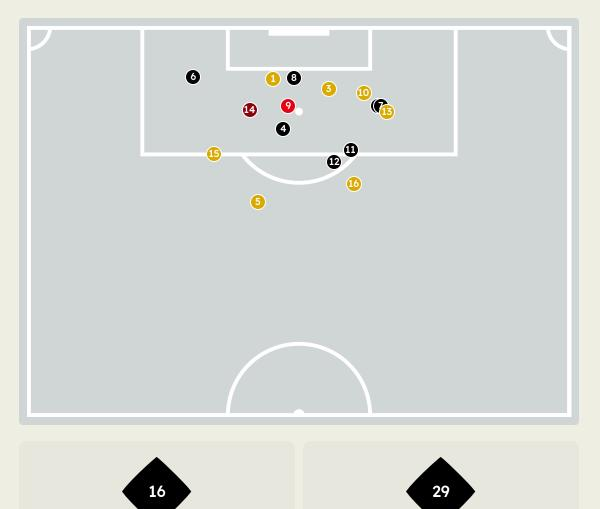




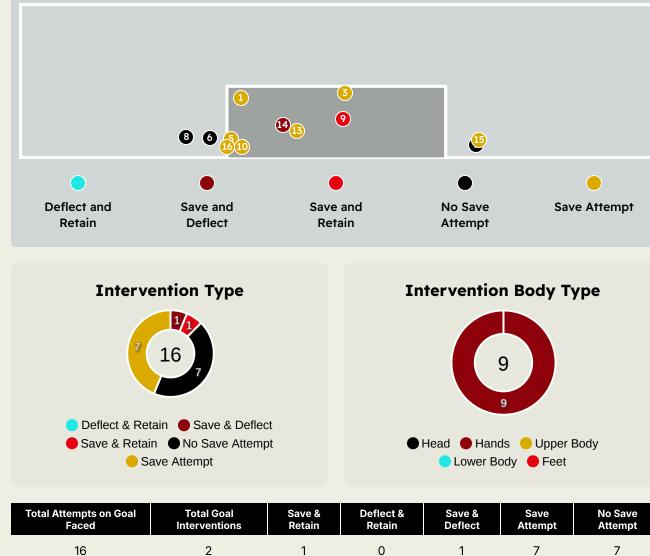
Goal Prevention

Total Attempts on Goal Faced



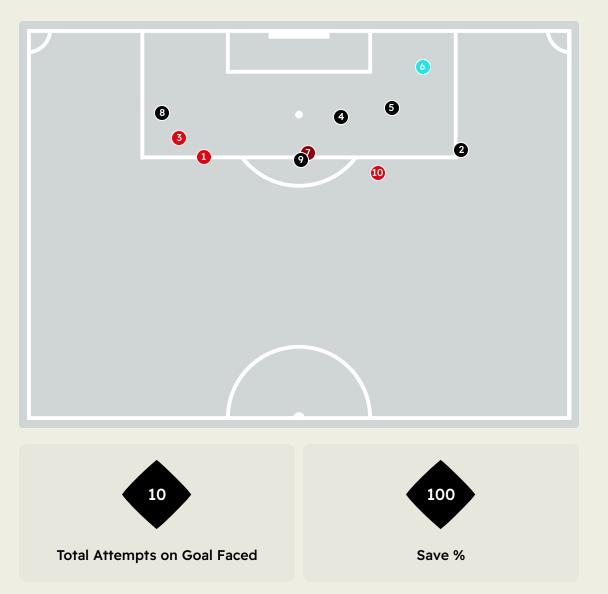


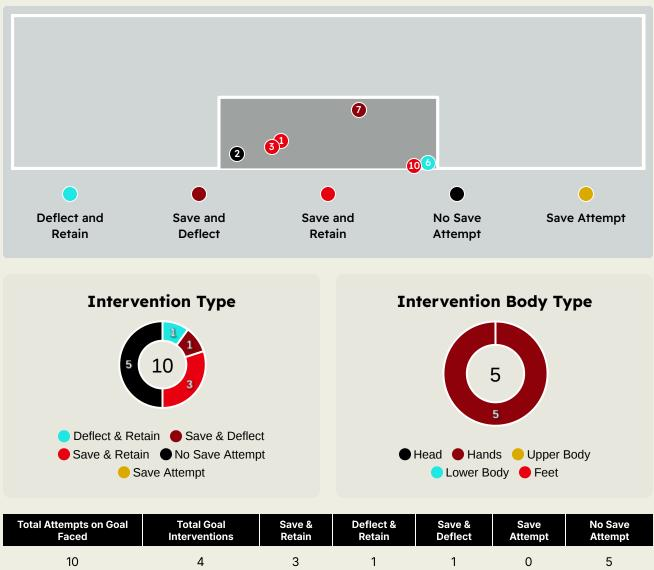
Save %



Goal Prevention

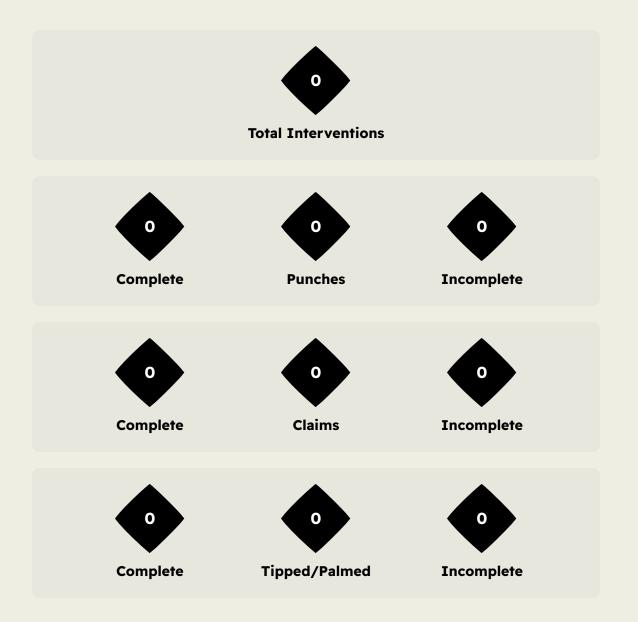


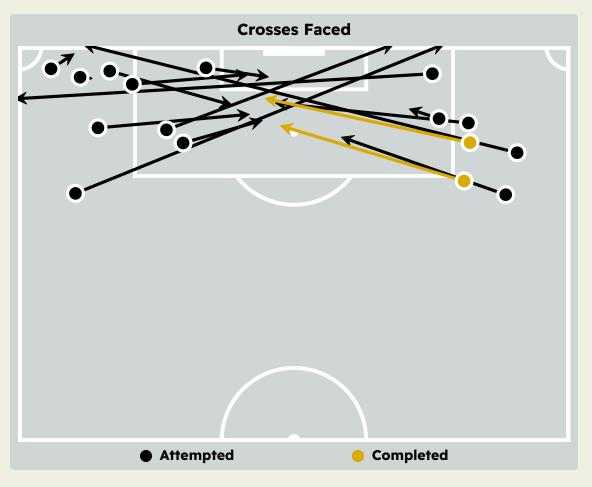




Aerial Control







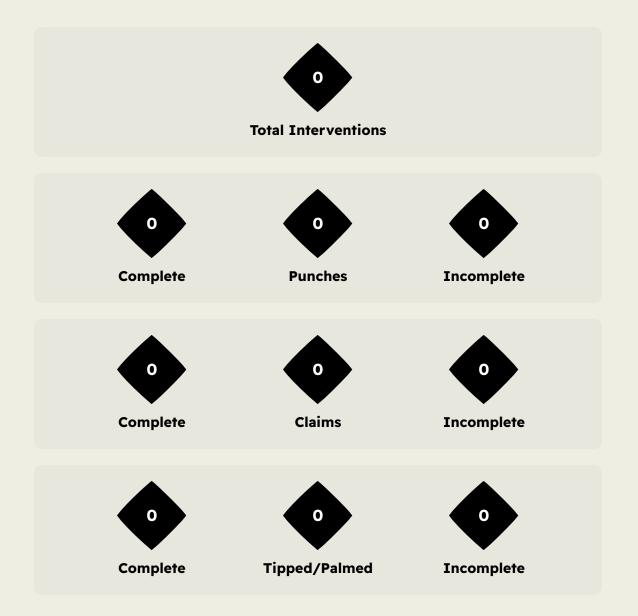
Delivery Types Faced

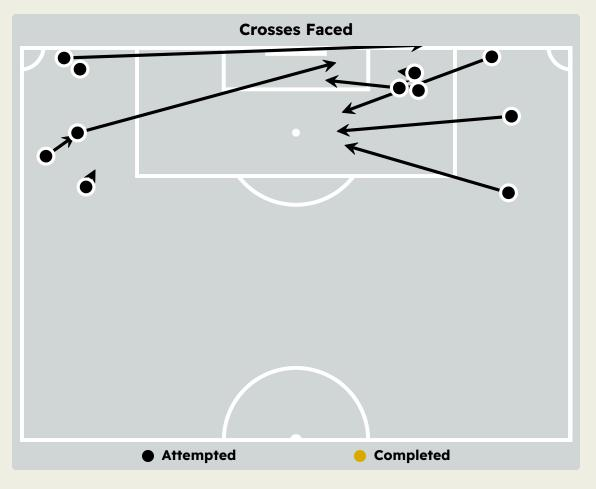
Total	In Swing	Out Swing	Driven	Lofted	Cutback	Push
19	6	5	4	1	2	1

Aerial Control

Juventus FC







Delivery Types Faced

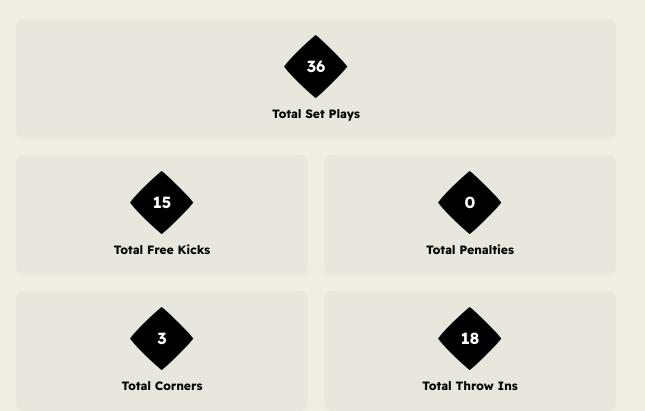
Total	In Swing	Out Swing	Driven	Lofted	Cutback	Push
12	4	5		2	1	



SET PLAYS



Set Plays



Free Kicks	
Туре	Total
Direct	14
Direct (on target)	1
Direct (off target)	
Indirect	1



Corne	ers		
Delivery Type	From Left Side	From Right Side	Total
Direct to Area			
Short	1	1	2
Edge of Penalty Area	1		1

Corners	
Delivery Style	Total
Inswing	
Outswing	
Driven	
Lofted	

Set Plays



Free Kicks	
Туре	Total
Direct	5
Direct (on target)	
Direct (off target)	
Indirect	5



Corners										
Delivery Type	From Left Side	From Right Side	Total							
Direct to Area	2	1	3							
Short	1	1	2							
Edge of Penalty Area										

Corne	ers
Delivery Style	Total
Inswing	3
Outswing	
Driven	
Lofted	



INDIVIDUAL DATA IN POSSESSION



In Possession - Distributions



#	Player	Passes Attempted	Passes Completed	Pass Completion %	Switches of Play	Crosses Attempted	Crosses Completed	Line Breaks Attempted	Line Breaks Completed	Line Break Completion %	Ball Progressions	Take Ons	Step Ins	Attempts at Goal	Goals
1	RUI PATRICIO	21	16	76%	U	V	V	13	8	62%	J	V	V	U	J
3	KOUAME AUTONNE	14	13	93%	1			7	6	86%					
5	PARK Yongwoo	37	32	86%	2	1	1	11	6	55%	5	5			
9	Kodjo LABA	23	21	91%		1		3	2	67%	4	3	1	3	
10	KAKU	30	24	80%	4	2		10	9	90%				1	
14	Marcel RATNIK	33	28	85%				14	10	71%					
20	Matias PALACIOS	41	37	90%		3		11	7	64%					
21	Soufiane RAHIMI	15	14	93%		4		1	1	100%	3	2	1	2	
25	RAMY RABIA	38	32	84%				12	8	67%					
36	Facundo ZABALA	43	37	86%	1	1		16	11	69%	8	6	2	2	
70	Abdoul Karim TRAORE	35	30	86%				10	6	60%				1	
6	YAHIA NADER	19	17	89%	1			5	4	80%					
28	Nassim CHADLI	6	4	67%				2	1	50%				1	
56	Amadou NIANG	13	11	85%	1			3	2	67%	1		1		
80	Joshua UDOH														
97	Adis JASIC	8	7	88%				4	3	75%					

In Possession - Offers & Receptions



		Offer movement types							
# Player	Total Offers	In Front	In Between	Out to In	In to Out	In Behind	No Movement	Offers Received	
1 RUI PATRICIO	4	V	V	V	v	U	4	4	
3 KOUAME AUTONNE	9	1					8	2	
5 PARK Yongwoo	43	23	11	1	4	2	2	18	
9 Kodjo LABA	26	1	7		1	17		10	
10 KAKU	21	5	4			5	7	10	
14 Marcel RATNIK	9	4	2				3	1	
20 Matias PALACIOS	36	12	5	6	4	2	7	19	
21 Soufiane RAHIMI	53	1	4		1	39	8	11	
25 RAMY RABIA	9	1					8	6	
36 Facundo ZABALA	26	9	2	3	2	3	7	11	
70 Abdoul Karim TRAORE	19	6		2		2	9	6	
6 YAHIA NADER	9	5	3			1		5	
28 Nassim CHADLI	12		2		1	5	4	6	
56 Amadou NIANG	2	1					1	2	
80 Joshua UDOH									
97 Adis JASIC	6	2				3	1	2	

In Possession - Distributions

Juventus FC

JUBNUS

#	Player	Passes Attempted	Passes Completed	Pass Completion %	Switches of Play	Crosses Attempted	Crosses Completed	Line Breaks Attempted	Line Breaks Completed	Line Break Completion %	Ball Progressions	Take Ons	Step Ins	Attempts at Goal	Goals
29	Michele DI GREGORIO	30	24	80%	J	J	V	13	8	62%	J	U	V	J	v
2	ALBERTO COSTA	51	44	86%	1	3	1	10	7	70%	5	2	3	1	
6	Lloyd KELLY	72	66	92%		4		19	18	95%				2	
7	FRANCISCO CONCEICAO	45	40	89%		4	1	12	12	100%	6	5	1	3	2
10	Kenan YILDIZ	28	24	86%		4	1	6	5	83%	2	2		3	1
15	Pierre KALULU	87	84	97%	1	1		17	16	94%	2		2		
16	Weston McKENNIE	50	46	92%				11	9	82%	1		1	1	
19	Khephren THURAM	34	30	88%	4	2		11	10	91%	2		2	1	
20	Randal KOLO MUANI	16	12	75%				2	1	50%	1	1		3	2
27	Andrea CAMBIASO	35	30	86%		1		4	4	100%					
37	Nicolo SAVONA	51	49	96%	2			9	8	89%					
4	Federico GATTI	18	17	94%				2	2	100%	2	1	1		
8	Teun KOOPMEINERS	30	26	87%				6	4	67%					
9	Dusan VLAHOVIC	3	3	100%											
22	Timothy WEAH	35	32	91%				12	10	83%					
26	DOUGLAS LUIZ	53	51	96%	1			15	15	100%	3		3	2	

In Possession - Offers & Receptions



			Offer movement types								
#	Player	Total Offers	In Front	In Between	Out to In	In to Out	In Behind	No Movement	Offers Received		
29	Michele DI GREGORIO	22	v	U	v	V	V	22	9		
2	ALBERTO COSTA	10					8	2	2		
6	Lloyd KELLY	27	2	1	1	1	6	16	9		
7	FRANCISCO CONCEICAO	60	10	21	1	1	17	10	19		
10	Kenan YILDIZ	67	11	28	2	2	8	16	20		
15	Pierre KALULU	32	11	1			5	15	14		
16	Weston McKENNIE	18	5	5		4	1	3	7		
19	Khephren THURAM	26	14	8			1	3	13		
20	Randal KOLO MUANI	20		6			12	2	8		
27	Andrea CAMBIASO	39	8	12	1		7	11	16		
37	Nicolo SAVONA	20						20	13		
4	Federico GATTI										
8	Teun KOOPMEINERS	34	16	5	1	1	1	10	16		
9	Dusan VLAHOVIC	11		1			10		4		
22	Timothy WEAH	28	9	2	1	1	4	11	18		
26	DOUGLAS LUIZ	27	17	6		2		2	16		



INDIVIDUAL DATA OUT OF POSSESSION



Out of Possession



#	Player	Tackles Made / Won	Blocks	Interceptions	Pressing Direct	Pressing Indirect	Duels Won - Aerial	Duels Won - Physical	Possession Contests won	Clearances	Loose Ball Receptions	Pushing On	Pushing On into Pressing	Possession Regains	Possession Interrupted
1	RUI PATRICIO	∪ , ∪	0	U	V	V	V	V	U	V	2	V	V	2	V
3	KOUAME AUTONNE	4 / 0	1	1	2	2	1		1	2	3	11	1	2	1
5	PARK Yongwoo	2 / 1	2	4	8	17	1		1		9	18	5	6	2
9	Kodjo LABA	1/0			2	17	4	2	6	2	1	15	9		2
10	KAKU	2 / 0	5	1	1	38					2	29	18	1	3
14	Marcel RATNIK	4 / 3	6	2	3	9	2		2	3	4	19	9	11	5
20	Matias PALACIOS	2 / 0	3		1	19			1		1	28	8	1	3
21	Soufiane RAHIMI	2 / 2	2		4	36			1		2	34	20	4	
25	RAMY RABIA	5 / 2	8		10	4	1		2	4	3	18	6	4	6
36	Facundo ZABALA	6 / 2	4		9	19			3		4	22	12	3	5
70	Abdoul Karim TRAORE	3 / 2	6		3	37	3		5	1	3	35	18	6	3
6	YAHIA NADER					6					4	11	2		
28	Nassim CHADLI				2	3					1	5	3		
56	Amadou NIANG	3 / 2		1	1					1		1		4	1
80	Joshua UDOH											1			
97	Adis JASIC		1		2	5					1	7	5		1

Out of Possession

Juventus FC

#	Player	Tackles Made / Won	Blocks	Interceptions	Pressing Direct	Pressing Indirect	Duels Won - Aerial	Duels Won - Physical	Possession Contests won	Clearances	Loose Ball Receptions	Pushing On	Pushing On into Pressing	Possession Regains	Possession Interrupted
29	Michele DI GREGORIO	∪ , ∪	V	U	V	J	v	U	0	V	V	V	U	4	J
2	ALBERTO COSTA	8 / 2	3	3	8	9	1		3	1	3	18	12	6	2
6	Lloyd KELLY		2	1	1	11	2		2	1	7	7	4	3	1
7	FRANCISCO CONCEICAO	2/0		1	2	28					3	25	16	3	
10	Kenan YILDIZ	1/1			1	17					3	9	6	1	
15	Pierre KALULU	4 / 2	5	2	9	5			1	1	6	13	4	8	3
16	Weston McKENNIE	2 / 1	3		2	15			1		7	3	1	2	1
19	Khephren THURAM	1/1	1			3				1	4	4	2	2	1
20	Randal KOLO MUANI				2	17	1		1	1		15	8		1
27	Andrea CAMBIASO	1/1	2		1	5				1	3	16	6	4	
37	Nicolo SAVONA	4 / 1	6	2	5	5				1	4	5	3	7	3
4	Federico GATTI	1/0			1	1	1		1		1	4	1	1	
8	Teun KOOPMEINERS	1/0	1		1	9	2		2		2	4	3	2	1
9	Dusan VLAHOVIC					6					3	1			
22	Timothy WEAH	1/0	2	1	1	10				1	5	15	7	1	2
26	DOUGLAS LUIZ	3 / 1	1		1	11				1	3	13	7	2	1



INDIVIDUAL DATA PHYSICAL



Physical Data



#	Player	Total Distance (m)	Zone 1: 0-7 km/h (m)	Zone 2: 7-15 km/h (m)	Zone 3: 15-20 km/h (m)	Zone 4: 20-25 km/h (m)	Zone 5: 25+ km/h (m)	High Speed Runs (Zone 3)	Sprints (Zone 4 & 5)	Top Speed (km/h)
1	RUI PATRICIO	5296.1	4391.8	813.0	91.3					19.9
3	KOUAME AUTONNE	7047.5	2957.0	2779.2	753.1	397.0	161.2	73.0	30.0	33.0
5	PARK Yongwoo	9915.1	2971.6	4384.4	1902.2	551.0	106.0	160.0	47.0	29.7
9	Kodjo LABA	9418.9	4047.2	3627.4	1026.9	496.8	220.6	102.0	40.0	30.4
10	KAKU	8999.0	2977.4	3584.8	1724.3	550.4	162.1	150.0	39.0	29.6
14	Marcel RATNIK	9974.7	3955.4	4735.6	799.8	425.1	58.8	88.0	26.0	28.8
20	Matias PALACIOS	8907.2	2394.3	3756.6	2006.5	592.0	157.9	172.0	47.0	33.1
21	Soufiane RAHIMI	10575.9	4492.9	3848.8	1271.9	612.9	349.4	127.0	51.0	34.3
25	RAMY RABIA	9949.0	3543.0	4879.9	975.3	412.2	138.5	89.0	29.0	30.8
36	Facundo ZABALA	10879.8	4827.3	3975.6	1236.9	643.2	196.9	113.0	47.0	30.9
70	Abdoul Karim TRAORE	11195.4	4018.7	5036.4	1443.4	510.8	186.1	127.0	42.0	30.5
6	YAHIA NADER	3323.5	827.8	1729.1	580.3	161.3	25.0	52.0	13.0	27.4
28	Nassim CHADLI	2473.9	684.6	960.2	499.5	207.0	122.6	39.0	14.0	31.0
56	Amadou NIANG	2687.8	894.7	1372.1	252.1	118.5	50.5	22.0	12.0	31.8
80	Joshua UDOH	220.9	87.9	78.4	52.4	2.2				20.4
97	Adis JASIC	2257.1	566.0	1000.0	450.1	196.0	44.8	37.0	16.0	27.9

Physical Data

Juventus FC

JUURINUS
2))

# Player	Total Distance (m)	Zone 1: 0-7 km/h (m)	Zone 2: 7-15 km/h (m)	Zone 3: 15-20 km/h (m)	Zone 4: 20-25 km/h (m)	Zone 5: 25+ km/h (m)	High Speed Runs (Zone 3)	Sprints (Zone 4 & 5)	Top Speed (km/h)
29 Michele DI GREGORIO	5981.5	4501.5	1354.4	99.3	26.3		13.0	2.0	22.6
2 ALBERTO COSTA	11475.5	3907.9	4468.5	1818.7	877.9	402.6	152.0	66.0	32.1
6 Lloyd KELLY	11114.8	4304.2	4149.6	1720.1	627.3	313.6	159.0	51.0	31.1
7 FRANCISCO CONCEICAO	11702.8	3938.1	5090.1	1848.2	624.6	201.7	162.0	51.0	31.2
10 Kenan YILDIZ	7817.2	2883.0	3361.2	993.2	479.6	100.2	87.0	39.0	31.3
15 Pierre KALULU	10525.2	4224.7	3988.3	1410.7	661.8	239.6	136.0	54.0	33.9
16 Weston McKENNIE	11825.2	4231.1	4570.8	2267.8	659.0	96.6	191.0	48.0	28.7
19 Khephren THURAM	6043.6	1977.9	2585.9	1100.7	304.8	74.3	91.0	21.0	29.3
20 Randal KOLO MUANI	8112.0	3039.8	3262.2	945.7	501.5	362.9	79.0	47.0	34.1
27 Andrea CAMBIASO	5986.9	2058.3	2595.5	826.7	385.1	121.3	75.0	31.0	32.4
37 Nicolo SAVONA	8038.1	3170.2	3424.0	900.7	338.6	204.7	86.0	30.0	31.9
4 Federico GATTI	2578.9	920.7	1190.3	300.7	114.3	52.9	27.0	10.0	29.5
8 Teun KOOPMEINERS	4197.5	962.2	2146.6	775.9	240.9	71.8	67.0	18.0	29.0
9 Dusan VLAHOVIC	2478.3	991.0	1016.6	309.0	117.4	44.3	24.0	10.0	30.3
22 Timothy WEAH	5580.3	1881.2	2221.9	1017.8	370.7	88.8	86.0	29.0	28.8
26 DOUGLAS LUIZ	5798.9	1486.0	3087.1	971.8	204.5	49.5	77.0	17.0	28.4

