






Group H - Match 31 30 July 2023 19:30 Kick Off Sydney Football Stadium



## Match Summary - Teams

## Germany

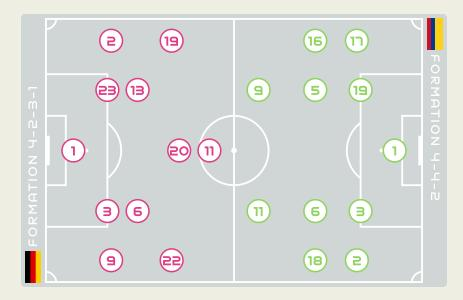
#### STARTING

- 1 GK FROHMS Merle
- 2 MF HAGEL Chantal
- 3 DF HENDRICH Kathrin
- 🚫 6 MF OBERDORF Lena 📙 **56'**
- 9 MF HUTH Svenja
- (2) 11 FW POPP Alexandra (C) 989'
- (2) 13 MF DAEBRITZ Sara
- (2) 19 MF BUEHL Klara 🕨 76'
- 20 MF MAGULL Lina + 67'
- 22 MF BRAND Jule
- 23 DF DOORSOUN Sara 446'

#### SUBSTITUTES

- 🖄 12 GK BERGER Ann-Katrin
- 21 GK JOHANNES Stina
- Y DF KLEINHERNE Sophia
- S DF HEGERING Marina
- (A) I FW SCHUELLER Lea 1 67'
- 8 MF LOHMANN Sydney
- 10 FW FREIGANG Laura
- 14 MF LATTWEIN Lena
- 16 FW ANYOMI Nicole 1 16
- (2) 17 DF RAUCH Felicitas
- (2) 18 MF LEUPOLZ Melanie





#### Distribution in the Final Third





#### STARTING

- PEREZ Catalina GK 1 (2)

   90+1' VANEGAS Manuela DF 2
  - ARIAS Daniela DF 3
- 61' BEDOYA DURANGO Lorena MF 5
- → 67' (C) MONTOYA Daniela MF 6
  - RAMIREZ Mayra FW 9
  - USME Catalina FW 11
  - 54' ANDRADE Lady MF 16 🛞
    - ARIAS Carolina DF 17 (2
- - **↓ 90+14'** CARABALI Jorelyn
     DF
     19

#### SUBSTITUTES

- SEPULVEDA Sandra GK 12
  - GIRALDO Natalia GK 13 (
- 19' 1 67' OSPINA GARCIA Diana MF 4
  - REYES Maria Camila MF 7 🛞
  - ↑ 90+6' RESTREPO Marcela MF 8
    - ↑ 54' SANTOS Leicy MF 10 🛞
      - BARON Angela DF 14
        - GUZMAN Ana DF 15
    - ↑ 90+14' RAMOS Monica DF 20 🛞
      - CHACON Ivonne FW 21
      - CARACAS Daniela DF 22 (
        - BAHR Elexa FW 23

## Match Summary - Key Statistics









F	0	5	5	e	5	5	0	ſ	1

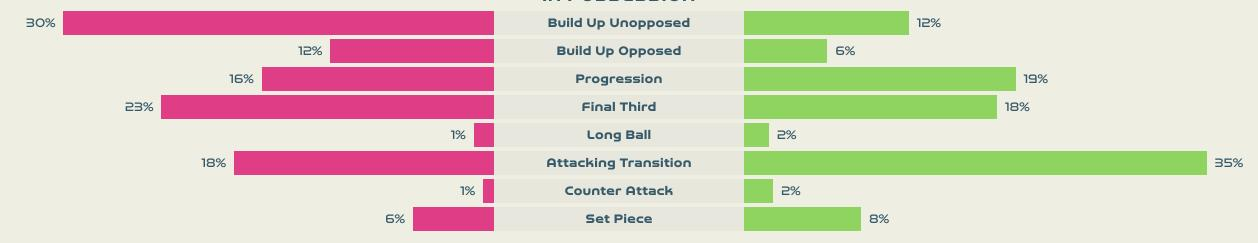
Total	55.8%	14.9%	29.4%	Total
1	Goals	2		
16 (2)	Attempts at Goal (Or	n Target)		10 (5)
553 (466)	Total Passes (Con	plete)		263 (168)
84 %	Pass Completic	n %		64 %
105	Completed Line B	reaks		60
Ч	Defensive Line B	5		
140	Receptions in the Fi	nal Third		54
23	Crosses			11
33	Ball Progression	วกร		10
162 (62)	Defensive Pressures Applied	(Direct Pressures)		316 (54)
רר	Forced Turnov	ers		101
109	Second Balls	101		
107.4 km	Total Distance Co	102.4 km		
4.2 km	Zone 4 – Low Speed Sprin	4.1 km		



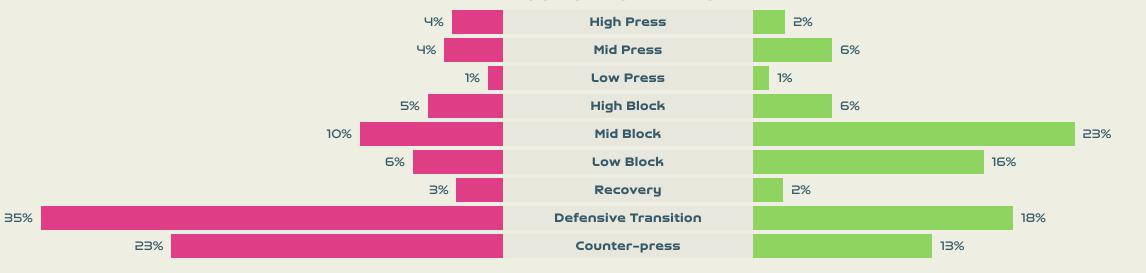
## **Phases of Play**







#### **OUT OF POSSESSION**





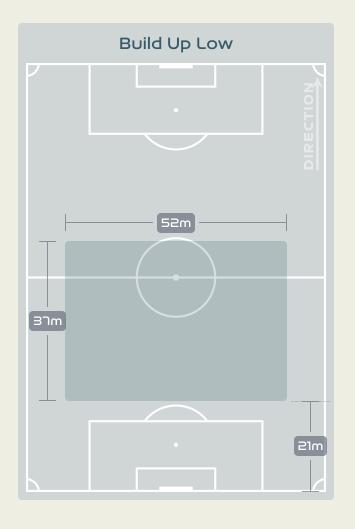
## IN POSSESSION

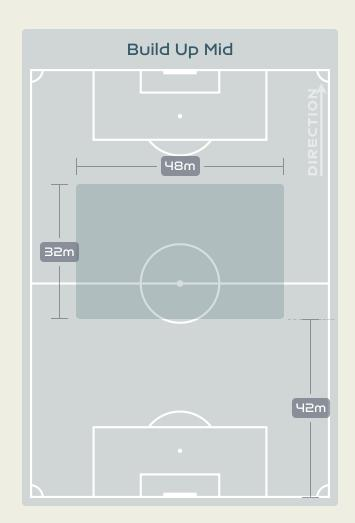


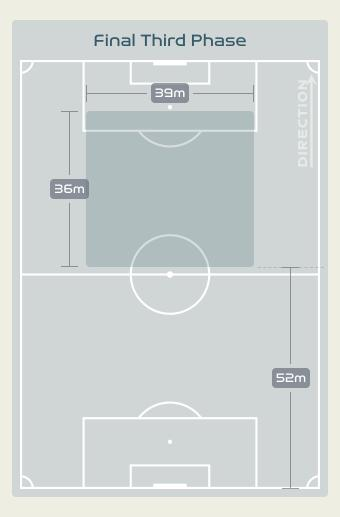
. . . . . . . . . . . . . . . . . . .

## In Possession Line Height & Team Length



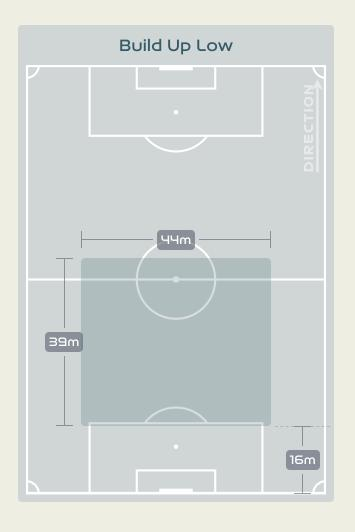


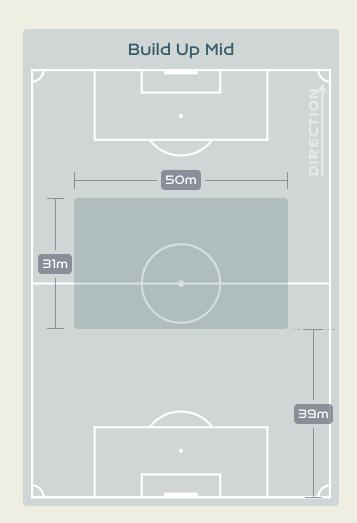


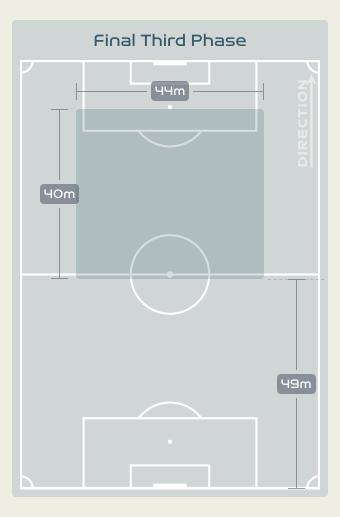


## In Possession Line Height & Team Length

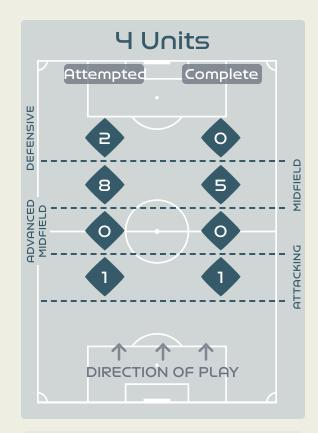












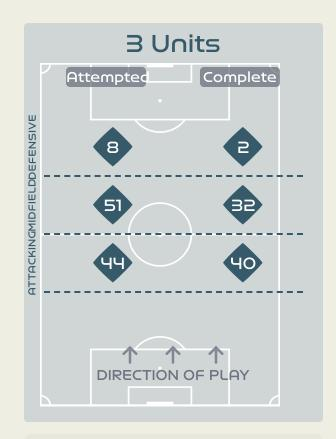
Attempted Line Breaks 11
Inside Shape 10
Outside Shape 1

# Attempted Line Breaks 155

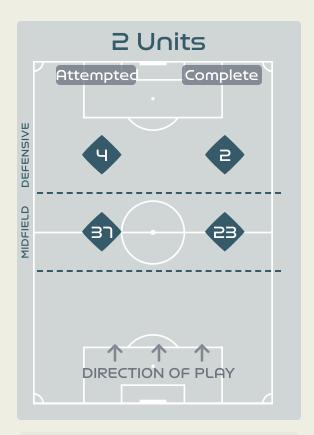






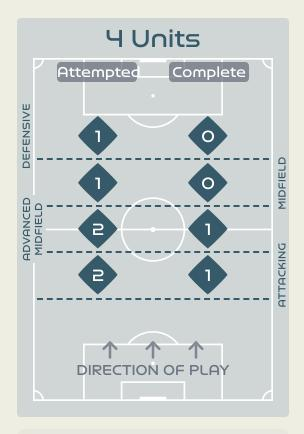






Attempted Line Breaks 41
Inside Shape 30
Outside Shape 11






Attempted Line Breaks 6
Inside Shape 4
Outside Shape 2

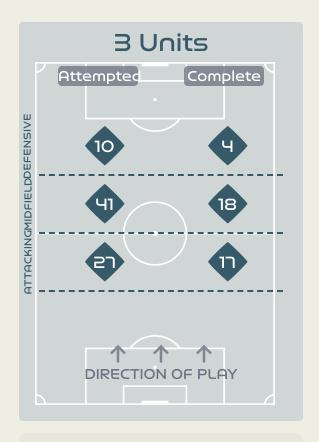
Attempted Line Breaks

118

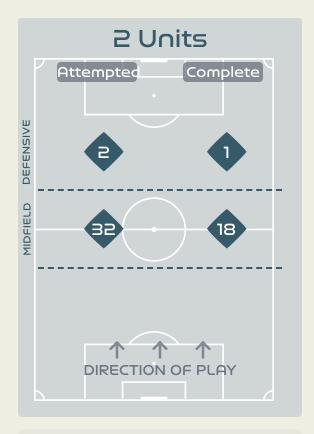








Attempted Line Breaks 78
Inside Shape 55
Outside Shape 23



Attempted Line Breaks 34
Inside Shape 28
Outside Shape 6



					4 Units 3 U		3 Units	s 2 Units			Direction			Distribution Type					
#	Player	Line Breaks Attempted	Line Breaks Completed	Line Break Completion %	Attacking Line	Attacking Midfield Line	Midfield Line	Defensive Line	Attacking Line	Midfield Line	Defensive Line	Midfield Line	Defensive Line	Through	Around	Over	Pass	Cross	Ball Progression
1	FROHMS Merle	13	11	84%	0	0	1	0	4	8	0	0	0	1	0	12	13	0	0
2	HAGEL Chantal	25	17	68%			2	1	7	6	1	8		2	10	13	21	4	
3	HENDRICH Kathrin	26	21	80%	1			1	13	6	1	3	1	8	5	13	24	1	1
6	OBERDORF Lena	24	17	70%					5	7	2	9	1	16	3	5	23		1
9	HUTH Svenja	9	4	44%					4	2		2	1	4	1	4	8	1	
11	POPP Alexandra	10	5	50%			1			5	2	2		2	3	5	10		
13	DAEBRITZ Sara	11	10	90%			1		2	4		4		6	5		10		1
19	BUEHL Klara	3					1			1			1	1		2		2	1
20	MAGULL Lina	5	3	60%					2		1	2		1	2	2	5		
22	BRAND Jule	12	8	66%			1			5	1	5		8	3	1	10		2
23	DOORSOUN Sara	6	4	66%					4	2				3	2	1	6		
7	SCHUELLER Lea	2					1			1				1		1	2		
15	NUESKEN Sjoeke	6	3	50%					3	1		2		2	1	3	6		
16	ANYOMI Nicole	3	2	66%						3					3		2		1



					4 Units			3 Units		2 Units		Direction			Distribution Type				
#	Player	Line Breaks Attempted	Line Breaks Completed	Line Break Completion %	Attacking Line	Attacking Midfield Line	Midfield Line	Defensive Line	Attacking Line	Midfield Line	Defensive Line	Midfield Line	Defensive Line	Through	Around	Over	Pass	Cross	Ball Progression
1	PEREZ Catalina	15	3	20%		1	1		5	6		2				15	15		
2	VANEGAS Manuela	18	11	61%		1			9	4	1	3		4	2	12	17		1
3	ARIAS Daniela	4	1	25%					2	1		1		2		2	4		
5	BEDOYA DURANGO Lorena	10	5	50%	1			1		4		4		2	2	6	10		
6	MONTOYA Daniela	4	1	25%						3		1		1	1	2	4		
9	RAMIREZ Mayra	2	1	50%							1		1	2			1	1	
11	USME Catalina	11	4	36%					2	2	1	6		4	1	6	11		
16	ANDRADE Lady	1	1	100%									1		1		1		
17	ARIAS Carolina	26	16	61%	1				4	9	3	9		10	10	6	26		
18	CAICEDO Linda	5	5	100%					1	2		2		2	2	1	5		
19	CARABALI Jorelyn	10	4	40%					2	4	2	2		2		8	10		
4	OSPINA GARCIA Diana	2	1	50%						2					1	1	2		
8	RESTREPO Marcela																		
10	SANTOS Leicy	10	7	70%					2	4	2	2		5	5		9		1

## Passing Networks





#	Passes From 🔱 to →	FROHMS Merle	HAGEL Chantal	HENDRICH Kathrin	OBERDORF Lena	HUTH Svenja	POPP Alexandra	DAEBRITZ Sara	BUEHL Klara	MAGULL Lina	BRAND Jule	DOORSOUN Sara	SCHUELLER Lea	NUESKEN Sjoeke	ANYOMI Nicole
1	FROHMS Merle		1	13			4		1		1			3	1
2	HAGEL Chantal	8		1	5		4	2	6	3	2	6		3	2
3	HENDRICH Kathrin	1	1		18	10	7	10	2	2	10	10		6	
6	OBERDORF Lena	2	6	12		5	3	4	3	5	7	3	2	1	
9	HUTH Svenja	1		15	2		0	1	2	1	5		1	3	
11	POPP Alexandra	1	2		2	2		9	4	4	4				
13	DAEBRITZ Sara		9	7	3	3	5		9	5	1	1	1		
19	BUEHL Klara		6	2	1	2	4	5		4		1			
20	MAGULL Lina		6	2	5	2	1	3	3		2				
22	BRAND Jule		1	3	5	4	4	1	3	4		1			
23	DOORSOUN Sara	3	9	9				5	1	1	0		0		
7	SCHUELLER Lea				1	2			1			0		1	1
15	NUESKEN Sjoeke	2	4	6	3		1	3					1		1
16	ANYOMI Nicole						2				1		1	1	

Top 5 Player to Player Passers										
100 5 1	Player to Player Pa	assers								
Player	Passed To	% of Total Team Passes								
HENDRICH Kathrin	OBERDORF Lena	4.1%								
HUTH Svenja	HENDRICH Kathrin	3.5%								
FROHMS Merle	HENDRICH Kathrin	3%								
OBERDORF Lena	HENDRICH Kathrin	2.8%								
HENDRICH Kathrin	HUTH Svenja	2.3%								

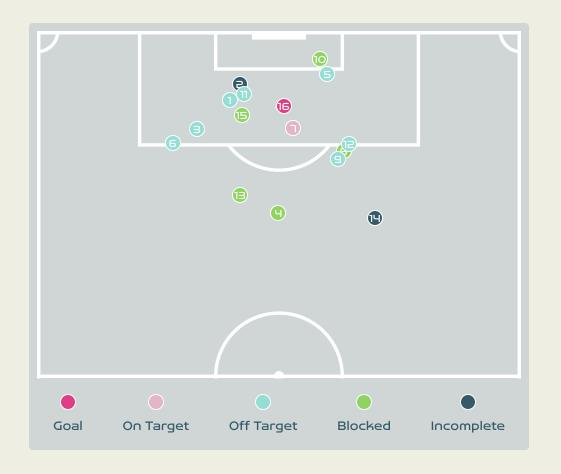
## **Passing Networks**



#	Passes From ↓ to →	PEREZ Catalina	VANEGAS Manuela	ARIAS Daniela	BEDOYA DURANGO Lorena	MONTOYA Daniela	RAMIREZ Mayra	USME Catalina	ANDRADE Lady	ARIAS Carolina	CAICEDO Linda	CARABALI Jorelyn	OSPINA GARCIA Diana	RESTREPO Marcela	SANTOS Leicy	RAMOS Monica
1	PEREZ Catalina		3				1								1	
2	VANEGAS Manuela	0			1		1	7	1	1	3				1	
3	ARIAS Daniela		2		0			1							1	
5	BEDOYA DURANGO Lorena		2			0	1	5	3		2	1				
6	MONTOYA Daniela		1				2	1			1					
9	RAMIREZ Mayra					0		4		2	3					
11	USME Catalina		1		3	2	2		1	6	6				4	
16	ANDRADE Lady			1	1	1	2	1		3						
17	ARIAS Carolina	1		1	2	1	5	2	5		0	4	2		3	
18	CAICEDO Linda		3		2	2	5	5		1		0			1	
19	CARABALI Jorelyn	1						1		1	1				1	
4	OSPINA GARCIA Diana									2		0		0	1	
8	RESTREPO Marcela														1	
10	SANTOS Leicy				1		4	4		4			2	0		0
20	RAMOS Monica													0	0	

Top 5 Player to Player Passers									
Player	Passed To	% of Total Team Passes							
VANEGAS Manuela	USME Catalina	4.5%							
USME Catalina	ARIAS Carolina	3.9%							
USME Catalina	CAICEDO Linda	3.9%							
BEDOYA DURANGO Lorena	USME Catalina	3.2%							
ARIAS Carolina	ANDRADE Lady	3.2%							





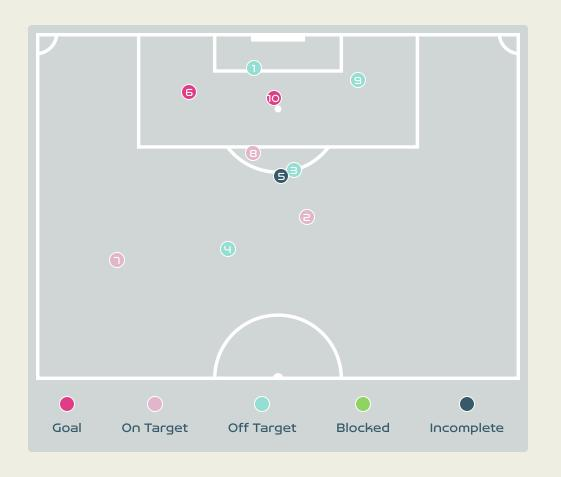


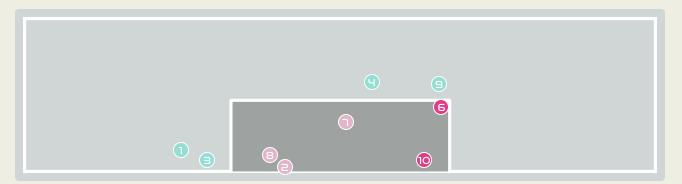
Key	Outcome	Shots
	Goals	1
	On Target	1
	Off Target	7
	Blocked	5
•	Incomplete	2



Time	Player	Outcome	Body Part	Delivery Type
12	11 POPP Alexandra	Off Target	Head	Freekick
21	20 MAGULL Lina	Incomplete - Player On Ball Error	Left Foot	Loose Ball
21	6 OBERDORF Lena	Deflected Off Target - Defensive Event	Right Foot	Loose Ball
31	20 MAGULL Lina	Incomplete - Blocked	Right Foot	Pass
41	11 POPP Alexandra	Off Target	Right Foot	Loose Ball
47	19 BUEHL Klara	Deflected Off Target - Defensive Event	Left Foot	Pass
48	11 POPP Alexandra	On Target - Saved	Head	Cross
58	13 DAEBRITZ Sara	Incomplete - Blocked	Left Foot	Pass
60	11 POPP Alexandra	Off Target	Left Foot	Loose Ball
63	15 NUESKEN Sjoeke	Incomplete - Blocked	Right Foot	Corner
63	6 OBERDORF Lena	Off Target	Right Foot	Loose Ball
70	11 POPP Alexandra	Off Target	Left Foot	Freekick
73	19 BUEHL Klara	Incomplete - Blocked	Right Foot	Freekick
80	2 HAGEL Chantal	Incomplete - Defensive Event	Left Foot	Loose Ball
80	6 OBERDORF Lena	Incomplete - Blocked	Right Foot	Loose Ball
88	11 POPP Alexandra	On Target - Goal	Left Foot	Penalty





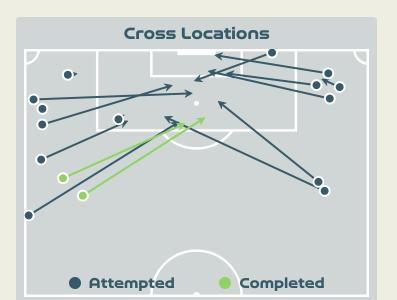


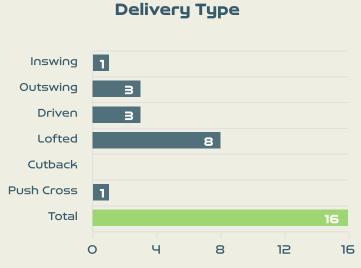
Key	Outcome	Shots
•	Goals	2
	On Target	3
	Off Target	4
	Blocked	0
•	Incomplete	1



Time	Player	Outcome	Body Part	Delivery Type
7	9 RAMIREZ Mayra	Off Target	Head	Corner
27	5 BEDOYA DURANGO Lorena	On Target - Saved	Right Foot	Loose Ball
39	9 RAMIREZ Mayra	Off Target - Saved	Right Foot	Pass
43	5 BEDOYA DURANGO Lorena	Off Target	Right Foot	Loose Ball
51	2 VANEGAS Manuela	Incomplete	Left Foot	Loose Ball
51	18 CAICEDO Linda	On Target - Goal	Right Foot	Loose Ball
77	11 USME Catalina	On Target	Left Foot	Freekick
86	10 SANTOS Leicy	On Target - Saved	Left Foot	Other
95	9 RAMIREZ Mayra	Deflected Off Target - Defensive Event	Right Foot	Pass
96	2 VANEGAS Manuela	On Target - Goal	Head	Corner

## Crosses (Open Play)











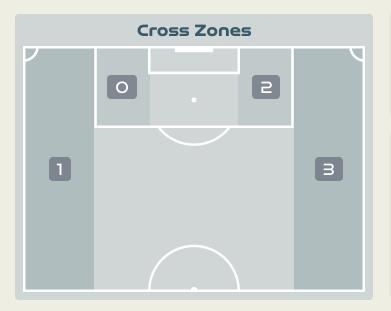


#	Player	Inswing	Outswing	Driven	Lofted	Cutback	Push Cross	Total Attempted
1	FROHMS Merle	0	0	0	0	0	0	0
2	HAGEL Chantal		1	2	2			5
3	HENDRICH Kathrin		1					1
6	OBERDORF Lena							
9	HUTH Svenja		1					1
11	POPP Alexandra							
13	DAEBRITZ Sara							
19	BUEHL Klara	1		1	3		1	6
20	MAGULL Lina							
22	BRAND Jule				2			2
23	DOORSOUN Sara							
7	SCHUELLER Lea				1			1
15	NUESKEN Sjoeke							
16	ANYOMI Nicole							

## Crosses (Open Play)











#	Player	Inswing	Outswing	Driven	Lofted	Cutback	Push Cross	Total Attempted
1	PEREZ Catalina							
2	VANEGAS Manuela							
3	ARIAS Daniela							
5	BEDOYA DURANGO Lorena							
6	MONTOYA Daniela							
9	RAMIREZ Mayra		1	3				4
11	USME Catalina		1					1
16	ANDRADE Lady							
17	ARIAS Carolina							
18	CAICEDO Linda							
19	CARABALI Jorelyn				1			1
4	OSPINA GARCIA Diana							
8	RESTREPO Marcela							
10	SANTOS Leicy							

## Offering to Receive

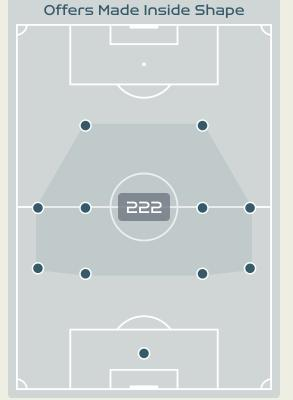


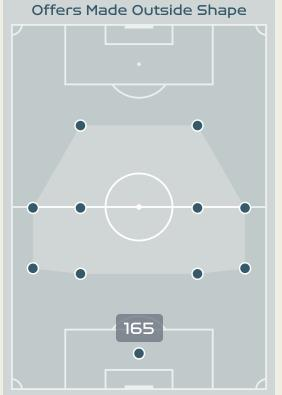




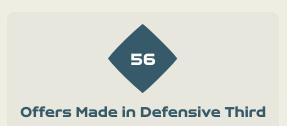








#	Player	Offers Made	Offers Received	% Made & Received
1	FROHMS Merle	8	5	62.5%
2	HAGEL Chantal	31	15	48.4%
3	HENDRICH Kathrin	35	20	57.1%
6	OBERDORF Lena	32	13	40.6%
9	HUTH Svenja	13	6	46.2%
11	POPP Alexandra	33	16	48.5%
13	DAEBRITZ Sara	48	14	29.2%
19	BUEHL Klara	48	21	43.8%
20	MAGULL Lina	53	14	26.4%
22	BRAND Jule	62	19	30.6%
23	DOORSOUN Sara	3	0	0%
7	SCHUELLER Lea	14	4	28.6%
15	NUESKEN Sjoeke	2	1	50%
16	ANYOMI Nicole	5	2	40%



194

Offers Made in Middle Third

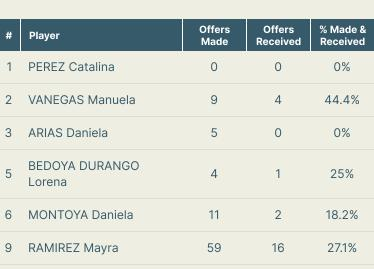
## Offering to Receive





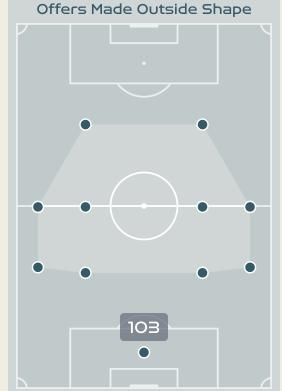










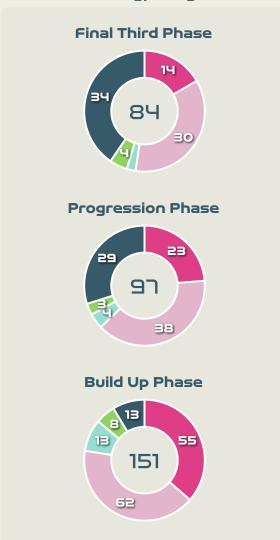


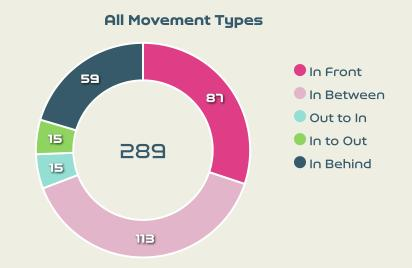
	Offers Made Inside Shape	Offers Made Outside Shape	5 Lorena	4	1	25%
72			6 MONTOYA Daniela	11	2	18.2%
Offers Made in Final Third			9 RAMIREZ Mayra	59	16	27.1%
Offers Plade III Pillar Fillia	•	•	11 USME Catalina	43	14	32.6%
			16 ANDRADE Lady	17	3	17.6%
101			17 ARIAS Carolina	10	6	60%
	90 0		18 CAICEDO Linda	19	5	26.3%
Offers Made in Middle Third			19 CARABALI Jorelyn	6	2	33.3%
			4 OSPINA GARCIA Diana	1	1	100%
50		102	8 RESTREPO Marcela	1	0	0%
	•	103	10 SANTOS Leicy	8	3	37.5%
Offers Made in Defensive Third						

#### Movement to Receive



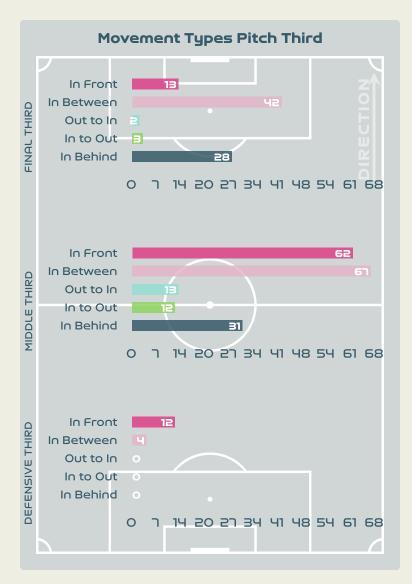
#### **Movement Types by Phase**





#### Top Ranked Players

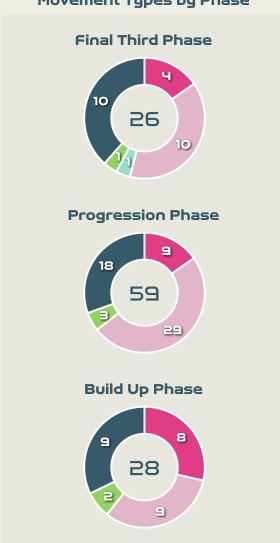
Туре	Player	Movements
In Front	2 HAGEL Chantal	17
In Between	20 MAGULL Lina	28
Out to In	22 BRAND Jule	9
In to Out	13 DAEBRITZ Sara	4
In Behind	22 BRAND Jule	17

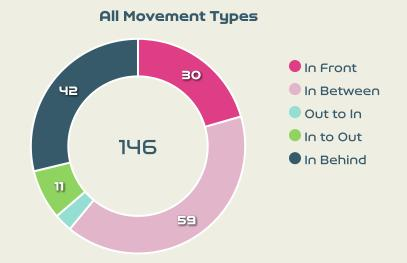


#### Movement to Receive



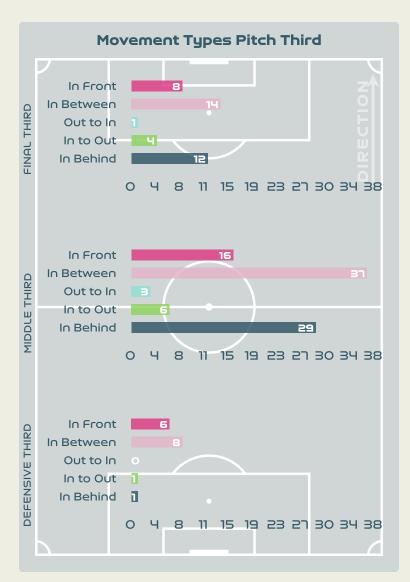
#### **Movement Types by Phase**





#### Top Ranked Players

Туре	Player	Movements
In Front	11 USME Catalina	11
In Between	11 USME Catalina	26
Out to In	9 RAMIREZ Mayra	2
In to Out	9 RAMIREZ Mayra	4
In Behind	9 RAMIREZ Mayra	29





# **OUT OF POSSESSION**



. . . . . . . . . . . . . . . . . . .

### **Defensive Actions**











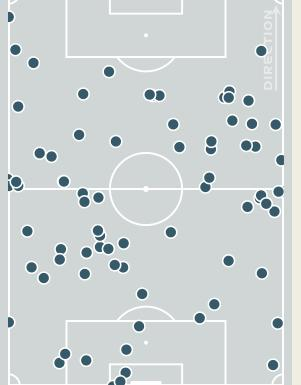


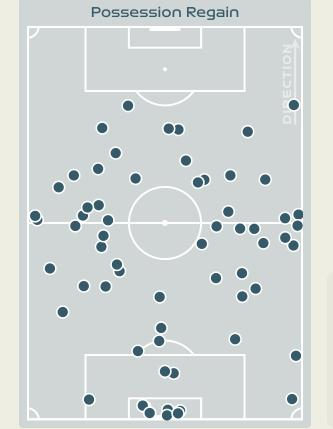
## Blocks





Forced Turnovers





#### **Possession Contests**



Physical Duels • Aerial Duels Duels

#### **Most Possession Regains**

**OBERDORF Lena** 

DEFENSIVE MIDFIELD CENTRE RIGHT

## Germany

#	Player	Total Possession Regains
1	FROHMS Merle	8
2	HAGEL Chantal	2
3	HENDRICH Kathrin	8
6	OBERDORF Lena	14
9	HUTH Svenja	7
11	POPP Alexandra	3
13	DAEBRITZ Sara	4
19	BUEHL Klara	6
20	MAGULL Lina	1
22	BRAND Jule	3
23	DOORSOUN Sara	4
7	SCHUELLER Lea	1
15	NUESKEN Sjoeke	4
16	ANYOMI Nicole	1

### **Defensive Actions**











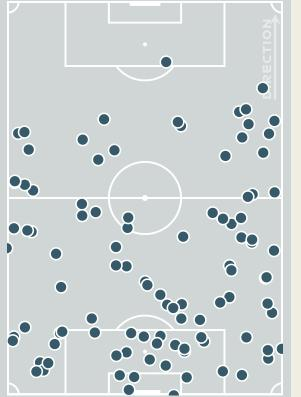


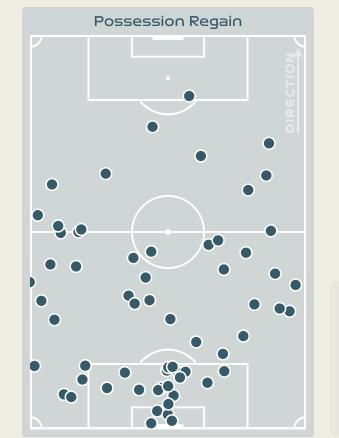
## Blocks



#	Player	Total Possession Regains
1	PEREZ Catalina	9
2	VANEGAS Manuela	11
3	ARIAS Daniela	9
5	BEDOYA DURANGO Lorena	8
6	MONTOYA Daniela	6
9	RAMIREZ Mayra	
11	USME Catalina	2
16	ANDRADE Lady	4
17	ARIAS Carolina	4
18	CAICEDO Linda	4
19	CARABALI Jorelyn	4
4	OSPINA GARCIA Diana	1
8	RESTREPO Marcela	
10	SANTOS Leicy	3







#### **Possession Contests**

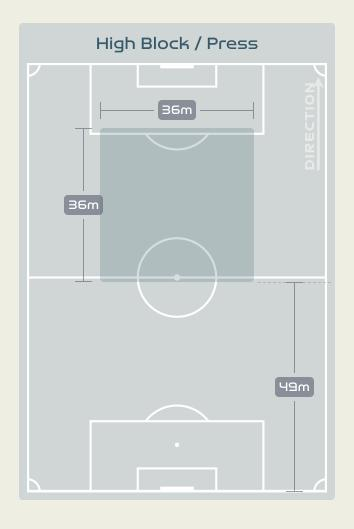


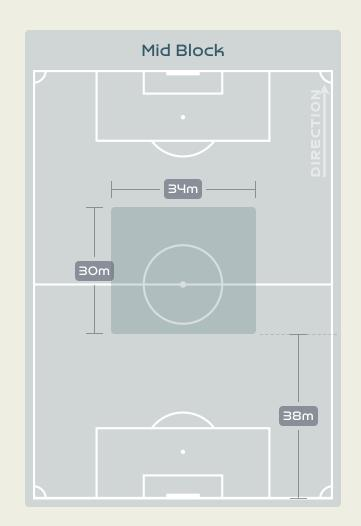
#### **Most Possession Regains**

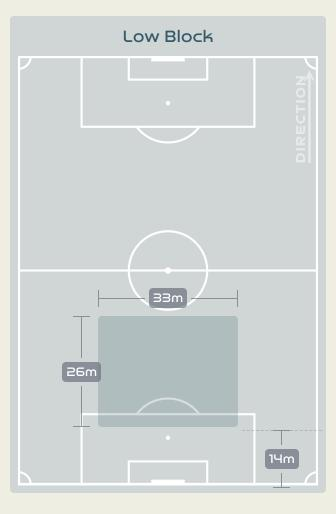
VANEGAS Manuela

## Defensive Line Height & Team Length



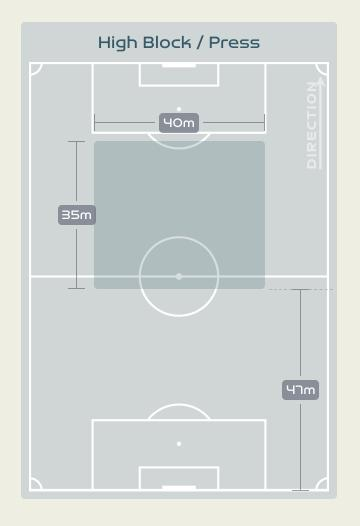


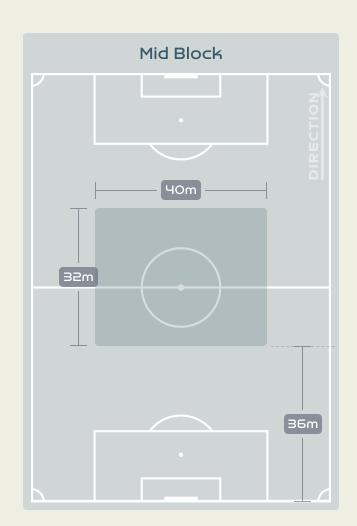


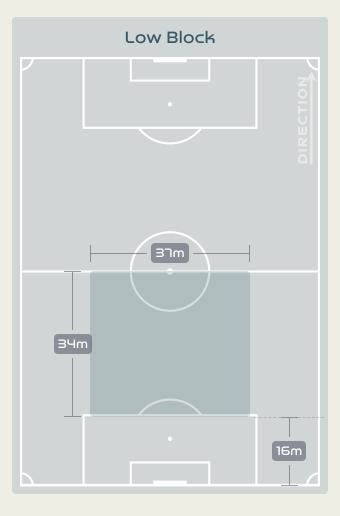


## Defensive Line Height & Team Length










## **Defensive Pressure**







162	Total Pressures	316
62	Direct Pressures	54
1.62s	Avg Pressure Duration	1.28s
רר	Forced Turnovers	101
6.65s	Ball Recovery Time	11.45s
Ч٦	Pushing on into Pressing	127
115	Pushing on	288
24	Pressing Direction Inside	54
דר	Pressing Direction Outside	ברו









# GOALKEEPING



## **Goalkeeping Involvement**



#### **Germany GK Involvement Timeline**







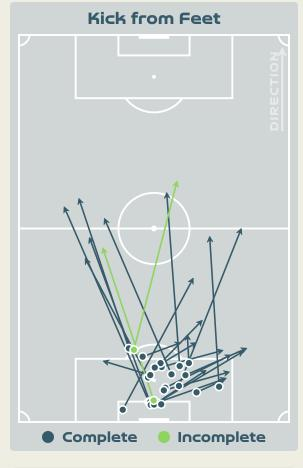
#### Colombia GK Involvement Timeline

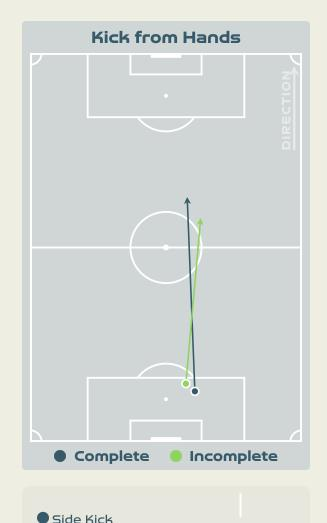




## **Goalkeeping Distribution**



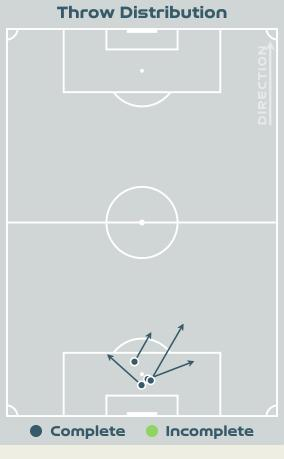





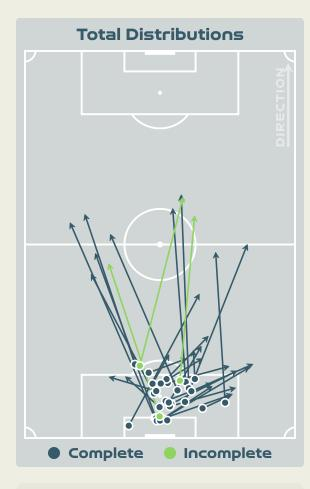
2

From Hands

Drop Kick

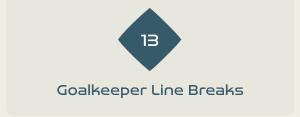






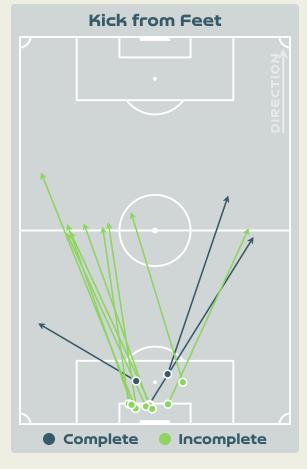


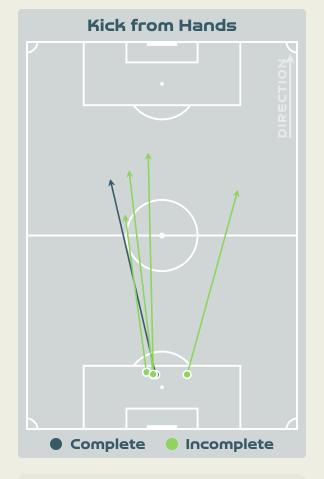


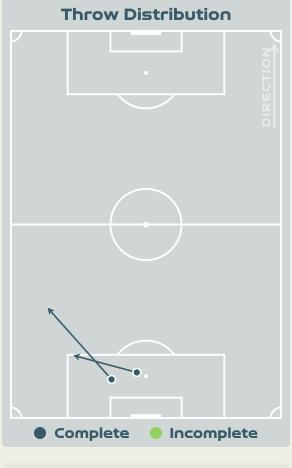


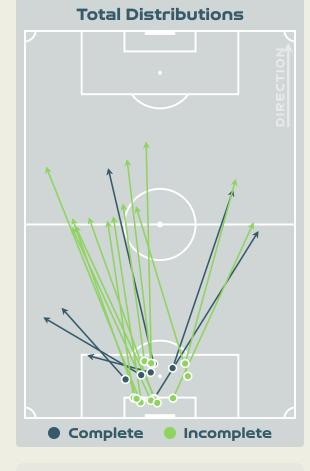
## **Goalkeeping Distribution**













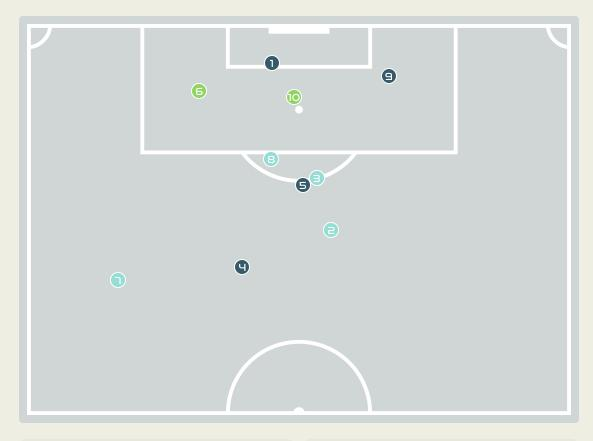




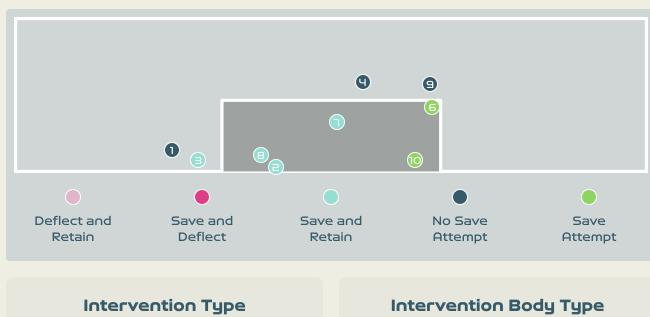


#### **Goal Prevention**









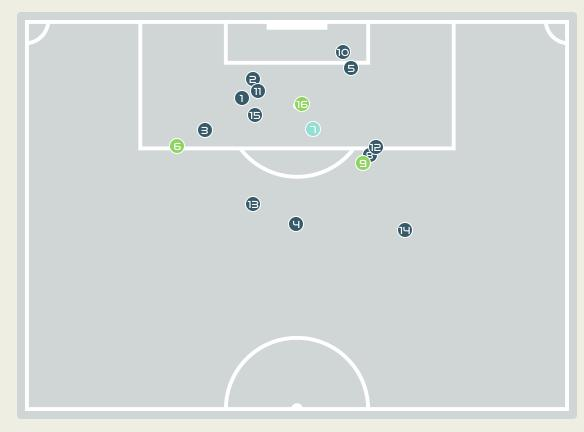


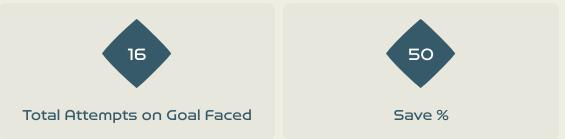


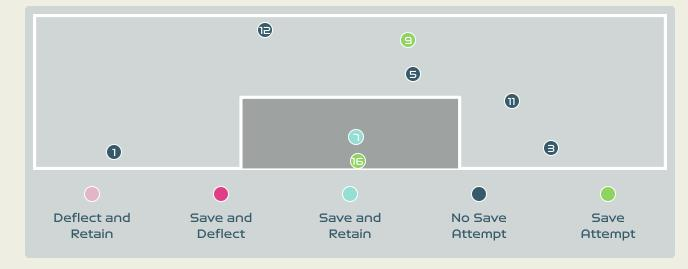
Total Attempts on Goal	Total Goal	Save &	Deflect &	Save &	Save	No Save
Faced	Interventions	Retain	Retain	Deflect	Attempt	Attempt
10	Λ	1	0	0	2	1

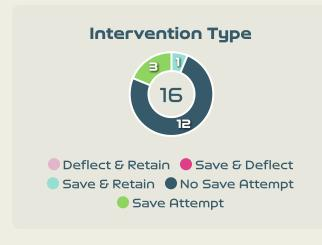
#### **Goal Prevention**

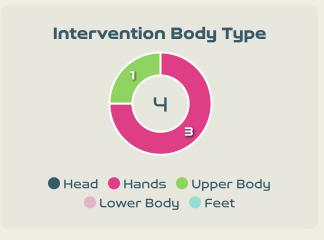











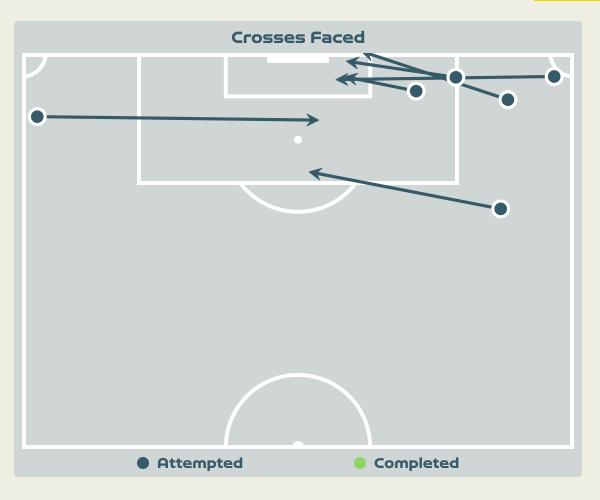


Total Attempts on Goal	Total Goal	Save &	Deflect &	Save &	Save	No Save
Faced	Interventions	Retain	Retain	Deflect	Attempt	Attempt
16	1	1	0	0	3	12

#### **Aerial Control**








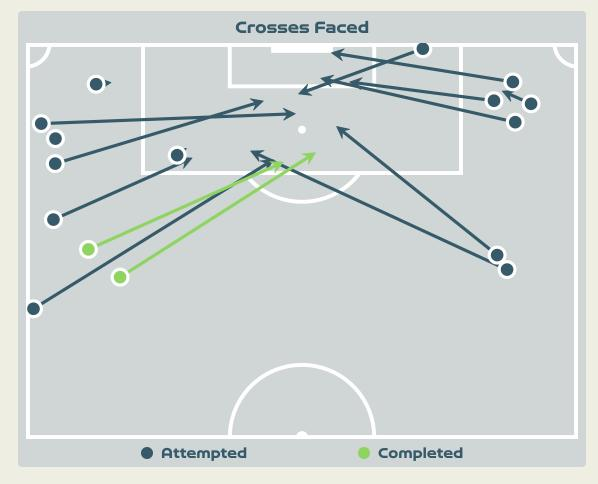
#### **Delivery Types Faced**

Total	In Swing	Out Swing	Driven	Lofted	Cutback	Push
11	2	3	3	3		

#### **Aerial Control**







#### **Delivery Types Faced**

Total	In Swing	Out Swing	Driven	Lofted	Cutback	Push
23	5	3	4	10		1



# SET PLAYS



#### Set Plays - Corners





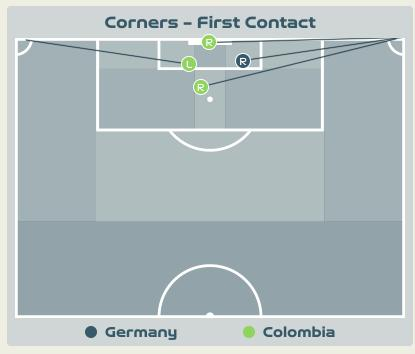












Delivery Type	From Left Side	From Right Side	Total
Direct to Area	1	3	4
Short			
Edge of Penalty Area			

Delivery Style	Total
Inswing	1
Outswing	
Driven	1

Free Kicks							
Туре	Total						
Direct	15						
Direct (on target)							
Direct (off target)	2						
Indirect							

#### First Contacts on Germany Crosses





Top 5 Player First Contacts										
Player	Team	Total								
VANEGAS Manuela	Colombia	2								
NUESKEN Sjoeke	Germany	1								
PEREZ Catalina	Colombia	1								

#### Set Plays - Corners

















Delivery Type	From Left Side	From Right Side	Total
Direct to Area	1	4	5
Short	1		1
Edge of Penalty Area			

Delivery Style	Total
Inswing	2
Outswing	1
Driven	

Free Kicks							
Туре	Total						
Direct	8						
Direct (on target)							
Direct (off target)							
Indirect							







Top 5 Player First Contacts										
Player	Team	Total								
POPP Alexandra	Germany	2								
VANEGAS Manuela	Colombia	1								
RAMIREZ Mayra	Colombia	1								
OBERDORF Lena	Germany	1								



# INDIVIDUAL DATA IN POSSESSION



#### In Possession – Distributions



#	Player	Passes Attempted	Passes Completed	Pass Completion %	Switches of Play	Crosses Attempted	Crosses Completed	Line Breaks Attempted	Line Breaks Completed	Line Break Completion %	Ball Progressions	Take Ons	Step Ins	Attempts at Goal	Goals
1	FROHMS Merle	31	28	90%	0	0	0	13	11	84%	0	0	0	0	0
2	HAGEL Chantal	67	53	79%		9	3	25	17	68%				1	
3	HENDRICH Kathrin	85	79	93%		1		26	21	80%	3		3		
6	OBERDORF Lena	64	53	83%				24	17	70%	2	1	1	3	
9	HUTH Svenja	50	42	84%		1		9	4	44%					
11	POPP Alexandra	40	29	72%	1			10	5	50%	3	2	1	6	1
13	DAEBRITZ Sara	53	45	85%				11	10	90%	3	2	1	1	
19	BUEHL Klara	31	26	84%		8	1	3			6	6		2	
20	MAGULL Lina	30	25	83%				5	3	60%	1	1		2	
22	BRAND Jule	32	26	81%		2		12	8	66%	9	4	5		
23	DOORSOUN Sara	30	28	93%				6	4	66%	3		3		
7	SCHUELLER Lea	10	6	60%		1		2							
15	NUESKEN Sjoeke	24	21	88%				6	3	50%	2	1	1	1	
16	ANYOMI Nicole	6	5	83%		1		3	2	66%	1	1			

### In Possession - Offers & Receptions





		Offer movement types						
# Player	Total Offers	In Front	In Between	Out to In	In to Out	In Behind	No Movement	Offers Received
1 FROHMS Merle	8						8	5
2 HAGEL Chantal	31	17				1	13	15
3 HENDRICH Kathrin	35	7			1		27	20
6 OBERDORF Lena	32	14	16			1	1	13
9 HUTH Svenja	13	2				4	7	6
11 POPP Alexandra	33	8	16		1	4	4	16
13 DAEBRITZ Sara	48	13	22	1	4	1	7	14
19 BUEHL Klara	48	9	10	3	4	11	11	21
20 MAGULL Lina	53	6	28		4	14	1	14
22 BRAND Jule	62	10	14	9	1	17	11	19
23 DOORSOUN Sara	3						3	
7 SCHUELLER Lea	14		7			5	2	4
15 NUESKEN Sjoeke	2					1	1	1
16 ANYOMI Nicole	5	1		2			2	2

#### In Possession - Distributions





#	Player	Passes Attempted	Passes Completed	Pass Completion %	Switches of Play	Crosses Attempted	Crosses Completed	Line Breaks Attempted	Line Breaks Completed	Line Break Completion %	Ball Progressions	Take Ons	Step Ins	Attempts at Goal	Goals
1	PEREZ Catalina	19	6	32%	0	0	0	15	3	20%	0	0	0	0	0
2	VANEGAS Manuela	33	18	55%	2			18	11	61%	1		1	2	1
3	ARIAS Daniela	7	4	57%				4	1	25%					
5	BEDOYA DURANGO Lorena	24	15	62%				10	5	50%	1	1		2	
6	MONTOYA Daniela	11	5	45%				4	1	25%					
9	RAMIREZ Mayra	11	9	82%		4		2	1	50%	2	1	1	3	
11	USME Catalina	37	27	73%		4	1	11	4	36%	1	1		1	
16	ANDRADE Lady	10	9	90%				1	1	100%					
17	ARIAS Carolina	48	32	67%				26	16	61%					
18	CAICEDO Linda	24	19	79%	1			5	5	100%	3	3		1	1
19	CARABALI Jorelyn	11	5	45%		1		10	4	40%	1	1			
4	OSPINA GARCIA Diana	4	3	75%				2	1	50%					
8	RESTREPO Marcela	1	1	100%											
10	SANTOS Leicy	23	15	65%		2	1	10	7	70%	1		1	1	

### In Possession – Offers & Receptions



		Offer movement types								
# Player	Total Offers	In Front	In Between	Out to In	In to Out	In Behind	No Movement	Offers Received		
1 PEREZ Catalina										
2 VANEGAS Manuela	9	4	1				4	4		
3 ARIAS Daniela	5					1	4			
5 BEDOYA DURANGO Lorena	4	1	3					1		
6 MONTOYA Daniela	11	2	5		1	1	2	2		
9 RAMIREZ Mayra	59	1	15	2	4	29	8	16		
11 USME Catalina	43	11	26	1	3	1	1	14		
16 ANDRADE Lady	17	2	2		1	4	8	3		
17 ARIAS Carolina	10	1	1		1		7	6		
18 CAICEDO Linda	19	4	3			3	9	5		
19 CARABALI Jorelyn	6	2				2	2	2		
4 OSPINA GARCIA Diana	1					1		1		
8 RESTREPO Marcela	1				1					
10 SANTOS Leicy	8	2	3	1			2	3		



# INDIVIDUAL DATA OUT OF POSSESION



#### **Out of Possession**



#	Player	Tackles Made / Won	Blocks	Interceptions	Pressing Direct	Pressing Indirect	Duels Won - Aerial	Duels Won - Physical	Possession Contests won	Clearances	Loose Ball Receptions	Pushing On	Pushing On into Pressing	Possession Regains	Possession Interrupted
1	FROHMS Merle	0 / 0	0	0	0	0	0	0	0	0	1	0	0	8	0
2	HAGEL Chantal	2 / 0	1		5	6			1	9	11	4		2	8
3	HENDRICH Kathrin	1/0	2		2	2	2		2	11	6	7	2	8	7
6	OBERDORF Lena	13 / 6	4	1	11	14	4		5	4	14	18	7	14	4
9	HUTH Svenja	8 / 4		1	8	10				7	6	12	7	7	8
11	POPP Alexandra	2 / 1	1		3	13	11		13	3	5	16	8	3	2
13	DAEBRITZ Sara	5 / 1	1	2	5	6	1		2	1	11	7	3	4	4
19	BUEHL Klara	4 / 3	1	1	7	16	1		1		9	12	7	6	1
20	MAGULL Lina		2		6	17			1		6	16	5	1	
22	BRAND Jule	2 / 1	4	1	6	7				1	9	5	2	3	2
23	DOORSOUN Sara	3 / 0	1	2	5		1		1	5	5	5	3	4	5
7	SCHUELLER Lea					1				2	2	2		1	1
15	NUESKEN Sjoeke		5	1	1	3				5	5	8	1	4	4
16	ANYOMI Nicole	5 / 0	2		3	5					2	3	2	1	1

#### **Out of Possession**





#	Player	Tackles Made / Won	Blocks	Interceptions	Pressing Direct	Pressing Indirect	Duels Won - Aerial	Duels Won - Physical	Possession Contests won	Clearances	Loose Ball Receptions	Pushing On	Pushing On into Pressing	Possession Regains	Possession Interrupted
1	PEREZ Catalina	0 / 0	0	0	0	0	0	0	0	0	4	0	0	9	0
2	VANEGAS Manuela	5 / 2	4	4	8	15	4	1	5	12	7	21	12	11	12
3	ARIAS Daniela	2 / 0	4	2	4	7	4		4	7	3	18	4	9	3
5	BEDOYA DURANGO Lorena	7 / 4	3		9	42				2	13	43	20	8	4
6	MONTOYA Daniela	3 / 1	6	1	3	15	1		1	2	6	12	1	6	5
9	RAMIREZ Mayra	3 / 0			2	20	2		3		4	35	14		1
11	USME Catalina	2 / 0	4		7	64	1		2	2	9	47	24	2	5
16	ANDRADE Lady	3 / 1	3	1	3	27				1	2	36	16	4	2
17	ARIAS Carolina	3 / 0	3	3	10	13	1		1	8	13	34	14	4	9
18	CAICEDO Linda	2 / 1	1	2	3	30				1	13	21	14	4	1
19	CARABALI Jorelyn	2 / 0	5		2	10				11	8	13	1	4	11
4	OSPINA GARCIA Diana	3 / 0	1		2	10				2		2	1	1	3
8	RESTREPO Marcela										1				
10	SANTOS Leicy	4 / 2	4		1	9					9	6	6	3	2



# INDIVIDUAL DATA PHYSICAL



## Physical Data





#	Player	Total Distance (m)	Zone 1: 0-7 km/h (m)	Zone 2: 7-13km/h (m)	Zone 3: 13-19km/h (m)	Zone 4: 19-23km/h (m)	Zone 5: 23+ km/h (m)	High Speed Runs (Zone 4)	Sprints (Zone 5)	Top Speed (km/h)
1	FROHMS Merle	5861.4	3611.8	1417.3	629.5	153.6	49.2	58.0	15.0	25.0
2	HAGEL Chantal	9902.7	3531.3	3880.9	2177.6	253.5	60.4	158.0	18.0	27.7
3	HENDRICH Kathrin	9406.9	3957.5	3211.5	1941.6	201.3	95.0	156.0	22.0	28.9
6	OBERDORF Lena	9222.5	4416.6	2888.5	1618.5	210.3	88.5	138.0	21.0	27.0
9	HUTH Svenja	10424.5	3886.3	3574.6	2369.5	500.4	93.8	196.0	40.0	25.8
11	POPP Alexandra	9586.0	3850.7	3569.8	1772.4	212.8	180.2	163.0	27.0	28.0
13	DAEBRITZ Sara	11000.2	3346.2	4146.0	3069.0	371.8	68.2	192.0	28.0	29.1
19	BUEHL Klara	8757.1	2853.1	3262.9	1965.1	442.2	233.8	145.0	40.0	29.1
20	MAGULL Lina	8262.5	2258.1	3057.1	2294.5	561.8	90.1	164.0	40.0	25.3
22	BRAND Jule	10117.8	4651.1	2503.1	2231.0	561.5	170.0	193.0	56.0	30.7
23	DOORSOUN Sara	5105.5	1765.0	1717.0	1409.6	213.4		107.0	16.0	24.2
7	SCHUELLER Lea	2987.5	1227.9	755.8	653.1	228.2	122.5	53.0	18.0	30.3
15	NUESKEN Sjoeke	4579.1	1643.5	1690.6	905.3	165.3	174.9	89.0	18.0	28.9
16	ANYOMI Nicole	2183.4	689.1	756.5	544.1	126.6	67.0	44.0	10.0	28.6

## **Physical Data**





#	Player	Total Distance (m)	Zone 1: 0-7 km/h (m)	Zone 2: 7-13km/h (m)	Zone 3: 13-19km/h (m)	Zone 4: 19-23km/h (m)	Zone 5: 23+ km/h (m)	High Speed Runs (Zone 4)	Sprints (Zone 5)	Top Speed (km/h)
1	PEREZ Catalina	4109.7	3184.2	637.4	207.5	80.6		22.0	7.0	24.4
2	VANEGAS Manuela	9494.0	3912.5	3149.1	1985.2	360.8	86.4	181.0	32.0	26.9
3	ARIAS Daniela	9556.7	3746.2	3685.1	1584.5	367.9	173.0	141.0	34.0	32.0
5	BEDOYA DURANGO Lorena	9691.2	3623.5	3452.0	2086.5	422.5	106.6	178.0	35.0	28.4
6	MONTOYA Daniela	8257.5	2554.9	3262.5	2232.0	198.2	9.9	147.0	15.0	25.8
9	RAMIREZ Mayra	9336.2	4260.1	2899.8	1458.3	397.7	321.2	131.0	39.0	31.1
11	USME Catalina	11034.0	3487.8	4655.2	2643.7	216.3	30.9	210.0	20.0	26.3
16	ANDRADE Lady	5549.5	2188.2	1617.7	1213.7	305.8	224.2	112.0	35.0	27.5
17	ARIAS Carolina	9437.7	4140.3	2734.1	1913.0	519.1	132.1	176.0	41.0	28.8
18	CAICEDO Linda	8495.2	4217.9	1915.7	1610.7	485.9	265.1	145.0	44.0	29.3
19	CARABALI Jorelyn	9365.7	3651.7	3868.0	1403.0	332.5	110.5	128.0	25.0	30.8
4	OSPINA GARCIA Diana	2905.5	1124.4	1043.6	553.5	140.9	43.0	48.0	11.0	28.2
8	RESTREPO Marcela	491.7	218.7	150.9	76.8	34.6	10.8	6.0	3.0	23.7
10	SANTOS Leicy	4684.1	1651.2	1389.3	1281.6	218.3	143.8	95.0	18.0	29.1



•



. . . . . . . 👛 . . . . . .