





England 1 - O Denmark

Group D - Match 25 28 July 2023 18:30 Kick Off Sydney Football Stadium



Match Summary - Teams

England

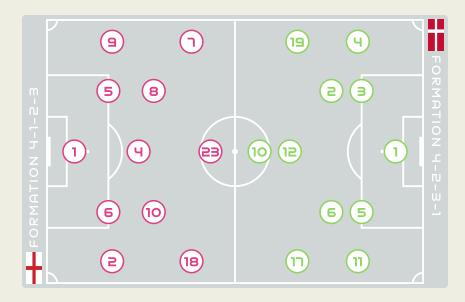
STARTING

- 2 1 GK EARPS Mary
- 2 DF BRONZE Lucy
- 5 DF GREENWOOD Alex
- 6 DF BRIGHT Millie (C)
- 🔘 7 FW JAMES Lauren 🥹 **6'**
- 8 MF STANWAY Georgia
- 9 FW DALY Rachel
- (2) 10 MF TOONE Ella 👃 76'
- (2) 18 FW KELLY Chloe
- 23 FW RUSSO Alessia + 76'

SUBSTITUTES

- 13 GK HAMPTON Hannah
- 21 GK ROEBUCK Ellie
- 3 DF CHARLES Niamh
- (2) 11 FW HEMP Lauren 🚹 16'
- 12 MF NOBBS Jordan
- (2) 14 DF WUBBEN-MOY Lotte
- 15 DF MORGAN Esme
- 16 DF CARTER Jessica
- (2) 17 MF COOMBS Laura († 38')
- (2) 19 FW ENGLAND Beth (1) 16'
- 20 MF ZELEM Katie
- 22 FW ROBINSON Katie





Distribution in the Final Third





STARTING

- CHRISTENSEN Lene GK 1 (
- ↓ 11'
 HASBO Josefine
 MF
 2
 ∅
- 🕨 ארו BALLISAGER Stine DF 3
 - SEVECKE Rikke DF 4 (2)
 - BOYE Simone DF 5
- ♣ 87'
 HOLMGAARD Karen
 MF
 6
 - (C) HARDER Pernille FW 10
 - VEJE Katrine DF 11 (2
 - KUHL Kathrine MF 12
- ↓ 16'
 MADSEN Rikke Marie
 FW
 17
 (2)
 - THOMSEN Janni DF 19

SUBSTITUTES

- LARSEN Kathrine GK 16
 - BAY Maja GK 22 🧐
- ↑ 87' TROELSGAARD Sanne MF 7
 - SNERLE Emma MF 8
 - ↑ 'II' VANGSGAARD Amalie FW 9
 - THRIGE Sara DF 13
 - ↑ 16' SORENSEN Nicoline MF 14
- רר ז THOGERSEN Frederikke MF 15
 - GEVITZ Luna DF 18
 - BRUUN Signe FW 20 (
 - GEJL Mille FW 21 (
 - SVAVA Sofie DF 23

Match Summary - Key Statistics







Possession

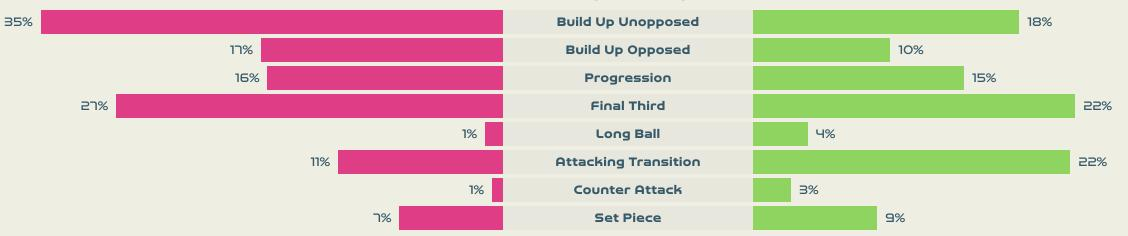
Total	59.6%	12.7%	27.7%	Total
1	Goals			0
11 (4)	Attempts at Goal (On Targ	get)		6 (2)
612 (529)	Total Passes (Complete	<u>=</u>)		258 (172)
86 %	Pass Completion %			6า %
97	Completed Line Breaks	5		54
٦ -	Defensive Line Breaks	5		3
176	Receptions in the Final TI	nird		51
27	Crosses			12
16	Ball Progressions			8
136 (37)	Defensive Pressures Applied (Direc	ct Pressures)		302 (75)
61 (Forced Turnovers			90
85	Second Balls			64
103.3 km	Total Distance Covered	d		109 km
4.7 km	Zone 4 – Low Speed Sprinting: 1	9-23km/h		4.9 km



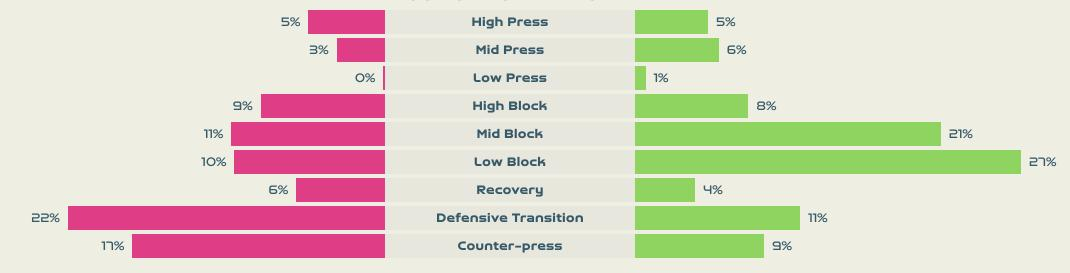
Phases of Play



IN POSSESSION



OUT OF POSSESSION





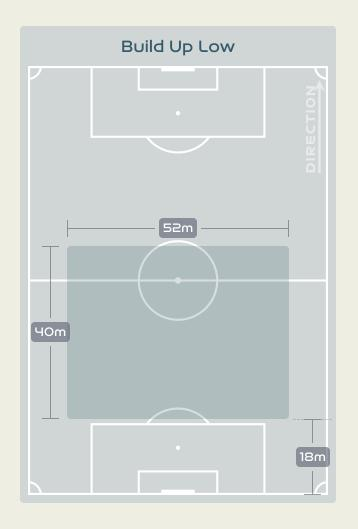
IN POSSESSION

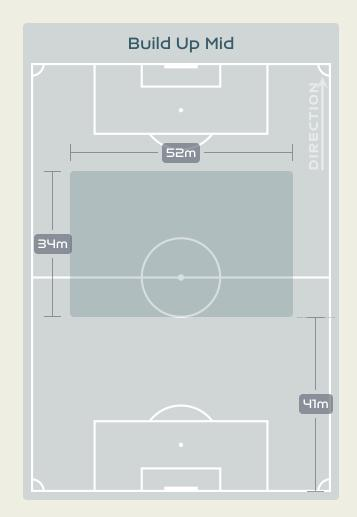


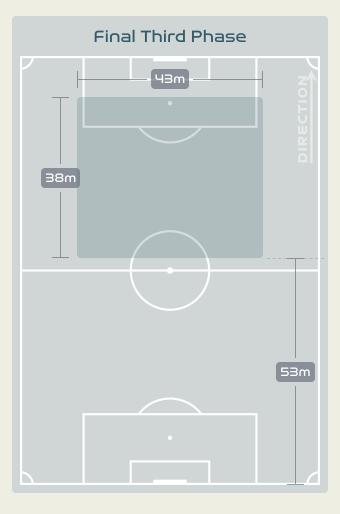
.

In Possession Line Height & Team Length



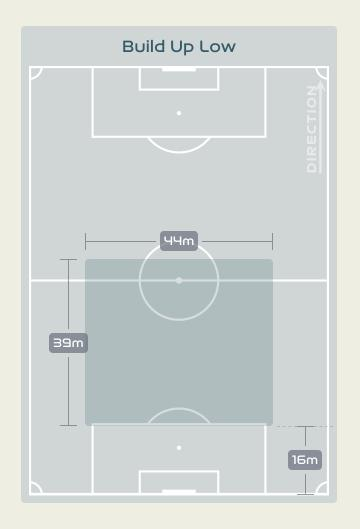


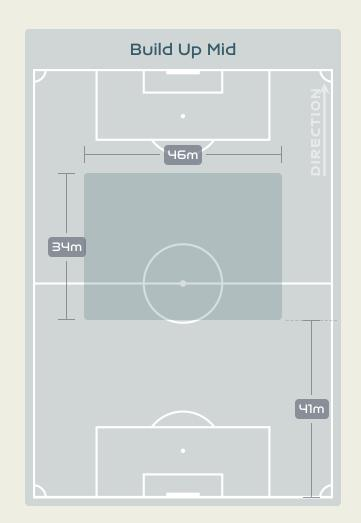


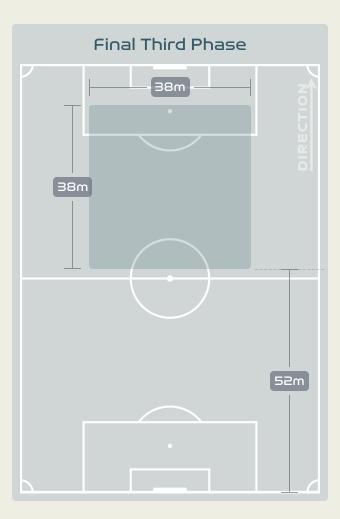


In Possession Line Height & Team Length

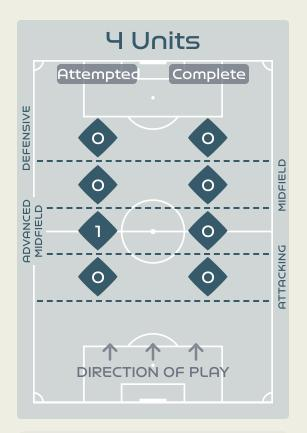












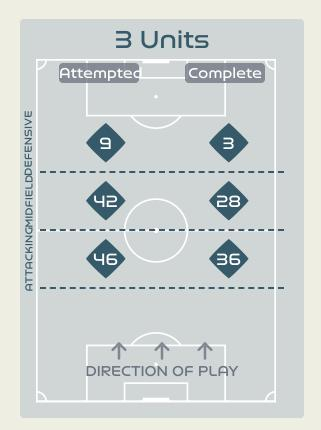
Attempted Line Breaks 1
Inside Shape 1
Outside Shape 0

Attempted Line Breaks
139

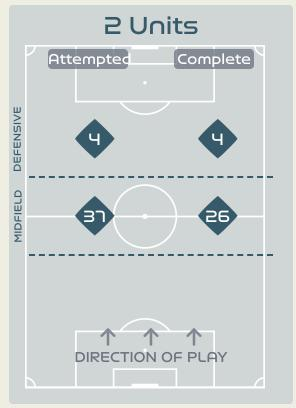






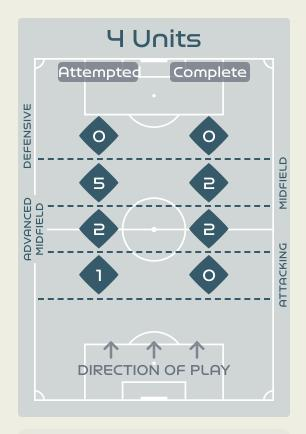


Attempted Line Breaks 97
Inside Shape 60
Outside Shape 37



Attempted Line Breaks 41
Inside Shape 19
Outside Shape 22






Attempted Line Breaks 8
Inside Shape 6
Outside Shape 2

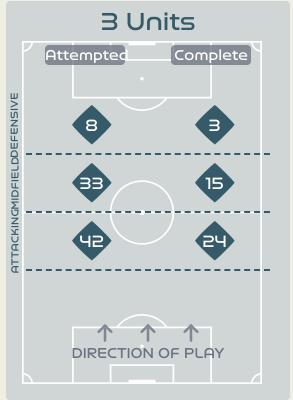
Attempted Line Breaks

110

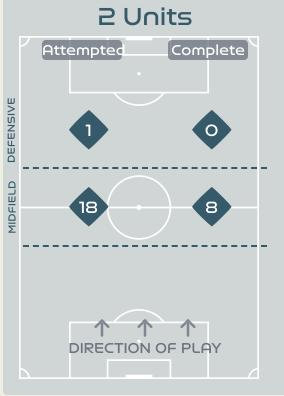












Attempted Line Breaks 19
Inside Shape 16
Outside Shape 3



						4 Uı	nits			3 Units		2 U	nits		Direction		Di	stribution [.]	Туре
#	Player	Line Breaks Attempted	Line Breaks Completed	Line Break Completion %	Attacking Line	Attacking Midfield Line	Midfield Line	Defensive Line	Attacking Line	Midfield Line	Defensive Line	Midfield Line	Defensive Line	Through	Around	Over	Pass	Cross	Ball Progression
1	EARPS Mary	2							2							2	2		
2	BRONZE Lucy	25	16	64%					8	7	1	8	1	6	8	11	22	2	1
4	WALSH Keira	5	5	100%					1	1		2	1	1	3	1	5		
5	GREENWOOD Alex	22	17	77%					10	4	3	4	1	5	9	8	22		
6	BRIGHT Millie	23	15	65%					12	8		3		2	11	10	23		
7	JAMES Lauren	6	4	66%					1	2	2	1		3	2	1	5		1
8	STANWAY Georgia	13	10	76%					3	5		5		11	2		13		
9	DALY Rachel	27	19	70%					7	10	1	9		4	14	9	25	2	
10	TOONE Ella	4	4	100%						2		2		1	2	1	4		
18	KELLY Chloe	5	3	60%						2	1	1	1	1	2	2	3	1	1
23	RUSSO Alessia	1				1								1			1		
11	HEMP Lauren																		
17	COOMBS Laura	6	4	66%					2	1	1	2		1	3	2	6		
19	ENGLAND Beth																		



						4 Uı	nits			3 Units		2 U	nits		Direction		Di	stribution [·]	Туре
#	Player	Line Breaks Attempted	Line Breaks Completed	Line Break Completion %	Attacking Line	Attacking Midfield Line	Midfield Line	Defensive Line	Attacking Line	Midfield Line	Defensive Line	Midfield Line	Defensive Line	Through	Around	Over	Pass	Cross	Ball Progression
1	CHRISTENSEN Lene	12	6	50%	0	1	0	0	7	2	0	2	0	1	1	10	12	0	0
2	HASBO Josefine	4	2	50%			1		1	1		1		2	1	1	4		
3	BALLISAGER Stine	9	3	33%			1		3	2		3		2	2	5	9		
4	SEVECKE Rikke	22	9	40%			1		11	7		3		3	4	15	22		
5	BOYE Simone	14	9	64%	1	1			7	5				5	4	5	14		
6	HOLMGAARD Karen	10	8	80%					8	1		1		3	7		9		1
10	HARDER Pernille																		
11	VEJE Katrine	14	4	28%					2	6	3	2	1		4	10	11	3	
12	KUHL Kathrine	7	3	42%			1		1	1	2	2		1	1	5	6	1	
17	MADSEN Rikke Marie	8	5	62%			1		1	4		2		3	3	2	8		
19	THOMSEN Janni	8	4	50%					1	4	1	2		3	4	1	8		
7	TROELSGAARD Sanne																		
9	VANGSGAARD Amalie	1	1	100%							1				1		1		
14	SORENSEN Nicoline	1									1				1			1	
15	THOGERSEN Frederikke																		

Passing Networks



#	Passes From ↓ to →	EARPS Mary	BRONZE Lucy	WALSH Keira	GREENWOOD Alex	BRIGHT Millie	JAMES Lauren	STANWAY Georgia	DALY Rachel	TOONE Ella	KELLY Chloe	RUSSO Alessia	HEMP Lauren	COOMBS Laura	ENGLAND Beth
1	EARPS Mary		1		13	13		1							
2	BRONZE Lucy	2		3	4	7	2	10	1	3	9	3		6	2
4	WALSH Keira		3		9	2	2	3	5	2	1				
5	GREENWOOD Alex	9	5	11		25	6	12	15	3	4	3	1		
6	BRIGHT Millie	4	19	2	21		2	7	2		4	1		1	
7	JAMES Lauren		1	2	5	1		3	19	4	1	1		1	
8	STANWAY Georgia		10	2	13	5	3		10	1	5	2		5	
9	DALY Rachel	1	2	3	21	4	17	5		7		1	2		
10	TOONE Ella		2		3	1	8	7	6		2	0			
18	KELLY Chloe		6		1	2	1	1		2		1		3	
23	RUSSO Alessia	1			1	1	4	3	1	1				1	
11	HEMP Lauren						1		2			0		0	
17	COOMBS Laura	1	8					1		1	4	1	1		
19	ENGLAND Beth		1											2	

Top 5 Pla	yer to Player Passe	rs
Player	Passed To	% of Total Team Passes
GREENWOOD Alex	BRIGHT Millie	5%
BRIGHT Millie	GREENWOOD Alex	4.2%
DALY Rachel	GREENWOOD Alex	4.2%
BRIGHT Millie	BRONZE Lucy	3.8%
JAMES Lauren	DALY Rachel	3.8%

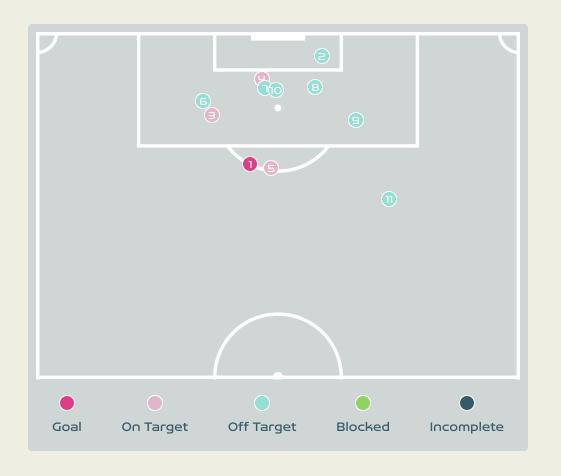
Passing Networks

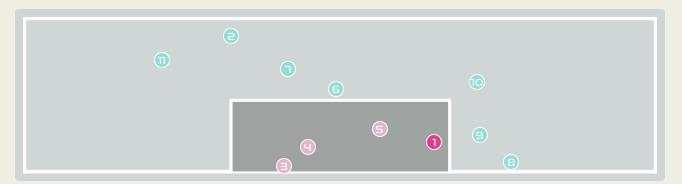


#	Passes From ↓ to →	CHRISTENSEN Lene	HASBO Josefine	BALLISAGER Stine	SEVECKE Rikke	BOYE Simone	HOLMGAARD Karen			KUHL Kathrine	MADSEN Rikke Marie	THOMSEN Janni	TROELSGAARD Sanne	VANGSGAARD Amalie	SORENSEN Nicoline	THOGERSEN Frederikke
1	CHRISTENSEN Lene		0	3	3	9	0	0	1	0	0	2	0	0	0	0
2	HASBO Josefine	0		3	1					1		2				
3	BALLISAGER Stine	6			4	2				1	1	1				
4	SEVECKE Rikke	1	2	1		0	0	1		2		4		1		
5	BOYE Simone	1		1			3	1	9	1	3		1			
6	HOLMGAARD Karen		1	2	2			2	4	1	2	4			1	
10	HARDER Pernille				1		1		0	1	1	2			2	1
11	VEJE Katrine					1	5			0	2	1		1		
12	KUHL Kathrine			3	2	3	1		3		0	1	1	1	1	
17	MADSEN Rikke Marie				1	1	3	2	1	1		2	0			
19	THOMSEN Janni	1	3		1	1		1		2	1		0			1
7	TROELSGAARD Sanne				1	1								0		
9	VANGSGAARD Amalie						1	1					0		0	
14	SORENSEN Nicoline							1						0		0
15	THOGERSEN Frederikke							2							0	

Top 5 Play	er to Player Pass
Player	Passed To
CHRISTENSEN Lene	BOYE Simon
BOYE Simone	VEJE Katrine
BALLISAGER Stine	CHRISTENSI Lene
VEJE Katrine	HOLMGAARI Karen
BALLISAGER Stine	SEVECKE Rikke








Key	Outcome	Shots
•	Goals	1
	On Target	3
	Off Target	7
•	Blocked	0
•	Incomplete	0



Time	Player	Outcome	Body Part	Delivery Type
5	7 JAMES Lauren	On Target - Goal	Right Foot	Pass
9	18 KELLY Chloe	Off Target	Right Foot	Loose Ball
19	7 JAMES Lauren	On Target - Saved	Right Foot	Pass
20	7 JAMES Lauren	On Target - Saved	Lower Body	Cross
21	10 TOONE Ella	On Target - Saved	Right Foot	Pass
29	2 BRONZE Lucy	Off Target	Head	Corner
46	10 TOONE Ella	Off Target	Left Foot	Pass
56	2 BRONZE Lucy	Off Target	Head	Corner
70	23 RUSSO Alessia	Off Target	Right Foot	Other
81	19 ENGLAND Beth	Off Target	Head	Cross
84	2 BRONZE Lucy	Off Target	Right Foot	Pass







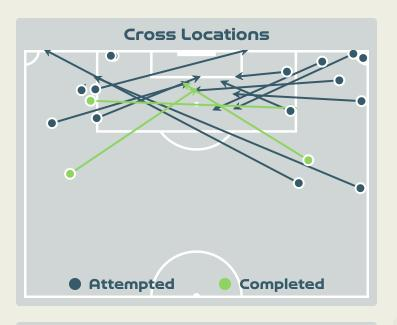
Key	Outcome	Shots
	Goals	0
	On Target	2
	Off Target	3
	Blocked	0
•	Incomplete	1

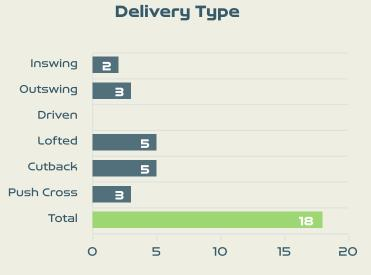


Time	Player	Outcome	Body Part	Delivery Type
23	17 MADSEN Rikke Marie	Off Target	Right Foot	Pass
25	19 THOMSEN Janni	Off Target	Right Foot	Pass
27	10 HARDER Pernille	On Target - Saved	Right Foot	Pass
40	10 HARDER Pernille	Incomplete - Player On Ball Error	Right Foot	Pass
51	12 KUHL Kathrine	On Target - Saved	Right Foot	Pass
86	9 VANGSGAARD Amalie	Off Target	Head	Cross

Crosses (Open Play)







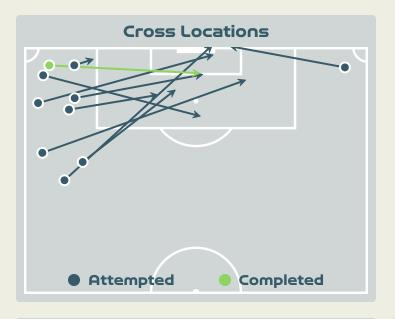
Cross Zones									
	Ч	•	2						
Ч				8					

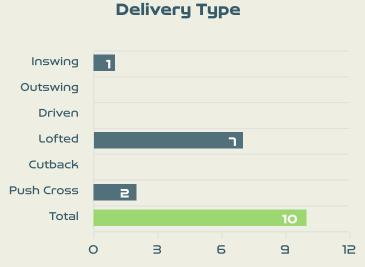


#	Player	Inswing	Outswing	Driven	Lofted	Cutback	Push Cross	Total Attempted
1	EARPS Mary							
2	BRONZE Lucy		2		2		1	5
4	WALSH Keira							
5	GREENWOOD Alex							
6	BRIGHT Millie							
7	JAMES Lauren	1	1		1	1		4
8	STANWAY Georgia							
9	DALY Rachel	1					2	3
10	TOONE Ella							
18	KELLY Chloe				2	4		6
23	RUSSO Alessia							
11	HEMP Lauren							
17	COOMBS Laura							
19	ENGLAND Beth							

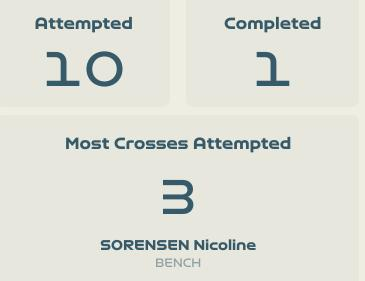
Crosses (Open Play)











#	Player	Inswing	Outswing	Driven	Lofted	Cutback	Push Cross	Total Attempted
1	CHRISTENSEN Lene	0	0	0	0	0	0	0
2	HASBO Josefine							
3	BALLISAGER Stine							
4	SEVECKE Rikke							
5	BOYE Simone							
6	HOLMGAARD Karen							
10	HARDER Pernille							
11	VEJE Katrine				3			3
12	KUHL Kathrine	1						1
17	MADSEN Rikke Marie				2			2
19	THOMSEN Janni							
7	TROELSGAARD Sanne							
9	VANGSGAARD Amalie							
14	SORENSEN Nicoline				1		2	3
15	THOGERSEN Frederikke				1			1

Offering to Receive

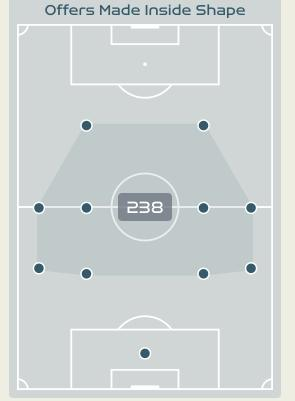


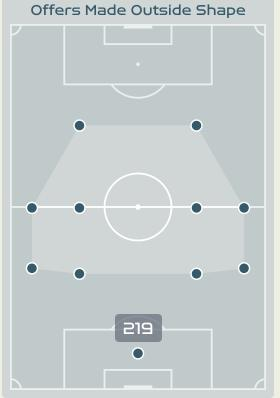










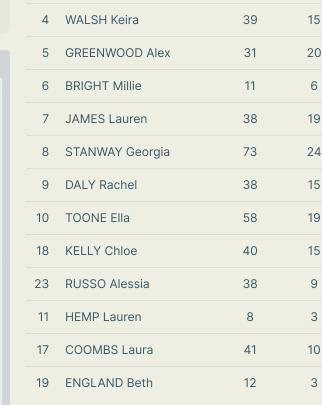


#	Player	Offers Made	Offers Received	% Made & Received
1	EARPS Mary	9	5	55.6%
2	BRONZE Lucy	21	6	28.6%
4	WALSH Keira	39	15	38.5%
5	GREENWOOD Alex	31	20	64.5%
6	BRIGHT Millie	11	6	54.5%
7	JAMES Lauren	38	19	50%
8	STANWAY Georgia	73	24	32.9%
9	DALY Rachel	38	15	39.5%
10	TOONE Ella	58	19	32.8%
18	KELLY Chloe	40	15	37.5%
23	RUSSO Alessia	38	9	23.7%
11	HEMP Lauren	8	3	37.5%
17	COOMBS Laura	41	10	24.4%
19	ENGLAND Beth	12	3	25%



203

Offers Made in Middle Third



Offering to Receive



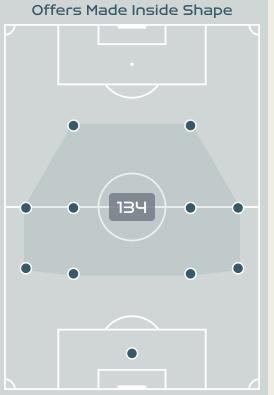


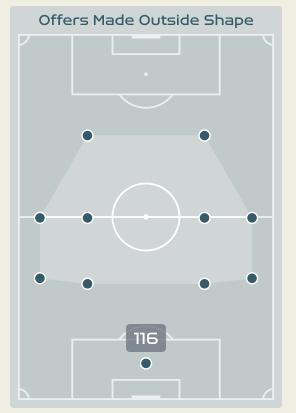












#	Player	Offers Made	Offers Received	% Made & Received
1	CHRISTENSEN Lene	7	2	28.6%
2	HASBO Josefine	16	0	0%
3	BALLISAGER Stine	10	6	60%
4	SEVECKE Rikke	14	2	14.3%
5	BOYE Simone	11	4	36.4%
6	HOLMGAARD Karen	32	8	25%
10	HARDER Pernille	23	4	17.4%
11	VEJE Katrine	19	6	31.6%
12	KUHL Kathrine	54	7	13%
17	MADSEN Rikke Marie	14	4	28.6%
19	THOMSEN Janni	21	7	33.3%
7	TROELSGAARD Sanne	2	1	50%
9	VANGSGAARD Amalie	10	1	10%
14	SORENSEN Nicoline	8	2	25%
15	THOGERSEN Frederikke	9	1	11.1%

58
Offers Made in Defensive Third

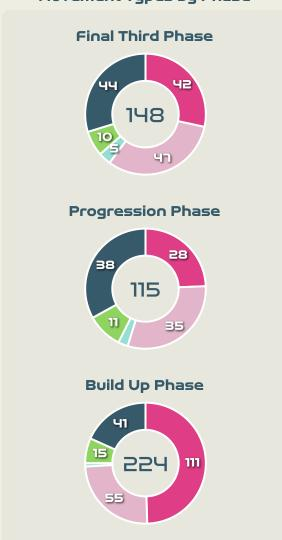
111

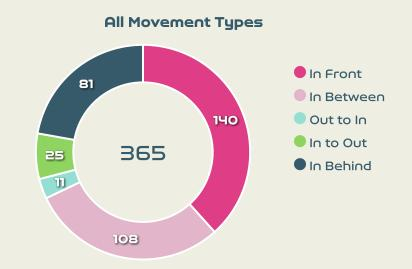
Offers Made in Middle Third

Movement to Receive



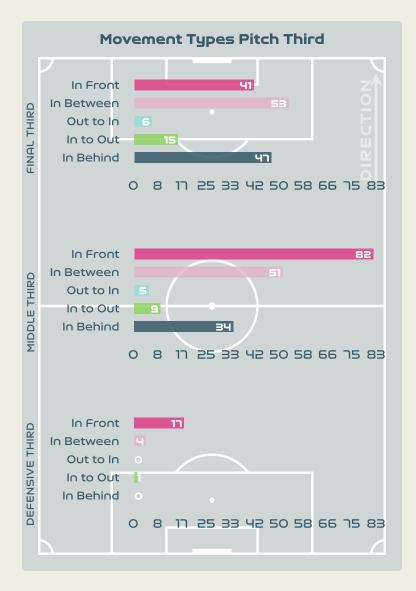
Movement Types by Phase





Top Ranked Players

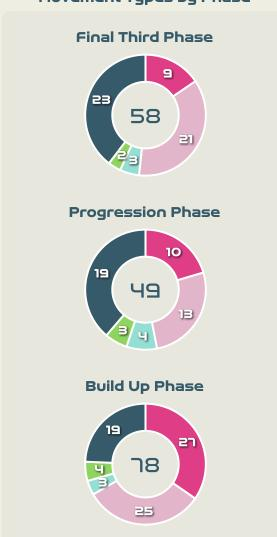
Туре	Player	Movements
In Front	8 STANWAY Georgia	45
In Between	23 RUSSO Alessia	25
Out to In	7 JAMES Lauren	2
In to Out	10 TOONE Ella	8
In Behind	18 KELLY Chloe	27

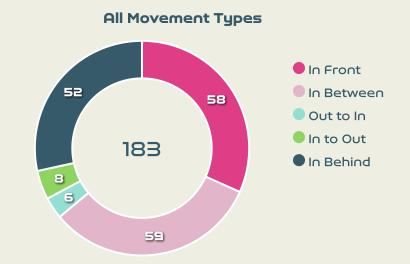


Movement to Receive



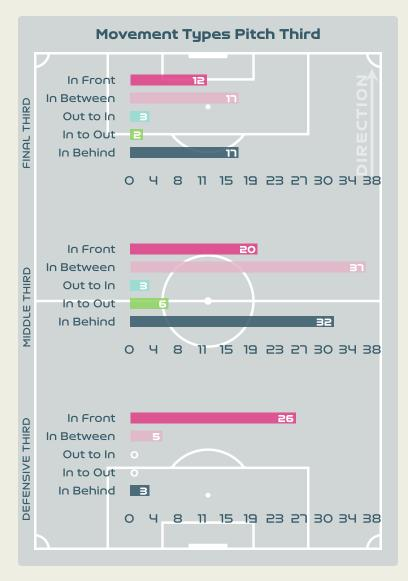
Movement Types by Phase





Top Ranked Players

Туре	Player	Movements
In Front	6 HOLMGAARD Karen	22
In Between	12 KUHL Kathrine	31
Out to In	19 THOMSEN Janni	3
In to Out	12 KUHL Kathrine	2
In Behind	10 HARDER Pernille	15





OUT OF POSSESSION



.

Defensive Actions







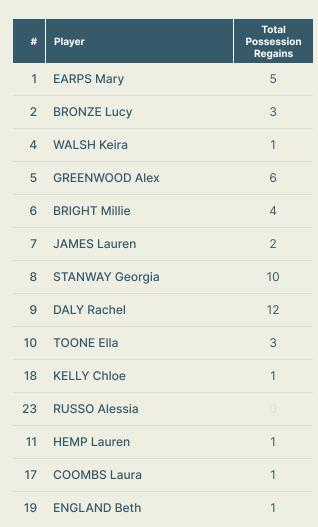




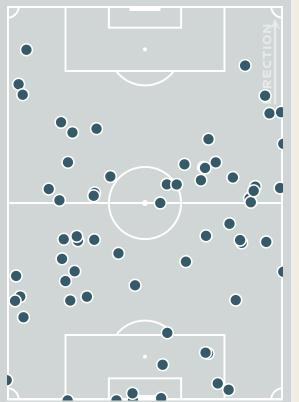


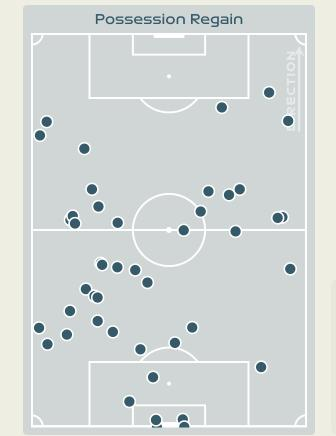












Possession Contests



Most Possession Regains



Defensive Actions

















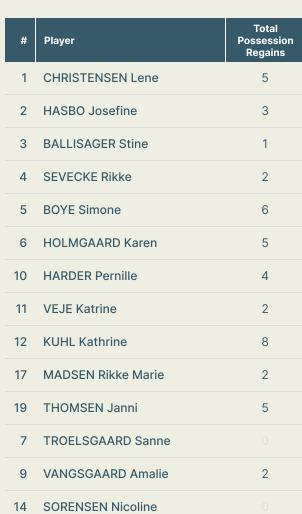
Possession Contests

רצ

Physical Duels

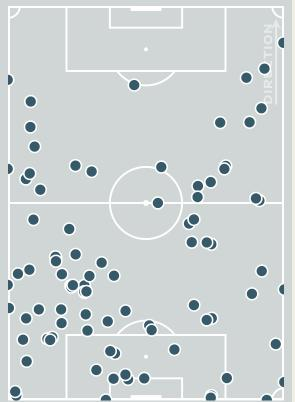
Aerial Duels

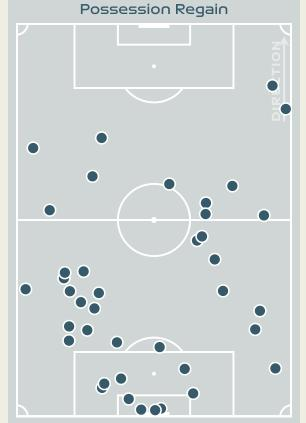
Duels




THOGERSEN Frederikke







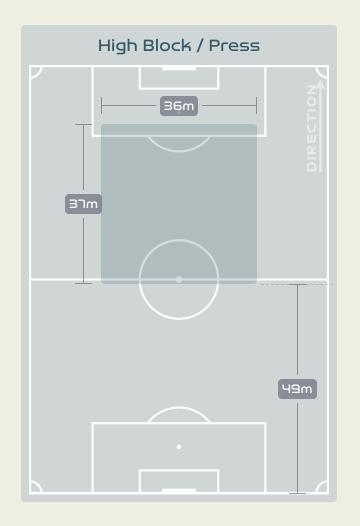


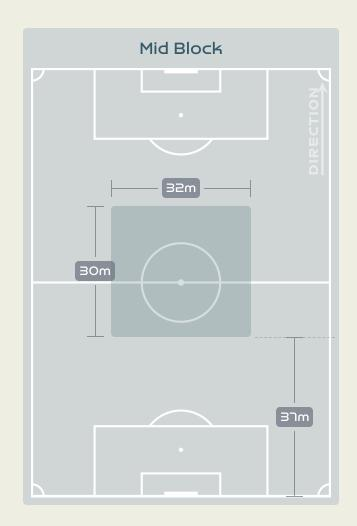
Most Possession Regains

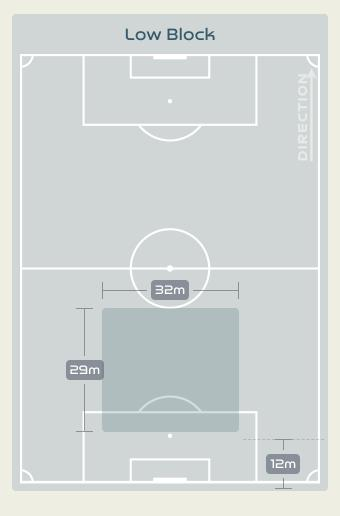
KUHL Kathrine ATTACKING MIDFIELD

Defensive Line Height & Team Length



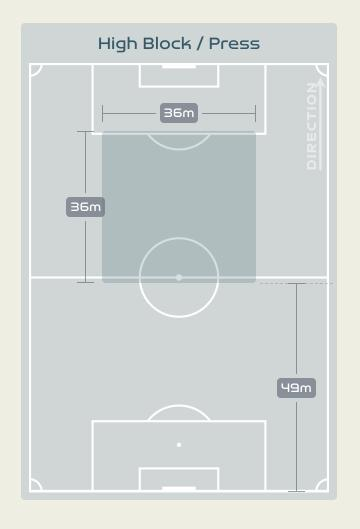


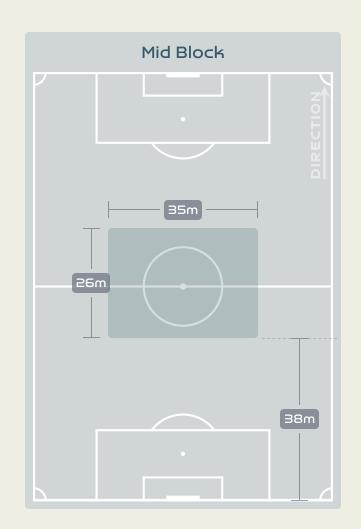


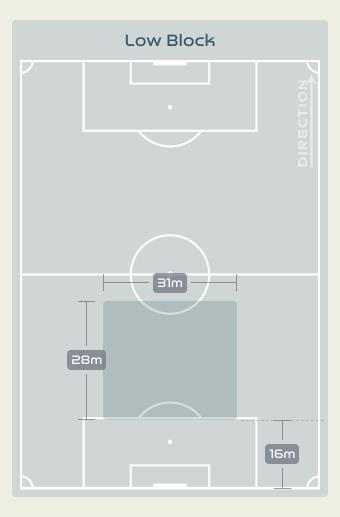


Defensive Line Height & Team Length









Defensive Pressure







136	Total Pressures	305
37	Direct Pressures	75
1.86s	Avg Pressure Duration	1.51s
67	Forced Turnovers	90
7.45s	Ball Recovery Time	13.44s
61	Pushing on into Pressing	139
144	Pushing on	326
12	Pressing Direction Inside	41
75	Pressing Direction Outside	164

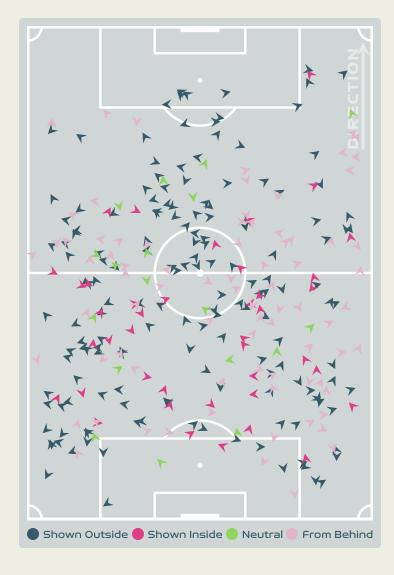
Most Direct
Pressures

BRONZE Lucy
RIGHT BACK

Most Direct
Pressures

1

KUHL Kathrine
ATTACKING MIDFIELD





GOALKEEPING



· · · • • • • • • • • • · · ·

Goalkeeping Involvement



England GK Involvement Timeline







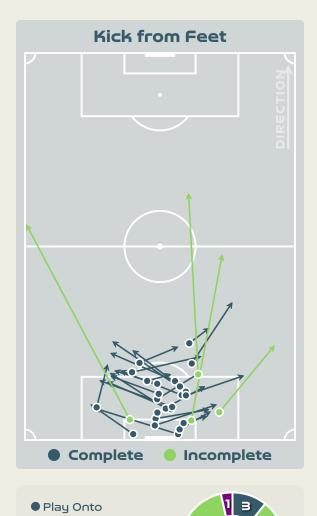
Denmark GK Involvement Timeline





Goalkeeping Distribution





28

24

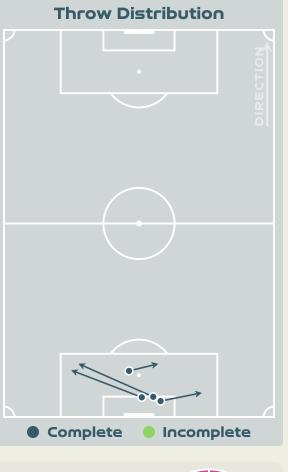
Play Into

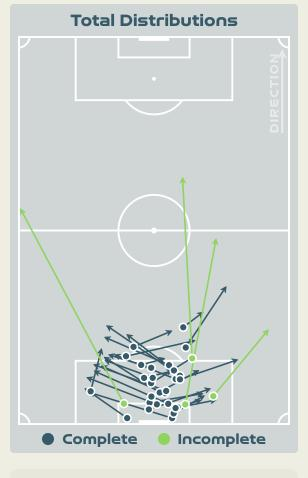
Other

Play Around

Play ThroughPlay Beyond





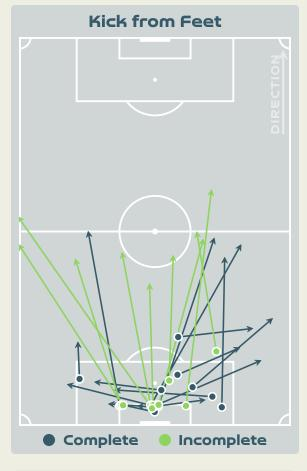


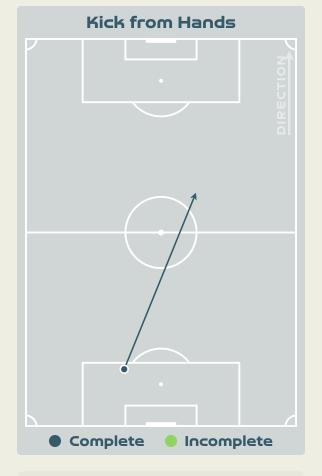


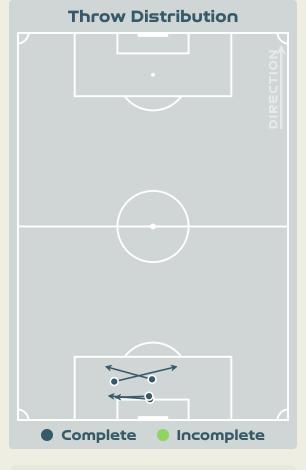


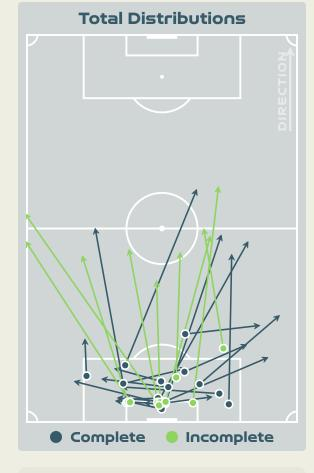
Goalkeeping Distribution













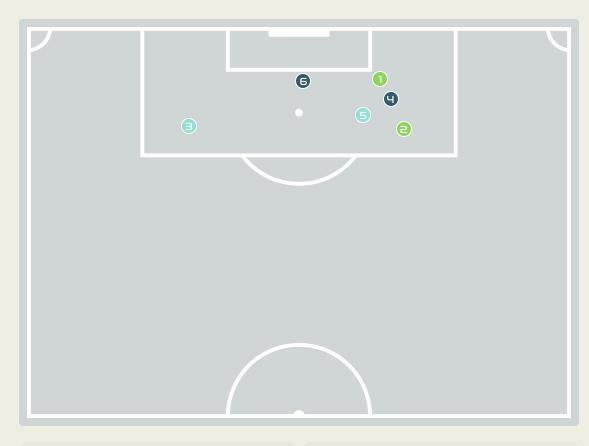




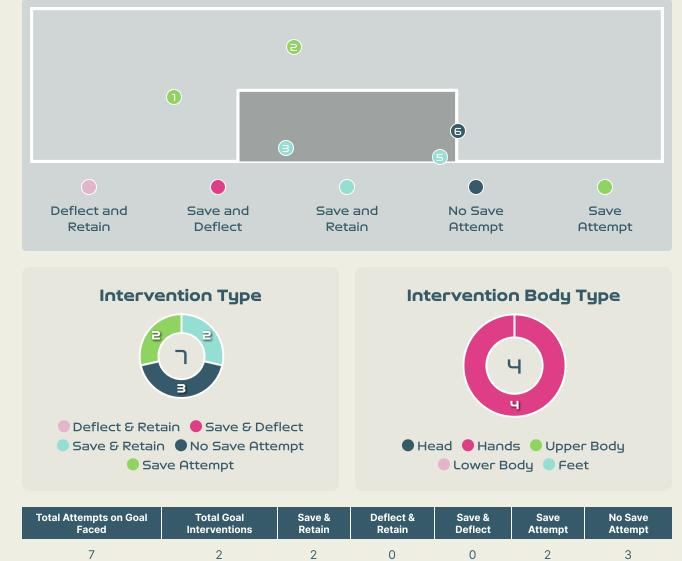


Goal Prevention



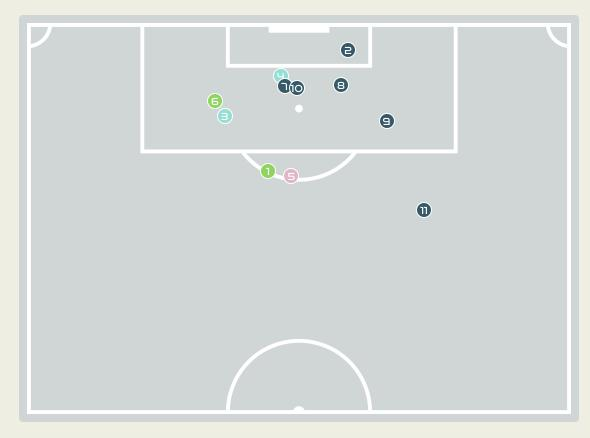




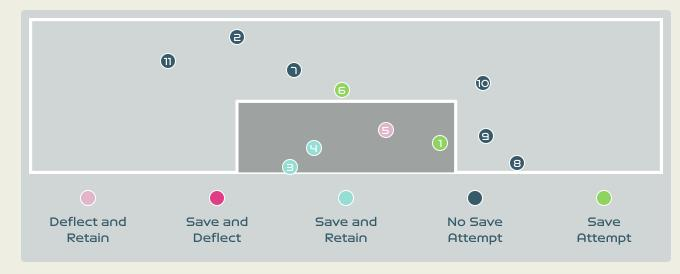


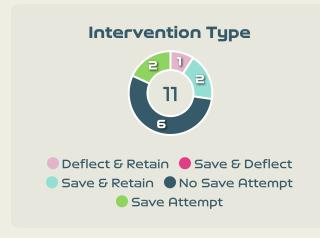
Goal Prevention












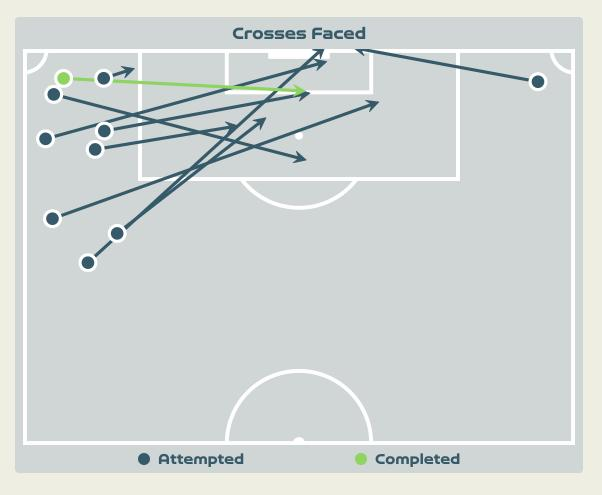


Total Attempts on Goal	Total Goal	Save &	Deflect &	Save &	Save	No Save
Faced	Interventions	Retain	Retain	Deflect	Attempt	Attempt
11	2	2	0	0	2	6

Aerial Control







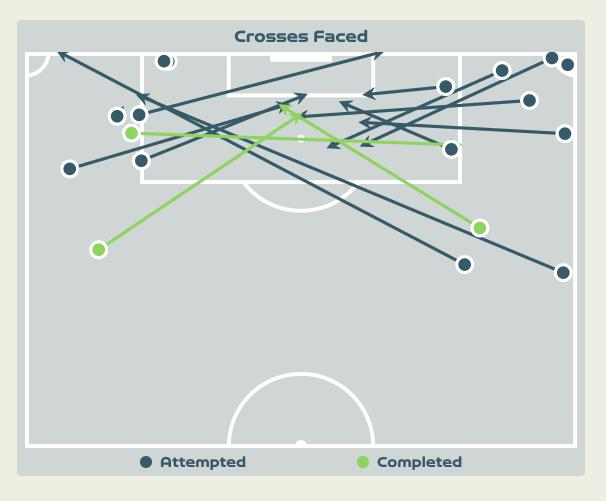
Delivery Types Faced

Total	In Swing	Out Swing	Driven	Lofted	Cutback	Push
12	3			7		2

Aerial Control








Delivery Types Faced

Total	In Swing	Out Swing	Driven	Lofted	Cutback	Push
27	2	4	2	11	5	3



SET PLAYS



Set Plays - Corners



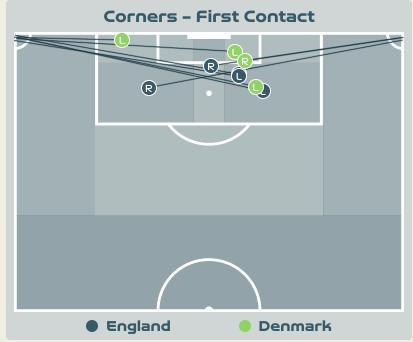












Delivery Type	From Left Side	From Right Side	Total	
Direct to Area	5	3	8	
Short	1		1	
Edge of Penalty Area				

Delivery Style	Total
Inswing	
Outswing	
Driven	2

Free Kicks				
Туре	Total			
Direct	12			
Direct (on target)				
Direct (off target)				
Indirect				

First Contacts on England Crosses





Top 5 Player First Contacts							
Player	Team	Total					
BRONZE Lucy	England	4					
RUSSO Alessia	England	1					
BALLISAGER Stine	Denmark	1					
BOYE Simone	Denmark	1					
HOLMGAARD Karen	Denmark	1					

Set Plays - Corners















Corners - Firs	t Contact
Denmark	England

Delivery Type	From Left Side	From Right Side	Total
Direct to Area	1	1	2
Short			
Edge of Penalty Area			

Delivery Style	Total
Inswing	2
Outswing	
Driven	

Free Kicks				
Туре	Total			
Direct	4			
Direct (on target)				
Direct (off target)				
Indirect	3			

First Contacts on Denmark Crosses






Top 5 Player Fir	st Contacts	
Player	Team	Total
GREENWOOD Alex	England	1



INDIVIDUAL DATA IN POSSESSION



In Possession – Distributions



#	Player	Passes Attempted	Passes Completed	Pass Completion %	Switches of Play	Crosses Attempted	Crosses Completed	Line Breaks Attempted	Line Breaks Completed	Line Break Completion %	Ball Progressions	Take Ons	Step Ins	Attempts at Goal	Goals
1	EARPS Mary	32	28	88%	0	0	0	2	0	0%	0	0	0	0	0
2	BRONZE Lucy	82	66	80%		5	1	25	16	64%	4	1	3	3	
4	WALSH Keira	29	27	93%	1			5	5	100%					
5	GREENWOOD Alex	102	94	92%	1	5	3	22	17	77%	4	1	3		
6	BRIGHT Millie	76	63	83%	1			23	15	65%					
7	JAMES Lauren	44	40	91%		4	1	6	4	66%	2	2		3	1
8	STANWAY Georgia	68	56	82%				13	10	76%	2	2			
9	DALY Rachel	83	72	87%	3	3	1	27	19	70%					
10	TOONE Ella	32	30	94%				4	4	100%	1	1		2	
18	KELLY Chloe	23	17	74%		10	2	5	3	60%	2	1	1	1	
23	RUSSO Alessia	15	13	87%				1			1		1	1	
11	HEMP Lauren	3	3	100%											
17	COOMBS Laura	20	17	85%				6	4	66%					
19	ENGLAND Beth	3	3	100%										1	

In Possession – Offers & Receptions



		Offer movement types						
# Player	Total Offers	In Front	In Between	Out to In	In to Out	In Behind	No Movement	Offers Received
1 EARPS Mary	9						9	5
2 BRONZE Lucy	21	5	3			10	3	6
4 WALSH Keira	39	32	5				2	15
5 GREENWOOD Alex	31	2					29	20
6 BRIGHT Millie	11	1				1	9	6
7 JAMES Lauren	38	8	10	2	4	5	9	19
8 STANWAY Georgia	73	45	19	2	4	1	2	24
9 DALY Rachel	38	19				7	12	15
10 TOONE Ella	58	14	18	2	8	13	3	19
18 KELLY Chloe	40	2	4	2	1	27	4	15
23 RUSSO Alessia	38	2	25	2	2	6	1	9
11 HEMP Lauren	8					5	3	3
17 COOMBS Laura	41	10	15	1	5	4	6	10
19 ENGLAND Beth	12		9		1	2		3

In Possession - Distributions



#	Player	Passes Attempted	Passes Completed	Pass Completion %	Switches of Play	Crosses Attempted	Crosses Completed	Line Breaks Attempted	Line Breaks Completed	Line Break Completion %	Ball Progressions	Take Ons	Step Ins	Attempts at Goal	Goals
1	CHRISTENSEN Lene	30	21	70%	0	0	0	12	6	50%	0	0	0	0	0
2	HASBO Josefine	13	7	54%				4	2	50%					
3	BALLISAGER Stine	23	15	65%				9	3	33%					
4	SEVECKE Rikke	29	15	52%				22	9	40%					
5	BOYE Simone	26	20	77%				14	9	64%	1		1		
6	HOLMGAARD Karen	22	19	86%				10	8	80%	1		1		
10	HARDER Pernille	12	9	75%							1	1		2	
11	VEJE Katrine	35	19	54%	1	4		14	4	28%	1		1		
12	KUHL Kathrine	21	16	76%		1		7	3	42%				1	
17	MADSEN Rikke Marie	16	11	69%	1	2		8	5	62%				1	
19	THOMSEN Janni	19	12	63%		1		8	4	50%	3	2	1	1	
7	TROELSGAARD Sanne	3	2	67%											
9	VANGSGAARD Amalie	4	3	75%				1	1	100%				1	
14	SORENSEN Nicoline	1	1	100%		3	1	1			1	1			
15	THOGERSEN Frederikke	4	2	50%		1									

In Possession - Offers & Receptions



				Offer move	ment types			
# Player	Total Offers	In Front	In Between	Out to In	In to Out	In Behind	No Movement	Offers Received
1 CHRISTENSEN Lene	7						7	2
2 HASBO Josefine	16	6	7		1	1	1	
3 BALLISAGER Stine	10						10	6
4 SEVECKE Rikke	14	3					11	2
5 BOYE Simone	11	2	1				8	4
6 HOLMGAARD Karen	32	22	5	1		2	2	8
10 HARDER Pernille	23		6		1	15	1	4
11 VEJE Katrine	19	8				1	10	6
12 KUHL Kathrine	54	12	31		2	4	5	7
17 MADSEN Rikke Marie	14	2	1		1	6	4	4
19 THOMSEN Janni	21	1		3	1	13	3	7
7 TROELSGAARD Sanne	2	1	1					1
9 VANGSGAARD Amalie	10	1	3			5	1	1
14 SORENSEN Nicoline	8		2	1	1	3	1	2
15 THOGERSEN Frederikke	9		2	1	1	2	3	1



INDIVIDUAL DATA OUT OF POSSESSION



Out of Possession



#	Player	Tackles Made / Won	Blocks	Interceptions	Pressing Direct	Pressing Indirect	Duels Won - Aerial	Duels Won - Physical	Possession Contests won	Clearances	Loose Ball Receptions	Pushing On	Pushing On into Pressing	Possession Regains	Possession Interrupted
1	EARPS Mary	0 / 0	0	0	0	0	0	0	0	0	2	0	0	5	0
2	BRONZE Lucy	3 / 0	4		8	7	3		4	1	13	15	6	3	2
4	WALSH Keira	2 / 0	2		1	2				1	3	7	1	1	2
5	GREENWOOD Alex	1/1	1	1	1	2	4		4	8	4	7	3	6	6
6	BRIGHT Millie		2		1		1		2	6	11	2	1	4	5
7	JAMES Lauren	2 / 1	3		2	9		1	2	1	5	13	4	2	2
8	STANWAY Georgia	3 / 1	5	1	3	5	4		5	3	9	5		10	2
9	DALY Rachel	4 / 2	1		5	2	3		3	9	12	14	5	12	8
10	TOONE Ella	1/0	1		3	11	1		2	1	4	9	5	3	
18	KELLY Chloe	2 / 0			6	20			1	1	5	20	15	1	3
23	RUSSO Alessia		1			18	1		1		4	24	8		
11	HEMP Lauren	1/0	2		1	4				2		3	3	1	2
17	COOMBS Laura	1/0	2		5	11			1	3	1	22	7	1	4
19	ENGLAND Beth			1	1	8						3	3	1	


Out of Possession



#	Player	Tackles Made / Won	Blocks	Interceptions	Pressing Direct	Pressing Indirect	Duels Won - Aerial	Duels Won - Physical	Possession Contests won	Clearances	Loose Ball Receptions	Pushing On	Pushing On into Pressing	Possession Regains	Possession Interrupted
1	CHRISTENSEN Lene	0 / 0	0	0	0	0	0	0	0	0	2	0	0	5	0
2	HASBO Josefine	5 / 0	3	1	6	29	1		1	4	7	43	16	3	5
3	BALLISAGER Stine	2 / 0	1		6	5	2		2	7	6	11	8	1	4
4	SEVECKE Rikke	3 / 1	2	1	5	13	1		1	2	5	23	6	2	2
5	BOYE Simone	2 / 0	3	2	1	6	3		4	8	5	9	4	6	5
6	HOLMGAARD Karen	4/2	5	2	10	25	5		5	3	7	55	12	5	9
10	HARDER Pernille	1/0	4		3	38	4		5	1	3	23	13	4	1
11	VEJE Katrine	3 / 1	4	1	4	12				4	4	26	12	2	4
12	KUHL Kathrine	7 / 2	3		14	38		1	3	3	7	70	28	8	2
17	MADSEN Rikke Marie	4 / 0	3	1	11	17					9	22	16	2	3
19	THOMSEN Janni	8/3	2	1	9	24	1		1	3	2	19	10	5	6
7	TROELSGAARD Sanne											4			
9	VANGSGAARD Amalie	2 / 0	1		4	11	1		1			10	5	2	
14	SORENSEN Nicoline				1	2					2	3	3		
15	THOGERSEN Frederikke				1	7					2	8	6		



INDIVIDUAL DATA PHYSICAL



Physical Data



#	Player	Total Distance (m)	Zone 1: 0-7 km/h (m)	Zone 2: 7-13km/h (m)	Zone 3: 13-19km/h (m)	Zone 4: 19-23km/h (m)	Zone 5: 23+ km/h (m)	High Speed Runs (Zone 4)	Sprints (Zone 5)	Top Speed (km/h)
1	EARPS Mary	4570.6	3989.7	518.8	62.2					18.3
2	BRONZE Lucy	9779.7	3710.4	2963.2	2124.1	710.0	271.9	176.0	53.0	29.2
4	WALSH Keira	3625.3	1314.2	1289.5	784.5	208.5	28.6	67.0	11.0	25.0
5	GREENWOOD Alex	8754.7	3230.5	3066.8	2151.0	236.4	70.0	171.0	23.0	28.7
6	BRIGHT Millie	9192.1	3792.6	3287.1	1745.6	335.5	32.2	158.0	29.0	26.5
7	JAMES Lauren	9594.8	3780.4	3322.7	1872.0	448.1	171.7	156.0	43.0	27.4
8	STANWAY Georgia	10055.8	3698.5	3789.0	2292.7	249.4	26.1	168.0	20.0	26.8
9	DALY Rachel	9969.0	3918.8	3267.8	2084.5	394.8	303.1	180.0	41.0	30.3
10	TOONE Ella	8412.4	2882.9	2993.1	1925.6	481.2	130.4	168.0	36.0	26.9
18	KELLY Chloe	9481.5	3746.1	3164.0	1666.8	587.9	317.6	146.0	48.0	28.1
23	RUSSO Alessia	9026.5	3034.7	2985.1	2484.1	426.1	95.7	192.0	40.0	26.0
11	HEMP Lauren	1934.2	597.7	704.8	421.5	123.2	87.0	41.0	13.0	27.6
17	COOMBS Laura	6861.9	2176.6	2610.3	1667.4	339.7	68.6	134.0	29.0	29.8
19	ENGLAND Beth	2002.6	599.0	766.4	456.2	152.6	28.2	35.0	11.0	26.3

Physical Data



#	Player	Total Distance (m)	Zone 1: 0-7 km/h (m)	Zone 2: 7-13km/h (m)	Zone 3: 13-19km/h (m)	Zone 4: 19-23km/h (m)	Zone 5: 23+ km/h (m)	High Speed Runs (Zone 4)	Sprints (Zone 5)	Top Speed (km/h)
1	CHRISTENSEN Lene	4306.0	3053.4	954.2	287.2	11.2		32.0	1.0	22.2
2	HASBO Josefine	8435.8	2246.4	3313.6	2513.9	317.2	44.7	201.0	25.0	29.8
3	BALLISAGER Stine	7617.3	2733.9	3207.7	1339.9	273.5	62.5	113.0	24.0	27.4
4	SEVECKE Rikke	9937.3	3546.6	3877.6	2078.9	357.7	76.5	176.0	30.0	25.5
5	BOYE Simone	8987.6	3274.2	3722.7	1621.4	271.4	98.0	128.0	24.0	28.7
6	HOLMGAARD Karen	9951.7	3319.9	3719.0	2466.0	298.6	148.3	209.0	30.0	29.4
10	HARDER Pernille	10197.9	4123.0	3130.7	2227.2	554.8	162.1	189.0	49.0	26.8
11	VEJE Katrine	10430.6	3361.8	4312.0	1914.0	679.0	162.7	160.0	49.0	28.2
12	KUHL Kathrine	11011.6	3541.3	4366.1	2323.4	572.6	207.0	190.0	53.0	27.9
17	MADSEN Rikke Marie	9506.3	2643.7	3851.0	2029.6	662.6	319.4	187.0	57.0	31.4
19	THOMSEN Janni	10747.3	3697.1	3880.8	2400.9	404.1	364.3	200.0	46.0	30.9
7	TROELSGAARD Sanne	782.4	295.0	250.9	203.5	27.5	5.6	15.0	3.0	23.2
9	VANGSGAARD Amalie	2777.4	855.2	868.5	759.1	239.1	55.3	62.0	19.0	27.4
14	SORENSEN Nicoline	2218.8	645.7	821.9	585.6	117.4	48.6	44.0	12.0	28.0
15	THOGERSEN Frederikke	2115.4	617.7	839.8	490.6	90.1	77.2	43.0	9.0	29.0



•



. 👛