





Australia 1 - O Republic of Ireland

Group B - Match 2 20 July 2023 20:00 Kick Off Stadium Australia

POST MATCH SUMMARY REPORT

Match Summary - Teams

Australia

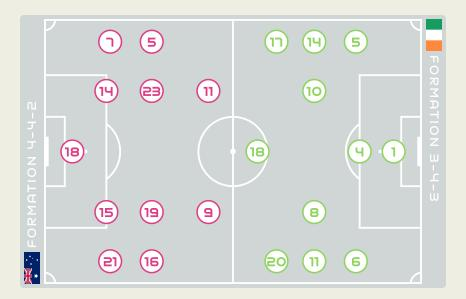
STARTING

- 18 GK ARNOLD Mackenzie
- S FW VINE Cortnee ↓ 15'
- 🚫 기 DF CATLEY Steph (C) 😥 **52'**
- 9 FW FOORD Caitlin
- 11 FW FOWLER Mary + 85'
- (2) 14 DE KENNEDY Alanna
- (2) 15 DF HUNT Clare
- 16 FW RASO Hayley
-) 19 MF GORRY Katrina
- 21 DF CARPENTER Ellie
- 23 MF COONEY-CROSS Kyra

SUBSTITUTES

- 1 GK WILLIAMS Lydia
- 2 12 GK MICAH Teagan
- 2 DF NEVIN Courtney
- 3 DF LUIK Aivi
- - 6 MF WHEELER Clare
- 8 MF CHIDIAC Alex
- 2 10 MF VAN EGMOND Emily 15'
- 13 MF YALLOP Tameka
- (2) 17 FW SIMON Kyah
- 20 FW KERR Sam
- 22 DF GRANT Charlotte





Distribution in the Final Third



Republic of Ireland



STARTING

- BROSNAN Courtney GK 1
 - QUINN Louise DF 4
 - FAHEY Niamh DF 5
- CONNOLLY Megan MF 6
- LITTLEJOHN Ruesha MF 8
- 0511111100ND--!-- M5 10 (6)
- **41'** OSULLIVAN Denise MF 10
 - (C) McCABE Katie MF 11 (2)
 - PAYNE Heather FW 14 (2)
- **↓ 63'** FARRELLY Sinead MF 17 (9
 - ▶ 87'
 CARUSA Kyra
 FW
 18
 - ↓ 63'
 SHEVA Marissa
 MF
 20

SUBSTITUTES

- MOLONEY Grace GK 16 (2)
 WALSH Megan GK 23 (2)
- ----- (
- ORIORDAN Claire DF 2
- MUSTAKI Chloe MF 3
- CALDWELL Diane DF 7
- BARRETT Amber FW 9
 - AGG Lily MF 12 (
- OGORMAN Aine DF 13
- ↑ 63' QUINN Lucy MF 15 (
- ↑ 63' LARKIN Abbie FW 19
 - GRANT Ciara MF 21 (
- 🕇 87' ATKINSON Isibeal MF 22 (

Match Summary - Key Statistics

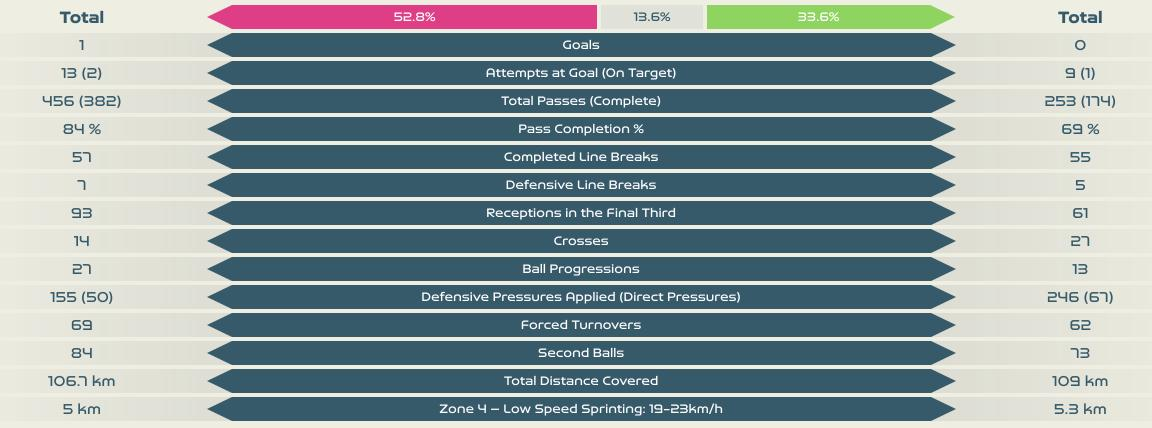




Republic of Ireland



Possession



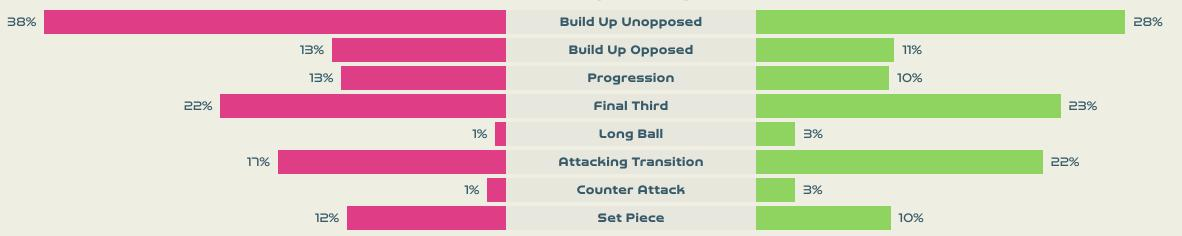


Phases of Play

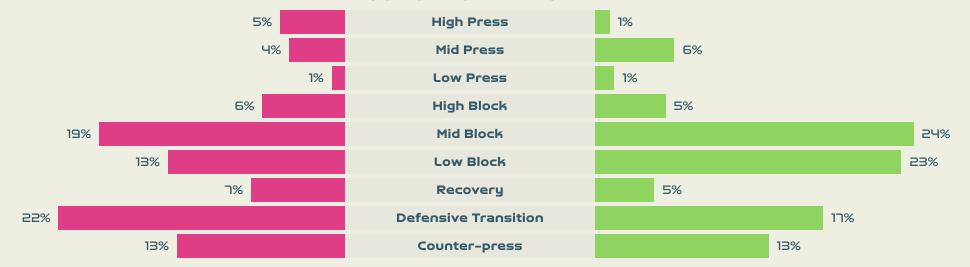




IN POSSESSION



OUT OF POSSESSION





IN POSSESSION

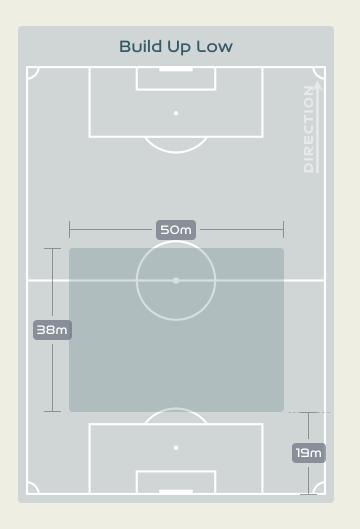


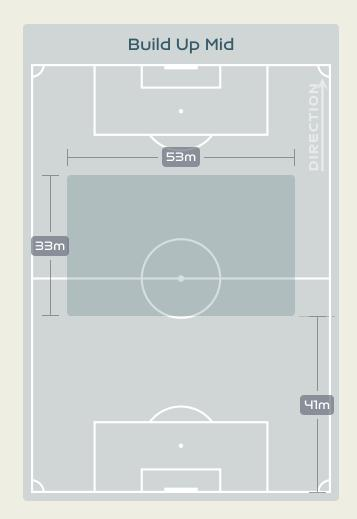


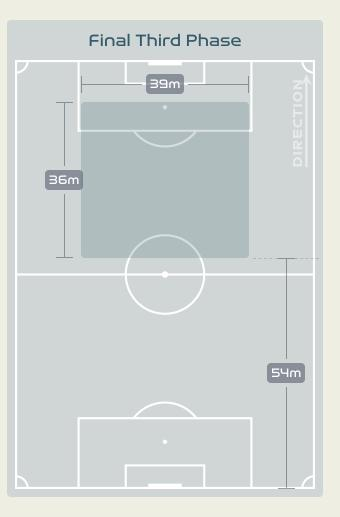
Australia v Republic of Ireland

In Possession Line Height & Team Length



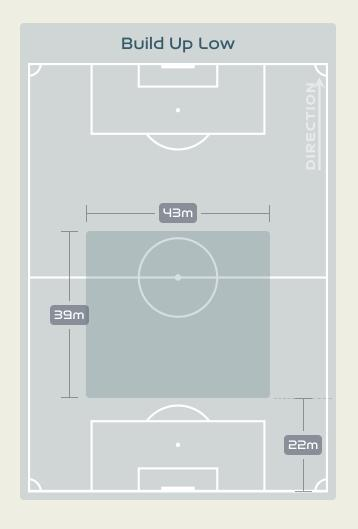


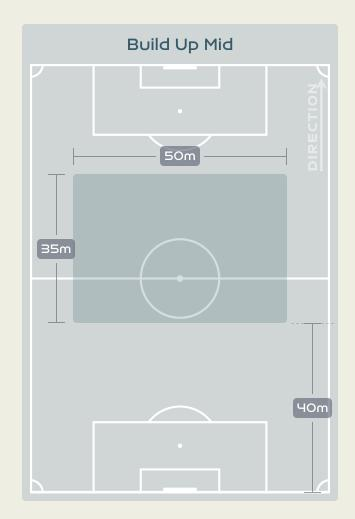




In Possession Line Height & Team Length

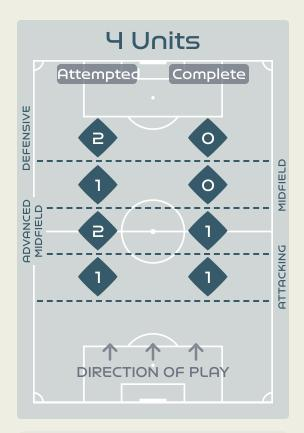












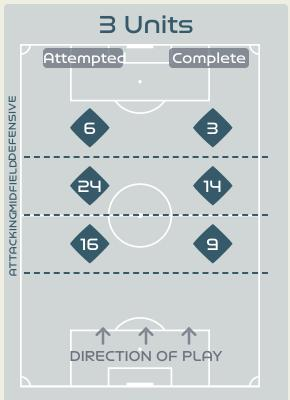
Attempted Line Breaks 6
Inside Shape 5
Outside Shape 1

Attempted Line Breaks
102

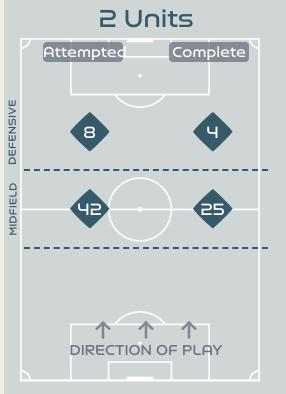






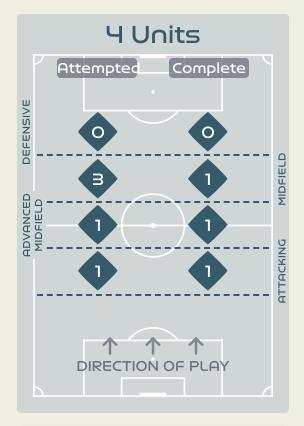






Attempted Line Breaks 50
Inside Shape 29
Outside Shape 21





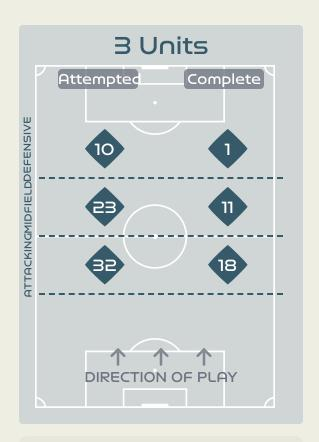
Attempted Line Breaks 5
Inside Shape 5
Outside Shape 0

103

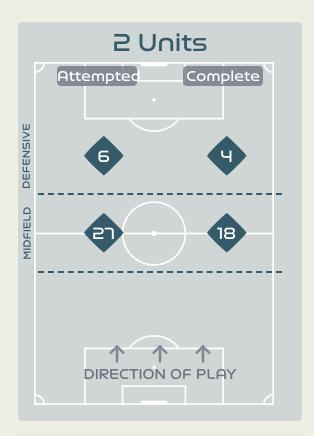








Attempted Line Breaks 65
Inside Shape 46
Outside Shape 19



Attempted Line Breaks 33
Inside Shape 21
Outside Shape 12



						4 Units			3 Units		21	Inits	Direction			Distribution Type			
#	Player	Line Breaks Attempted			Attacking Line	Attacking Midfield Line	Midfield Line	Defensive Line	Attacking Line	Midfield Line	Defensive Line	Midfield Line	Defensive Line	Through	Around	Over	Pass	Cross	Ball Progression
18	ARNOLD Mackenzie	6	2	33%					Ч	1		1				6	6		
5	VINE Cortnee	2	1	50%						1		1		1		1	1		1
٦	CATLEY Steph	12	6	50%					1	Ч		6	1		5	٦	9	2	1
9	FOORD Caitlin	Ч	2	50%							1	2	1	Ч			3		1
11	FOWLER Mary	٦	6	85%						3	2	2		Ч	3		٦		
14	KENNEDY Alanna	13	10	76%			1		2	3		٦		3	3	٦	13		
15	HUNT Clare	8	Ч	50%	1				1	1		3	2	1	2	5	8		
16	RASO Hayley	Ч	2	50%						1		2	1	2	1	1	Ч		
19	GORRY Katrina	15	6	40%		1		1	3	2	1	٦		5	5	5	14	1	
21	CARPENTER Ellie	14	8	57%					5	5		3	1		٦	٦	13		1
23	COONEY-CROSS Kyra	13	8	61%				1		2	1	8	1	3	1	9	13		
Ч	POLKINGHORNE Clare																		
10	VAN EGMOND Emily	Ч	2	50%		1				1	1		1	2		2	Ч		



						4 Units		3 Units		2 Units		Direction		Distribution Type					
#	Player	Line Breaks Attempted	Line Breaks Completed	Completion	Attacking Line	Attacking Midfield Line	Midfield Line	Defensive Line	Attacking Line	Midfield Line	Defensive Line	Midfield Line	Defensive Line	Through	Around	Over	Pass	Cross	Ball Progression
1	BROSNAN Courtney	14	٦	50%			1		11			2			1	13	14		
Ч	QUINN Louise	5							1		1				1	1	2		
5	FAHEY Niamh	11	٦	63%					3	5	1	2		2	3	6	11		
6	CONNOLLY Megan	15	٦	46%	1				6	3	1	Ч		5	1	9	13	2	
8	LITTLEJOHN Ruesha	Ч	Ч	100%		1			2			1		2	1	1	Ч		
10	OSULLIVAN Denise	5	Ч	80%						2	1	2		3	1	1	5		
11	McCABE Katie	21	12	57%			1		1	6	1	11	1	1	3	רו	19	2	
14	PAYNE Heather	13	5	38%					5	3	1	2	5	1	Ч	8	9	2	2
רו	FARRELLY Sinead	3	2	66%					1		1	1		2	1		3		
18	CARUSA Kyra	2								1	1			2			2		
20	SHEVA Marissa	1	1	100%					1							1	1		
15	QUINN Lucy	Ч	3	ר5%						1	1		5	3	1		Ч		
19	LARKIN Abbie	5	2	40%			1			1	1	2		1	2	2	3	1	1
55	ATKINSON Isibeal	3	1	33%					1	1			1		1	2	3		

Passing Networks



#	Passes From ↓ to →	ARNOLD Mackenzie	VINE Cortnee	CATLEY Steph	FOORD Caitlin	FOWLER Mary	KENNEDY Alanna	HUNT Clare	RASO Hayley	GORRY Katrina	CARPENTER Ellie	COONEY- CROSS Kyra		VAN EGMOND Emily
18	ARNOLD Mackenzie		0	1	0	0	9	٦	0	0	3	1	0	0
5	VINE Cortnee			2	3	3				3		2		
٦	CATLEY Steph		3		m	2	9	2	1	3		5		
9	FOORD Caitlin		1	1		5	1		1	1		1		
11	FOWLER Mary		Ч	Ч			1	1	2	Ч	2	1		
14	KENNEDY Alanna	Ч	3	9	2	1		בר	3	9	1	18		1
15	HUNT Clare	5	1	1	1	2	28		2	12	11	3	1	
16	RASO Hayley		1	1	1	1		Ч		1	2	3		1
19	GORRY Katrina		2	3	2	1	8	6	2		12	3		2
21	CARPENTER Ellie		2	1		2	3	Ч	5	5		2		
23	COONEY-CROSS Kyra		Ч	Ч	2	3	11	3	2	6	Ч		0	1
Ч	POLKINGHORNE Clare						1					0		0
10	VAN EGMOND Emily			1	1		2	2			1	1	0	

Top 5 Pl	ayer to Player Pa	ssers
Player	Passed To	% of Total Team Passes
HUNT Clare	KENNEDY Alanna	%ר.ר
KENNEDY Alanna	HUNT Clare	ר.4%
KENNEDY Alanna	COONEY– CROSS Kyra	5%
HUNT Clare	GORRY Katrina	3.3%
GORRY Katrina	CARPENTER Ellie	3.3%

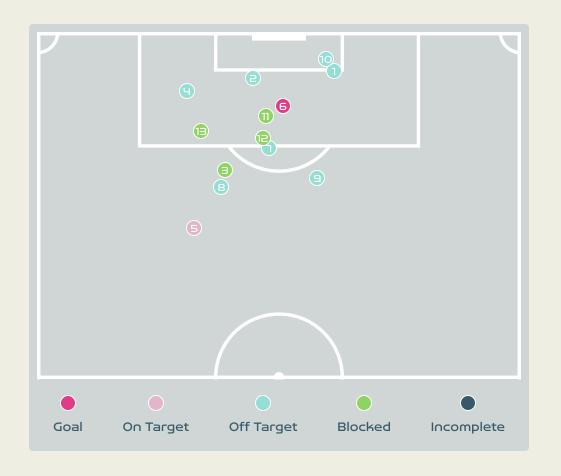
Passing Networks

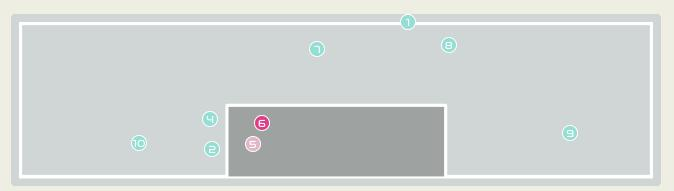


#	Passes From \downarrow to $ ightarrow$	BROSNAN Courtney	QUINN Louise	FAHEY Niamh	CONNOLLY Megan	LITTLEJOHN Ruesha	OSULLIVAN Denise	McCABE Katie	PAYNE Heather	FARRELLY Sinead	CARUSA Kyra	SHEVA Marissa	QUINN Lucy	LARKIN Abbie	ATKINSON Isibeal
1	BROSNAN Courtney			Ч	6	1		1	1	1					
Ч	QUINN Louise	0		Ч	2			1					1		
5	FAHEY Niamh	٦	2		1	2	3		Ч		2		1		
6	CONNOLLY Megan	1	2	2		2	2	5	1			1			1
8	LITTLEJOHN Ruesha		1	2	2		1	3	2			1	1		
10	OSULLIVAN Denise		1	Ч	3	1		2	5	Ч	2		1	2	
11	McCABE Katie				3	2	3		2		1	2		1	
14	PAYNE Heather						3	1		3	1				
רו	FARRELLY Sinead			2			3	2	6		0				
18	CARUSA Kyra		1		1		1		1	1		1			
20	SHEVA Marissa					1	1	1					0		
15	QUINN Lucy					2	1					0		1	
19	LARKIN Abbie							2	1				1		0
55	ATKINSON Isibeal				2										

Top 5 Playe	er to Player Pas	sers
Player	Passed To	% of Total Team Passes
FAHEY Niamh	BROSNAN Courtney	4.6%
BROSNAN Courtney	CONNOLLY Megan	3.9%
FARRELLY Sinead	PAYNE Heather	3.9%
CONNOLLY Megan	McCABE Katie	3.3%
OSULLIVAN Denise	PAYNE Heather	3.3%



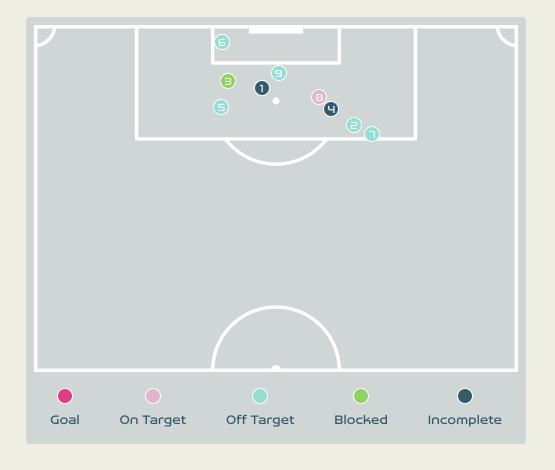





Key	Outcome	Shots
•	Goals	1
	On Target	1
	Off Target	٦
•	Blocked	Ч
•	Incomplete	0



Time	Player	Outcome	Body Part	Delivery Type
16	15 HUNT Clare	Off Target	Head	Corner
27	16 RASO Hayley	Off Target	Head	Corner
34	9 FOORD Caitlin	Incomplete - Blocked	Right Foot	Ball Progression
35	9 FOORD Caitlin	Off Target	Left Foot	Pass
50	19 GORRY Katrina	On Target - Saved	Right Foot	Pass
51	☐ CATLEY Steph	On Target - Goal	Left Foot	Penalty
52	11 FOWLER Mary	Off Target	Left Foot	Loose Ball
60	19 GORRY Katrina	Off Target	Right Foot	Loose Ball
67	19 GORRY Katrina	Deflected Off Target - Defensive Event	Right Foot	Ball Progression
67	9 FOORD Caitlin	Off Target	Head	Corner
81	19 GORRY Katrina	Incomplete - Blocked	Right Foot	Pass
81	9 FOORD Caitlin	Incomplete - Blocked	Left Foot	Cross
81	23COONEY-CROSS Kyra	Incomplete - Blocked	Right Foot	Pass





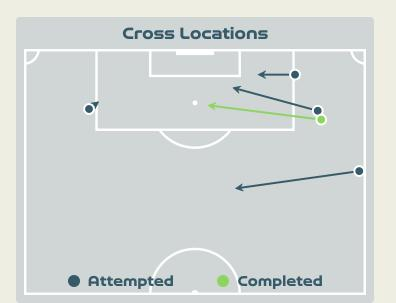
Key	Outcome	Shots
•	Goals	0
	On Target	1
	Off Target	5
•	Blocked	1
•	Incomplete	2

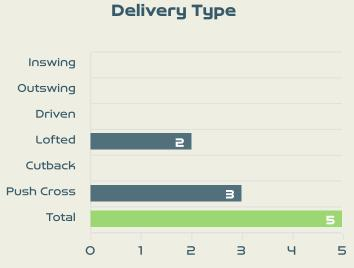




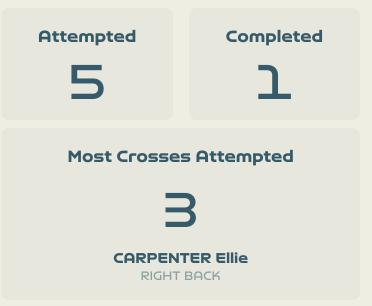
Time	Player	Outcome	Body Part	Delivery Type
30	18 CARUSA Kyra	Incomplete - Referee Event	Head	Cross
73	10 OSULLIVAN Denise	Off Target	Right Foot	Loose Ball
76	18 CARUSA Kyra	Incomplete - Blocked	Right Foot	Other
76	14 PAYNE Heather	Incomplete - Player On Ball Error	Left Foot	Loose Ball
90	6 CONNOLLY Megan	Deflected Off Target – Defensive Event	Right Foot	Freekick
91	8 LITTLEJOHN Ruesha	Off Target	Head	Corner
92	19 LARKIN Abbie	Off Target	Right Foot	Loose Ball
96	11 McCABE Katie	On Target - Saved	Right Foot	Pass
96	4 QUINN Louise	Off Target	Head	Other

Crosses (Open Play)





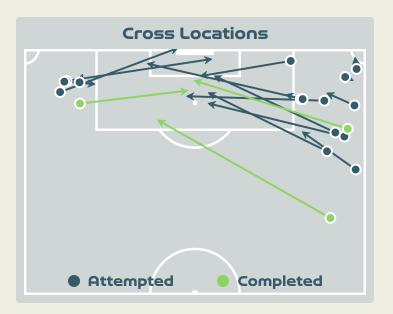


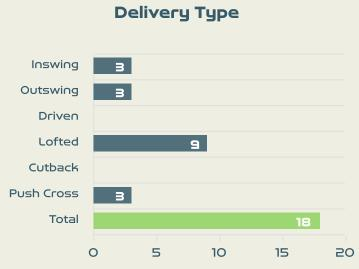




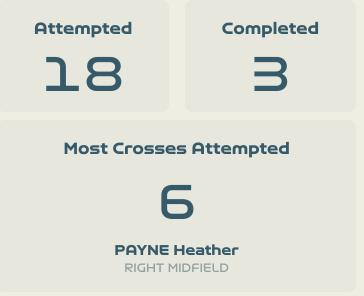
#	Player	Inswing	Outswing	Driven	Lofted	Cutback	Push Cross	To Atten
18	ARNOLD Mackenzie	0	0	0	0	0	0	C
5	VINE Cortnee						1	
٦	CATLEY Steph							C
9	FOORD Caitlin				1			
11	FOWLER Mary							C
14	KENNEDY Alanna							C
15	HUNT Clare							C
16	RASO Hayley							C
19	GORRY Katrina							C
21	CARPENTER Ellie				1		2	≡
23	COONEY-CROSS Kyra							C
Ч	POLKINGHORNE Clare							C
10	VAN EGMOND Emily							

Crosses (Open Play)











#	Player	Inswing	Outswing	Driven	Lofted	Cutback	Push Cross	Tota Attem _l
1	BROSNAN Courtney							0
Ч	QUINN Louise							0
5	FAHEY Niamh							0
6	CONNOLLY Megan							0
8	LITTLEJOHN Ruesha				1			1
10	OSULLIVAN Denise				2			2
11	McCABE Katie	2						2
14	PAYNE Heather		2		Ч			6
רו	FARRELLY Sinead							0
18	CARUSA Kyra							0
20	SHEVA Marissa	1			1		1	Э
15	QUINN Lucy						1	1
19	LARKIN Abbie		1		1		1	Э
55	ATKINSON Isibeal							0

Offering to Receive



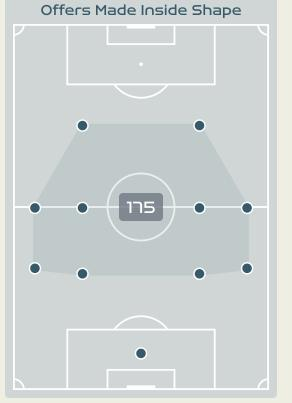


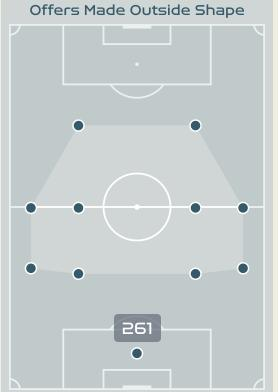












#	Player	Offers Made	Offers Received	% Made & Received
18	ARNOLD Mackenzie	16	٦	43.8%
5	VINE Cortnee	21	9	42.9%
٦	CATLEY Steph	23	10	43.5%
9	FOORD Caitlin	57	15	26.3%
11	FOWLER Mary	34	12	35.3%
14	KENNEDY Alanna	16	11	68.8%
15	HUNT Clare	61	36	59%
16	RASO Hayley	31	٦	22.6%
19	GORRY Katrina	57	55	38.6%
21	CARPENTER Ellie	58	15	25.9%
23	COONEY-CROSS Kyra	55	24	43.6%
Ч	POLKINGHORNE Clare	1	1	100%
10	VAN EGMOND Emily	6	1	16.7%



194

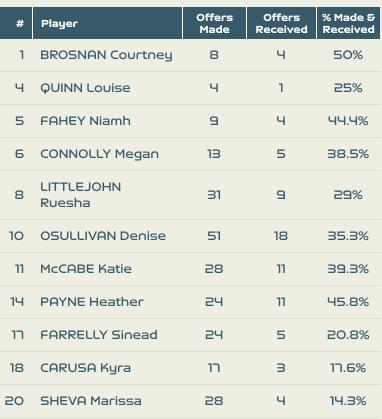
Offers Made in Middle Third

Offering to Receive









12

16

0

Ч

Ч

0

33.3%

25%

0%

Republic of

QUINN Lucy

LARKIN Abbie

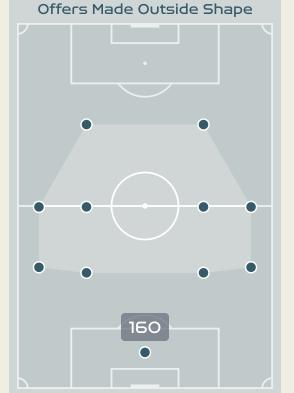
ATKINSON Isibeal

Ireland

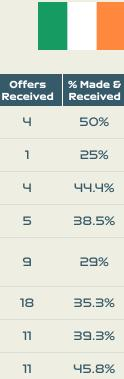








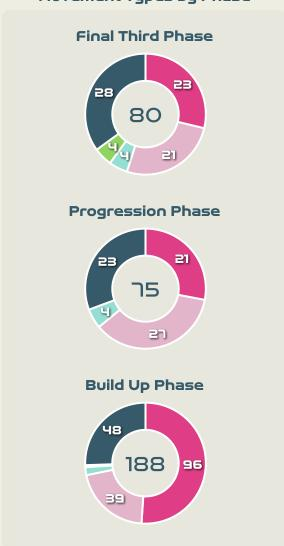


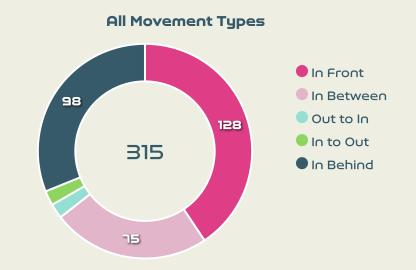


Movement to Receive



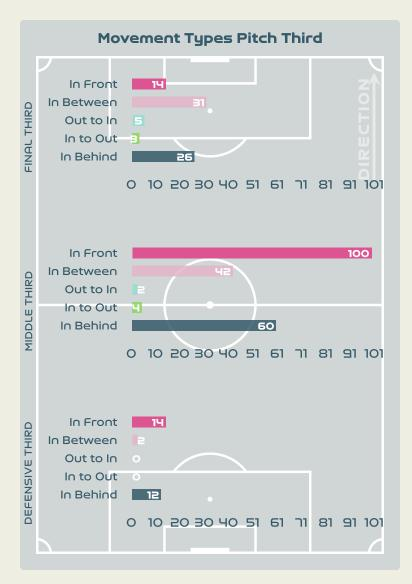
Movement Types by Phase





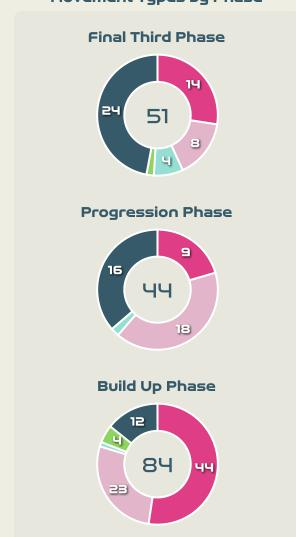
Top Ranked Players

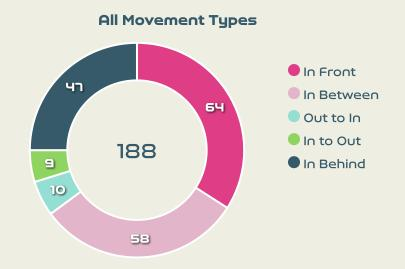
Туре	Player	Movements
In Front	19 GORRY Katrina	Ч1
In Between	9 FOORD Caitlin	25
Out to In	9 FOORD Caitlin	3
In to Out	11 FOWLER Mary	3
In Behind	15 HUNT Clare	31



Movement to Receive

Movement Types by Phase

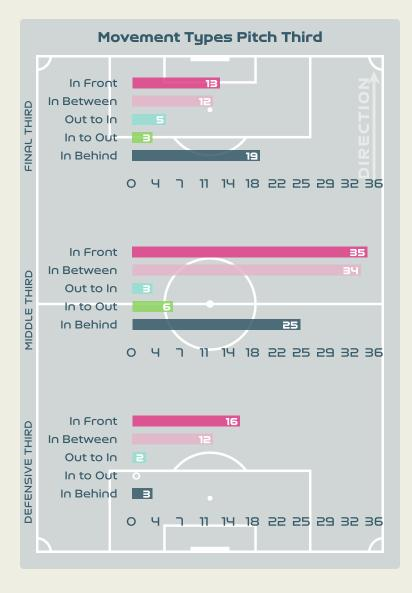




Top Ranked Players

Туре	Player	Movements
In Front	8 LITTLEJOHN Ruesha	50
In Between	10 OSULLIVAN Denise	23
Out to In	10 OSULLIVAN Denise	Ч
In to Out	2CSHEVA Marissa	3
In Behind	18 CARUSA Kyra	9







OUT OF POSSESSION





Australia v Republic of Ireland

Defensive Actions



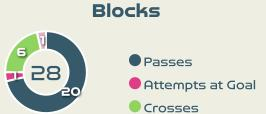












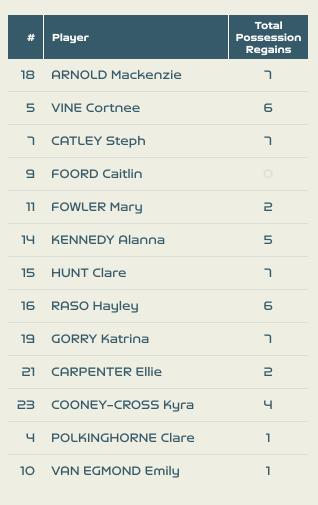
Possession Contests

65

Physical Duels

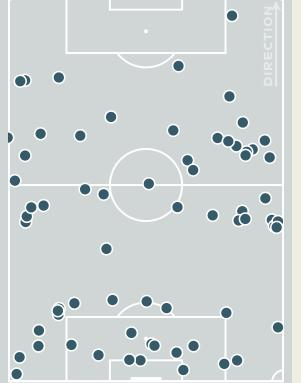
• Aerial Duels

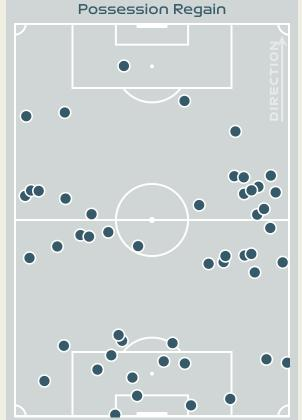
Duels






Forced Turnovers







Most Possession Regains
7
ARNOLD Mackenzie
GOALKEEPER

Defensive Actions











Republic of Ireland



Total

Possession Regains

2

Ч

П

2

2

٦

5

3

3

2

2

2

Blocks





Possession Contests





Duels

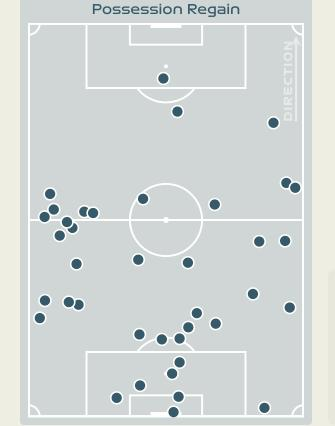
Ч	QUINN Louise
5	FAHEY Niamh
6	CONNOLLY Megan
8	LITTLEJOHN Ruesha
10	OSULLIVAN Denise
11	McCABE Katie
14	PAYNE Heather
רו	FARRELLY Sinead
18	CARUSA Kyra
50	SHEVA Marissa
15	QUINN Lucy
19	LARKIN Abbie

Player

BROSNAN Courtney

ATKINSON Isibeal

F	orced Turnovers	
	•	ECTION
•		• PIE
	•	• •
		•

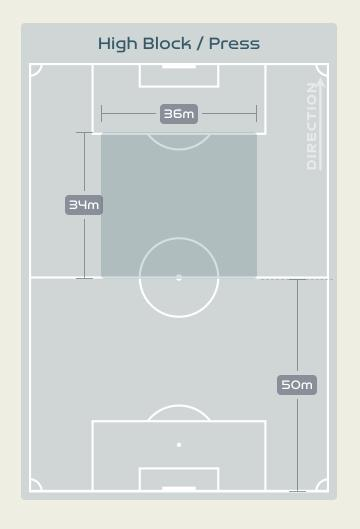


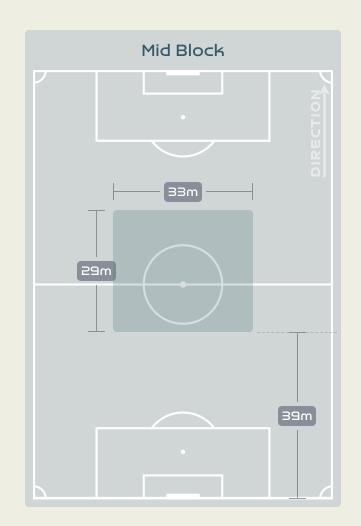
Most Possession Regains

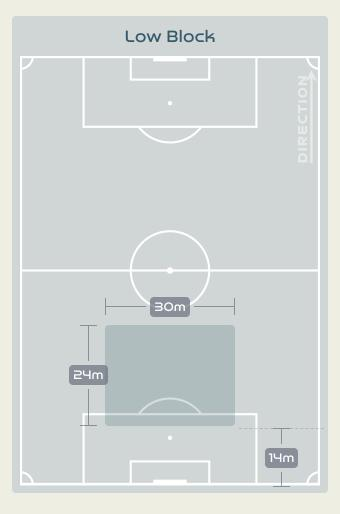


Defensive Line Height & Team Length



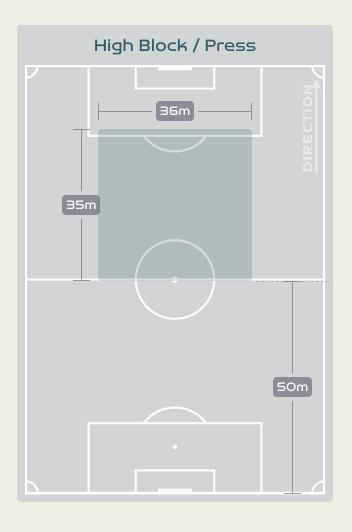


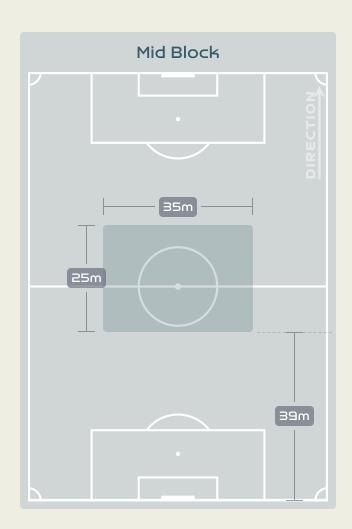


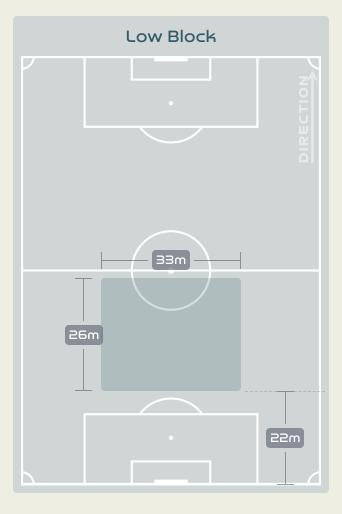


Defensive Line Height & Team Length









Defensive Pressure



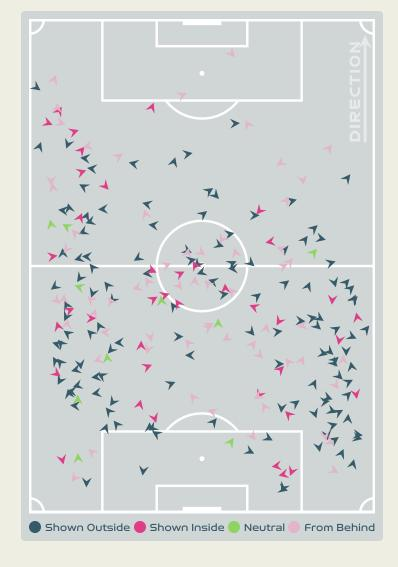














GOALKEEPING



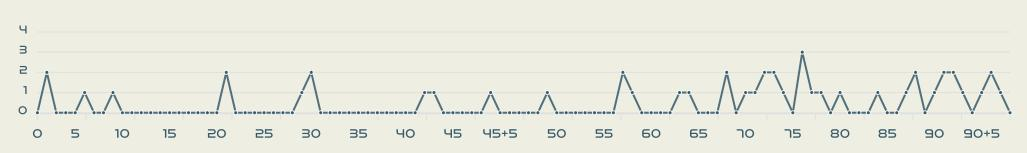


Australia v Republic of Ireland

Goalkeeping Involvement



Australia GK Involvement Timeline








Republic of Ireland

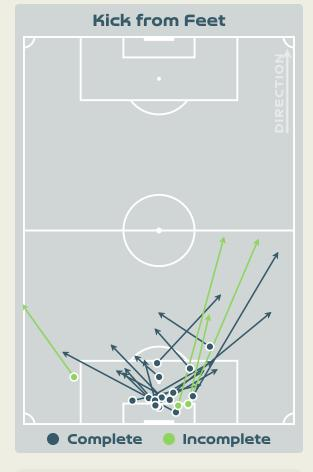
Republic of Ireland GK Involvement Timeline

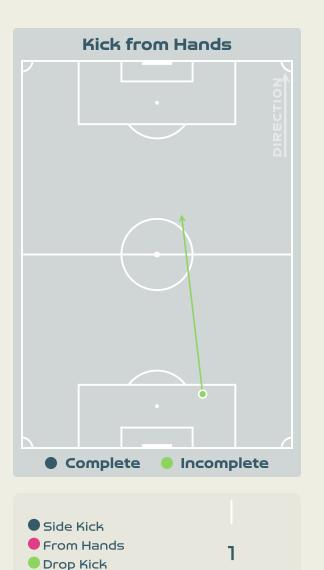


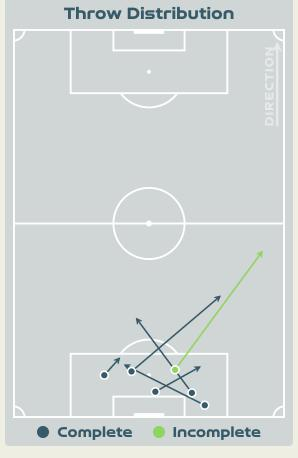


Goalkeeping Distribution

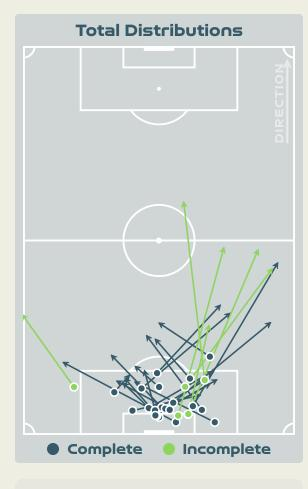












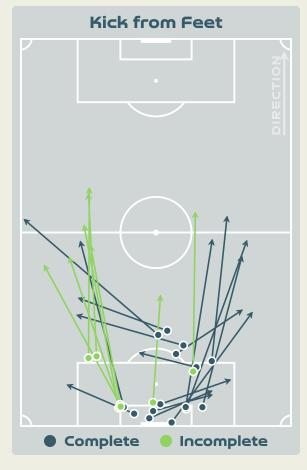


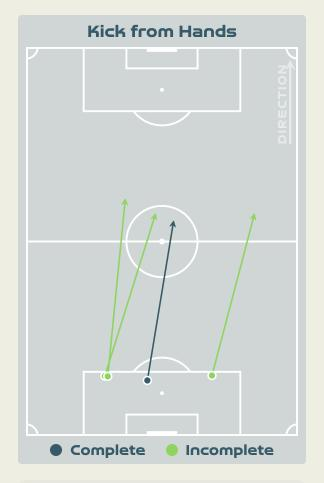


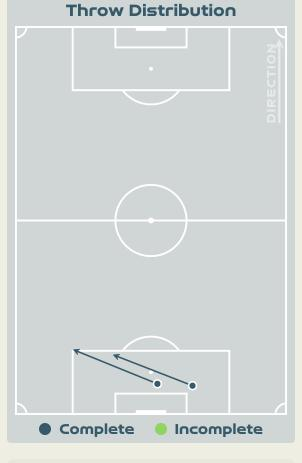


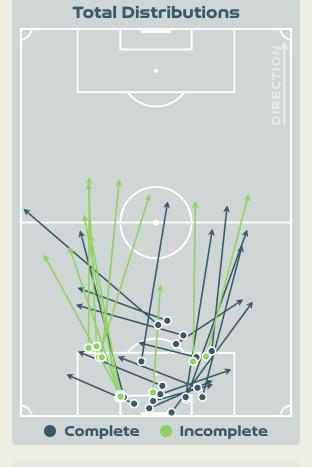
Goalkeeping Distribution













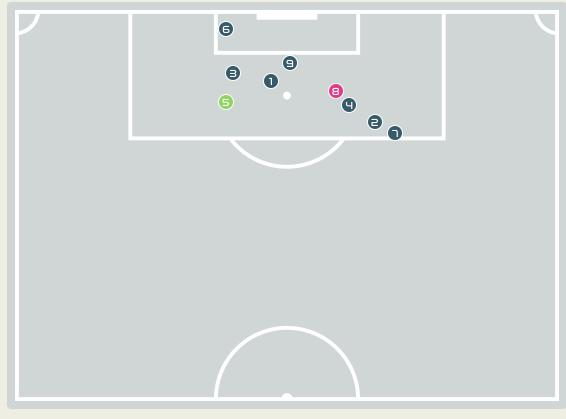


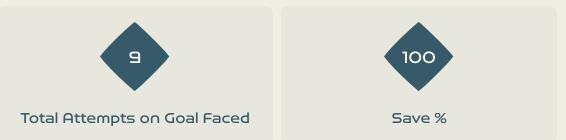


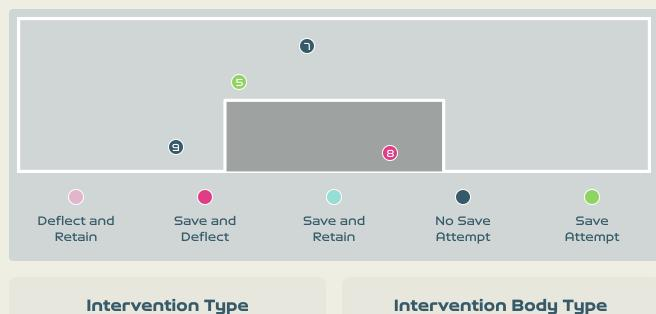


Goal Prevention













Total Attempts on Goal Faced	Total Goal Interventions	Deflect & Retain		No Save Attempt

1 0

1

Total Attempts on

Goal Faced

13

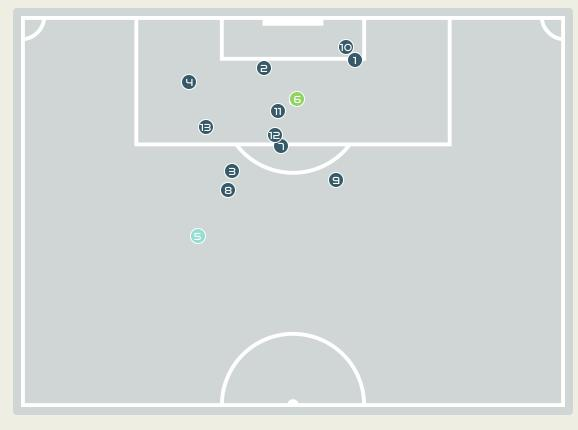
Total Goal

Interventions

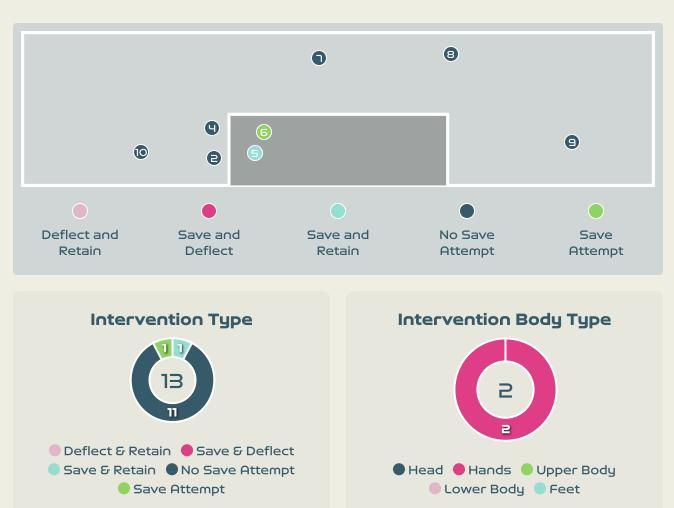
Goal Prevention

Republic of Ireland









Deflect &

Retain

0

Save &

Deflect

0

Save

Attempt

No Save

Attempt


11

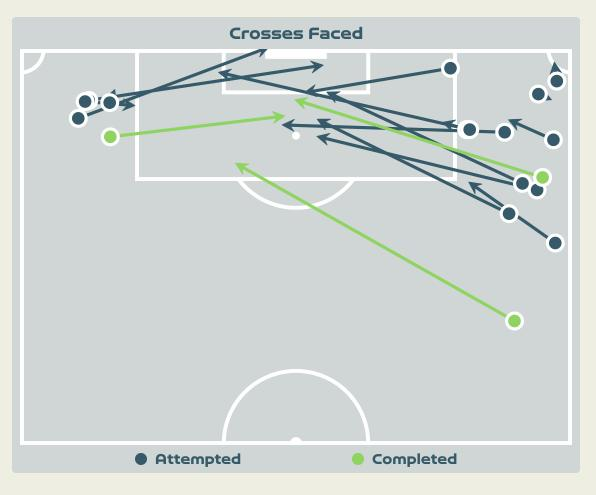
Save &

Retain

Aerial Control








Delivery Types Faced

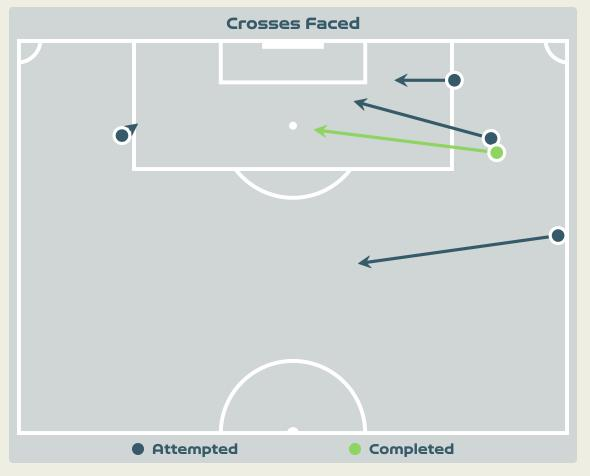
Total	In Swing	Out Swing	Driven	Lofted	Cutback	Push
27	11	Ч		9		3

Aerial Control



Republic of Ireland





Delivery Types Faced

Total	In Swing	Out Swing	Driven	Lofted	Cutback	Push
14	6			5		3



SET PLAYS



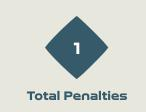


Set Plays - Corners



Free Kicks







Type

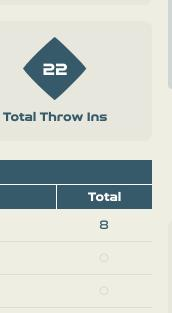
Direct

Indirect

Direct (on target)

Direct (off target)









First Contacts on Australia Crosses







Delivery Type	From Left Side	From Right Side	Total
Direct to Area	3	3	6
Short			
Edge of Penalty Area			

Delivery Style	Total
Inswing	Ч
Outswing	
Driven	

Top 5 Player First Contacts									
Player	Team	Total							
FAHEY Niamh	Republic of Ireland	2							
FOORD Caitlin	Australia	1							
HUNT Clare	Australia	1							
RASO Hayley	Australia	1							
FARRELLY Sinead	Republic of Ireland	1							

Set Plays - Corners







26







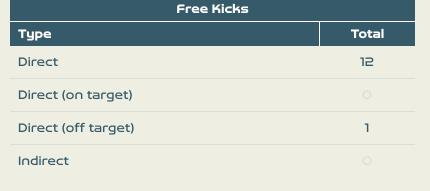
Republic of Ireland



Delivery Type	From Left Side	From Right Side	Total
Direct to Area	2	5	٦
Short			
Edge of Penalty Area			

Delivery Style	Total
Inswing	٦
Outswing	
Driven	

First Contacts on Republic of Ireland Crosses







Top 5 Player First Contacts										
Player	Team	Total								
ARNOLD Mackenzie	Australia	2								
LITTLEJOHN Ruesha	Republic of Ireland	1								
KENNEDY Alanna	Australia	1								
HUNT Clare	Australia	1								



INDIVIDUAL DATA IN POSSESSION





In Possession – Distributions





#	Player	Passes Attempted	Passes Completed	Pass Completion %	Switches of Play	Crosses Attempted	Crosses Completed	Line Breaks Attempted	Line Breaks Completed	Line Break Completion %	Ball Progressions	Take Ons	Step Ins	Attempts at Goal	Goals
18	ARNOLD Mackenzie	27	21	אפר 8%	0	0	0	6	5	33%	0	0	0	0	0
5	VINE Cortnee	רו	13	76%		1		2	1	50%	2	2			
٦	CATLEY Steph	39	34	8 า %		5	2	12	6	50%	1		1	1	1
9	FOORD Caitlin	12	8	6 7%		1		Ч	2	50%	٦	5	2	Ч	
11	FOWLER Mary	55	19	86%				٦	6	85%	1	1		1	
14	KENNEDY Alanna	81	18	96%				13	10	76%	3		3		
15	HUNT Clare	רב	67	93%				8	Ч	50%				1	
16	RASO Hayley	22	15	68%				Ч	2	50%	2	2		1	
19	GORRY Katrina	55	Ч1	75%		3		15	6	40%	٦	1	6	Ч	
21	CARPENTER Ellie	51	37	73%		3	1	14	8	57%	1	1			
23	COONEY-CROSS Kyra	Ч٦	40	85%	1	1	1	13	8	61%	3	1	2	1	
Ч	POLKINGHORNE Clare	1	1	100%											
10	VAN EGMOND Emily	10	8	80%				Ч	5	50%					

In Possession – Offers & Receptions



			Offer movement types								
# Player	Total Offers	In Front	In Between	Out to In	In to Out	In Behind	No Movement	Offers Received			
18 ARNOLD Mackenzie	16						16	٦			
5 VINE Cortnee	21	2	3		1	11	Ч	9			
☐ CATLEY Steph	23	8	1	1		Ч	9	10			
9 FOORD Caitlin	57	5	25	3		19	5	15			
11 FOWLER Mary	34	8	19		3	5	5	12			
14 KENNEDY Alanna	16					5	14	11			
15 HUNT Clare	61	6				31	24	36			
16 RASO Hayley	31	٦	3			16	5	٦			
19 GORRY Katrina	57	41	8	1	1	5	Ч	55			
21 CARPENTER Ellie	58	19	6	1	1	6	25	15			
23 COONEY-CROSS Kyra	55	32	5	1	1	Ч	12	24			
4 POLKINGHORNE Clare	1						1	1			
10 VAN EGMOND Emily	6		5			1		1			

In Possession – Distributions



		ii didiid													
#	Player	Passes Attempted	Passes Completed	Pass Completion %	Switches of Play	Crosses Attempted	Crosses Completed	Line Breaks Attempted	Line Breaks Completed	Line Break Completion %	Ball Progressions	Take Ons	Step Ins	Attempts at Goal	Goals
1	BROSNAN Courtney	29	18	62%				14	٦	50%					
Ч	QUINN Louise	10	8	80%				5						1	
5	FAHEY Niamh	26	55	85%	1			11	٦	63%	1		1		
6	CONNOLLY Megan	26	רו	65%	2	Ч		15	٦	46%				1	
8	LITTLEJOHN Ruesha	15	13	87%	1	1		Ч	Ч	100%	2	1	1	1	
10	OSULLIVAN Denise	31	26	84%		2		5	Ч	80%	1		1	1	
11	McCABE Katie	36	55	61%	1	٦	2	21	12	57%	2	1	1	1	
14	PAYNE Heather	27	15	56%		6	1	13	5	38%	3	2	1	1	
רו	FARRELLY Sinead	16	14	88%				3	2	66%					
18	CARUSA Kyra	13	6	46%				2			2	2		2	
50	SHEVA Marissa	8	3	38%		3	1	1	1	100%					
15	QUINN Lucy	5	Ч	80%		1		Ч	3	75%	1	1			
19	LARKIN Abbie	٦	Ч	51%		3		5	2	40%	1		1	1	
22	ATKINSON Isibeal	Ч	2	50%				3	1	33%					

In Possession - Offers & Receptions



			Offer movement types							
# Player	Total Offers	In Front	In Between	Out to In	In to Out	In Behind	No Movement	Offers Received		
1 BROSNAN Courtney	8						8	Ч		
4 QUINN Louise	Ч						Ч	1		
5 FAHEY Niamh	9	1					8	Ч		
6 CONNOLLY Megan	13	6				1	6	5		
8 LITTLEJOHN Ruesha	31	50	9			2		9		
10 OSULLIVAN Denise	51	רו	23	Ч	2	3	2	18		
11 McCABE Katie	28	٦	3			6	12	11		
14 PAYNE Heather	24	5		1		6	12	11		
17 FARRELLY Sinead	24	6	Ч	3	1	3	٦	5		
18 CARUSA Kyra	רו		3		1	9	Ч	3		
20 SHEVA Marissa	28		12	2	3	٦	Ч	Ч		
15 QUINN Lucy	12	2	2			5	3	Ч		
19 LARKIN Abbie	16		2		2	5	٦	Ч		
22 ATKINSON Isibeal										



INDIVIDUAL DATA OUT OF POSSESION





Out of Possession





#	Player	Tackles Made / Won	Blocks	Interceptions	Pressing Direct	Pressing Indirect	Duels Won – Aerial	Duels Won – Physical	Possession Contests won	Clearances	Loose Ball Receptions	Pushing On	Pushing On into Pressing	Possession Regains	Possession Interrupted
18	ARNOLD Mackenzie	0/0	0	0	0	0	0	0	0	0	Ч	0	0	٦	0
5	VINE Cortnee	4/0	2	1	3	14	3		3	2	1	14	٦	6	1
٦	CATLEY Steph	2/1	8		5	٦	1		1	5	6	12	3	٦	٦
9	FOORD Caitlin	3/0	1		2	25	1		2		3	16	9		2
11	FOWLER Mary	3/2	2		Ч	12	2		Ч	1	3	רו	6	5	
14	KENNEDY Alanna	2/1	1	1	2	1	6		6	٦	Ч	9	2	5	٦
15	HUNT Clare	1/0	2	1	6	Ч	Ч		Ч	٦	10	8	2	٦	6
16	RASO Hayley	6/3	Ч		8	רו	2		Ч	2	٦	13	8	6	3
19	GORRY Katrina	8/2	5	2	12	9	2		3	2	14	16	6	٦	3
21	CARPENTER Ellie	3/0	2	1	5	6	2		2	٦	5	10	5	5	6
23	COONEY-CROSS Kyra	2/2	1		1	6	3		3		10	16	3	Ч	
Ч	POLKINGHORNE Clare		1		1	1				Ч		1	1	1	2
10	VAN EGMOND Emily		1		1	3	1		1	1	3			1	1

Out of Possession



#	Player	Tackles Made / Won	Blocks	Interceptions	Pressing Direct	Pressing Indirect	Duels Won - Aerial	Duels Won - Physical	Possession Contests won	Clearances	Loose Ball Receptions	Pushing On	Pushing On into Pressing	F0356331011	Possession Interrupted
1	BROSNAN Courtney										٦			2	
Ч	QUINN Louise	2/1	3		1	Ч	6		6	٦	2	8	2	Ч	6
5	FAHEY Niamh		2	1	Ч	5			2	8	5	רו	Ч	٦	Ч
6	CONNOLLY Megan	1/0	2	1		6				3	2	٦		5	3
8	LITTLEJOHN Ruesha	8/1	3		14	23	2		2		6	32	50	2	1
10	OSULLIVAN Denise	10 / 4	2	1	٦	37	2		2	1	11	42	רו	٦	Ч
11	McCABE Katie	Ч/1	3	3	12	28	1		2	٦	8	28	19	5	٦
14	PAYNE Heather	٦/٥	1		8	10				٦	Ч	18	11	3	5
רו	FARRELLY Sinead	6/3			5	14	Ч		5	3	5	24	11	3	Ч
18	CARUSA Kyra	1/1			8	19	2		Ч		2	15	٦	2	
20	SHEVA Marissa	4/1	3		6	16					3	רו	9	5	2
15	QUINN Lucy					6	2		2		1	5	3		
19	LARKIN Abbie	1/1	2		2	9					5	8	5	2	1
55	ATKINSON Isibeal					2					2	1	1		



INDIVIDUAL DATA PHYSICAL





Physical Data





#	Player	Total Distance (m)	Zone 1: 0-7 km/h (m)	Zone 2: 7-13km/h (m)	Zone 3: 13–19km/h (m)	Zone 4: 19-23km/h (m)	Zone 5: 23+ km/h (m)	High Speed Runs (Zone 4)	Sprints (Zone 5)	Top Speed (km/h)
18	ARNOLD Mackenzie	4795.7	3398.2	פ.פרננ	204.8	16.8		24.0	2.0	23.8
5	VINE Cortnee	7981.8	2814.4	2742.5	1554.9	517.2	352.8	147.0	54.0	30.8
٦	CATLEY Steph	10268.2	3288.9	3679.1	2564.0	525.7	210.5	188.0	40.0	בירב
9	FOORD Caitlin	10178.3	3614.3	3725.2	2126.2	460.1	252.4	165.0	44.0	29.8
11	FOWLER Mary	9988.7	2874.7	3888.6	2563.1	555.4	106.9	200.0	38.0	28.0
14	KENNEDY Alanna	9545.1	3474.4	3231.0	2417.8	340.8	81.1	197.0	28.0	28.5
15	HUNT Clare	9524.6	3266.9	3705.1	2143.0	303.8	104.8	ס.סרב.	25.0	28.2
16	RASO Hayley	10802.8	3286.2	3328.3	3280.8	650.3	257.1	249.0	55.0	30.0
19	GORRY Katrina	10407.5	3134.7	3744.6	2870.4	481.9	174.8	208.0	44.0	27.7
21	CARPENTER Ellie	ר.בסרפ	3219.7	3585.5	1966.0	544.4	388.1	159.0	49.0	28.5
23	COONEY-CROSS Kyra	10270.6	3314.3	4120.6	2245.1	449.9	ר.בויב	181.0	35.0	27.6
Ч	POLKINGHORNE Clare	1031.8	444.2	300.6	254.8	19.9	12.3	20.0	2.0	25.7
10	VAN EGMOND Emily	2168.0	ר.83ר	675.3	585.1	111.9	11.8	46.0	11.0	25.7

Physical Data



#	Player	Total Distance (m)	Zone 1: 0-7 km/h (m)	Zone 2: 7-13km/h (m)	Zone 3: 13-19km/h (m)	Zone 4: 19–23km/h (m)	Zone 5: 23+ km/h (m)	High Speed Runs (Zone Y)	Sprints (Zone 5)	Top Speed (km/h)
1	BROSNAN Courtney	8.٢٢٥٦	4599.1	ב.רפננ	244.3	ב.רצ		32.0	Ч.О	22.3
Ч	QUINN Louise	9513.1	3.ררר	3468.5	1806.5	396.7	63.7	161.0	29.0	25.7
5	FAHEY Niamh	9305.4	3507.2	3625.4	1660.1	442.9	69.8	143.0	34.0	25.8
6	CONNOLLY Megan	9203.8	3370.4	3644.7	1857.3	234.7	96.6	157.0	22.0	26.5
8	LITTLEJOHN Ruesha	10802.7	3315.3	4854.7	2110.8	394.3	127.5	157.0	37.0	26.6
10	OSULLIVAN Denise	10803.1	3420.3	3941.0	2784.0	582.3	76.7	209.0	44.0	26.5
11	McCABE Katie	9848.0	3289.2	3184.8	2550.6	564.3	259.0	184.0	46.0	29.0
14	PAYNE Heather	10496.9	3350.6	3823.0	2339.8	694.9	288.7	189.0	55.0	29.7
רו	FARRELLY Sinead	7769.6	2104.8	3020.1	2180.9	382.3	80.8	168.0	25.0	26.5
18	CARUSA Kyra	9233.0	3038.6	3616.5	1894.6	543.8	140.3	166.0	43.0	27.6
50	SHEVA Marissa	8026.1	2237.7	2905.5	2138.2	477.6	267.3	ס.פרג	44.0	28.0
15	QUINN Lucy	3281.1	1160.5	1061.4	753.3	219.2	86.9	61.0	16.0	27.2
19	LARKIN Abbie	3527.3	1189.8	1083.2	849.0	315.7	89.6	65.0	20.0	28.3
55	ATKINSON Isibeal	1080.1	328.0	355.7	311.8	58.6	25.9	23.0	٦.0	25.2



•



. 👛