





New Zealand 1 - O Norway

Group A – Match 1 20 July 2023 19:00 Kick Off Eden Park



Match Summary - Teams



New Zealand

STARTING

- **GK ESSON Victoria**
- PERCIVAL Ria
- DF BOTT C.J.
- MF STEINMETZ Malia 6
- DF RILEY Ali (C)
- MF HASSETT Betsy
- DF STOTT Rebekah + 70'
- DF BOWEN Katie
- FW HAND Jacqui ↓ 90+4'
- FW WILKINSON Hannah @ 48' 486'
- FW RILEY Indiah-Paige

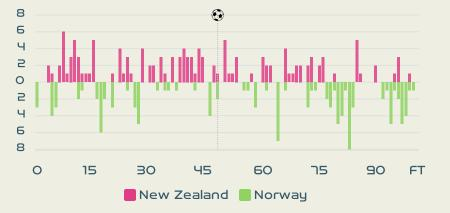
SUBSTITUTES

- GK NAYLER Erin
- GK LEAT Anna
- DF BUNGE Claudia 10'
- DF FOSTER Michaela
- MF CLEVERLEY Daisy
- FW RENNIE Gabi 1 90+4'
- MF LONGO Annalie
- MF CHANCE Olivia
- FW SATCHELL Paige 1 86'
- MF JALE Grace 18
- DF ANTON Elizabeth
- FW CLEGG Milly





Distribution in the Final Third





STARTING

- GK 23 MIKALSEN Aurora
 - HANSEN Tuva DF
- (C) MJELDE Maren 6
- SYRSTAD ENGEN Ingrid
- GRAHAM HANSEN Caroline
 - REITEN Guro MF
 - **₽** 90+3' BJELDE Thea DF 13
 - HEGERBERG Ada FW 14
 - HARVIKEN Mathilde DF 16
 - BLAKSTAD Julie FW 17
 - MAANUM Frida MF 18

SUBSTITUTES

FW 20

- FISKERSTRAND Cecilie GK
 - PETTERSEN Guro GK 12
- SONSTEVOLD Anja **1** 90+3 2
 - HORTE Sara DF
 - BERGSVAND Guro
 - **↑ 14'** BOE RISA Vilde
 - SAEVIK Karina FW
 - EIKELAND Amalie FW 15
 - BRATBERG LUND Marit 19

85' ↑ 56' HAAVI Emilie

- JOSENDAL Anna FW 21
- ROMAN HAUG Sophie FW

Match Summary - Key Statistics



New Zealand





P	0	5	5	e :	5	5	i	0	n

Total	43%	18.8%	38.2%	Total
1		0		
11 (2)	Att	empts at Goal (On Target)		10 (1)
338 (245)	Т	otal Passes (Complete)		349 (241)
72 %		Pass Completion %		69 %
75	O	Completed Line Breaks		84
10		Defensive Line Breaks		٦
103	Red	ceptions in the Final Third	l e	96
22		Crosses		19
25		Ball Progressions		15
181 (70)	Defensive Pr	essures Applied (Direct F	Pressures)	204 (66)
88		Forced Turnovers		84
101		110		
108 km	Т	105.9 km		
5.3 km	Zone 4 – l	4.6 km		

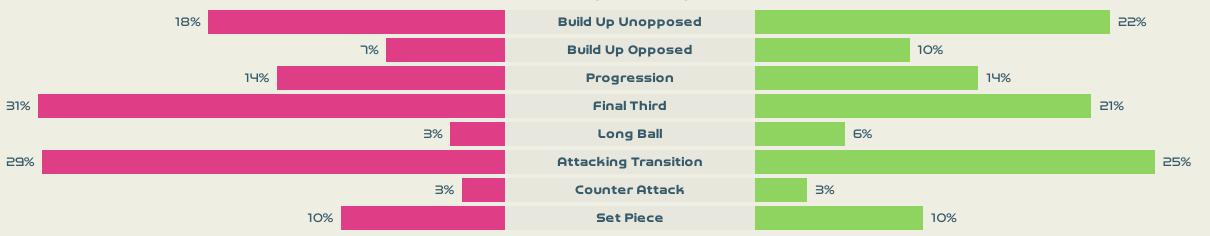


Phases of Play

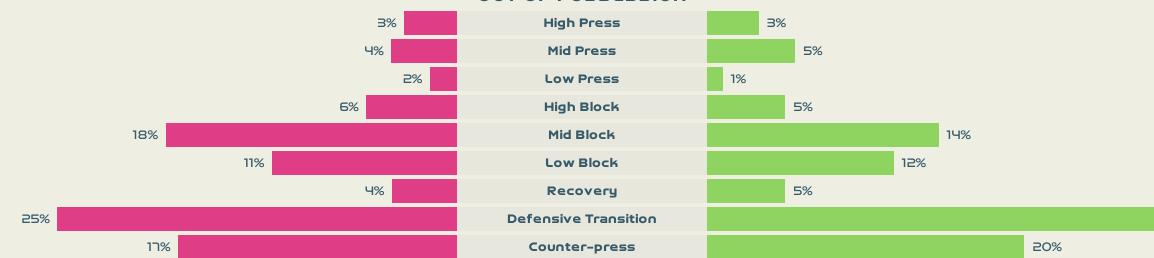


29%

IN POSSESSION



OUT OF POSSESSION





IN POSSESSION

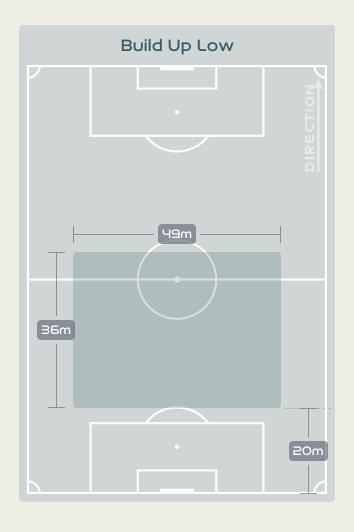


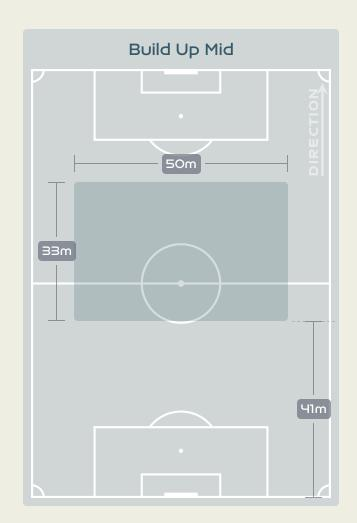


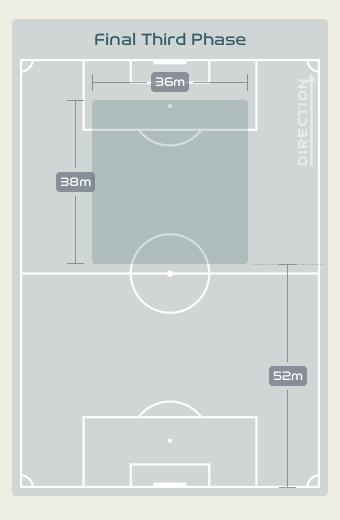
New Zealand v Norway

In Possession Line Height & Team Length



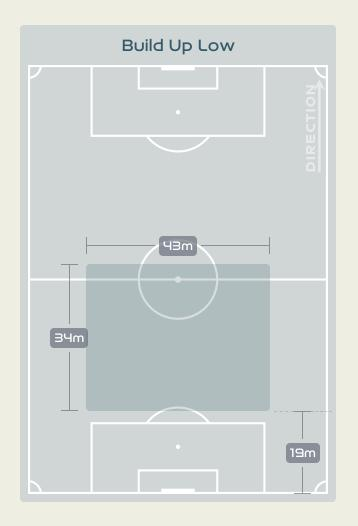


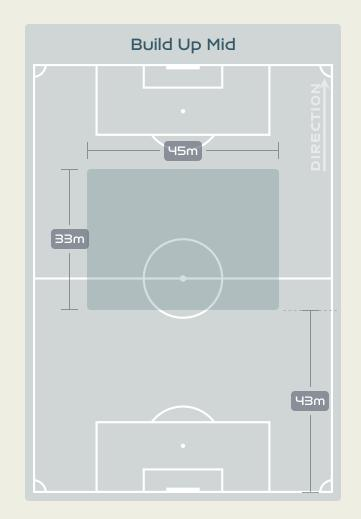


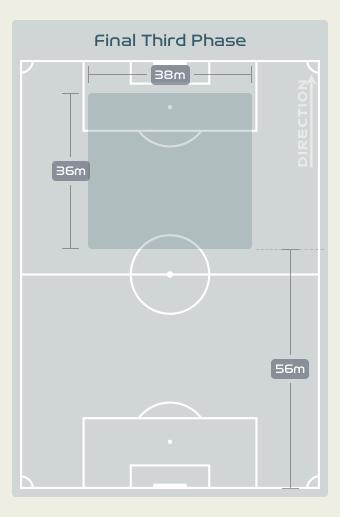


In Possession Line Height & Team Length

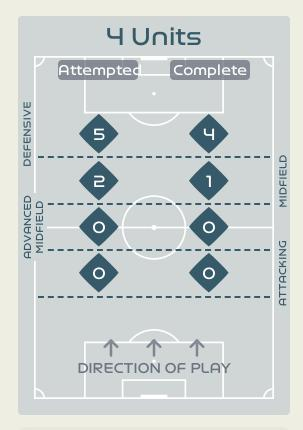








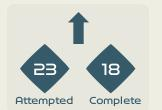




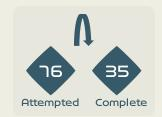
Attempted Line Breaks 7
Inside Shape 3
Outside Shape 4

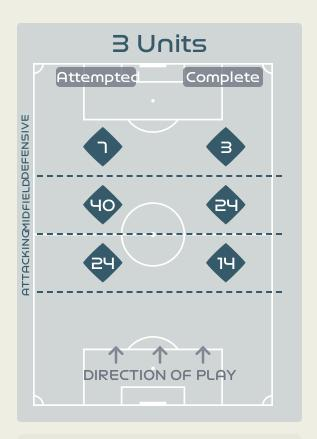
Attempted Line Breaks

131

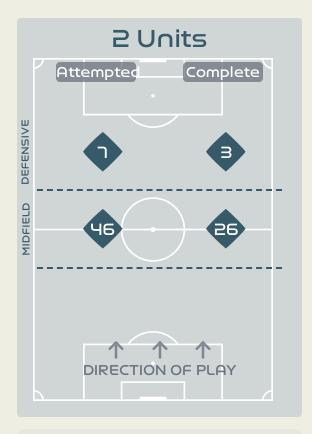






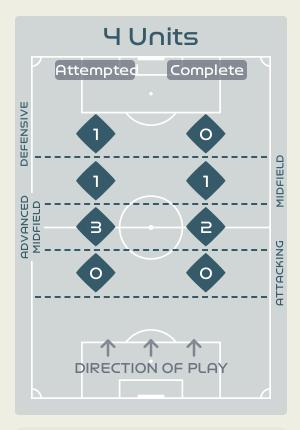


Attempted Line Breaks 71
Inside Shape 49
Outside Shape 22



Attempted Line Breaks 53
Inside Shape 38
Outside Shape 15






Attempted Line Breaks 5
Inside Shape 3
Outside Shape 2

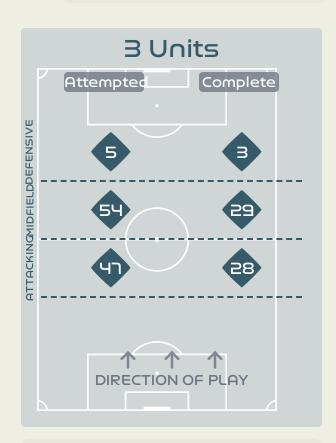
Attempted Line Breaks

145

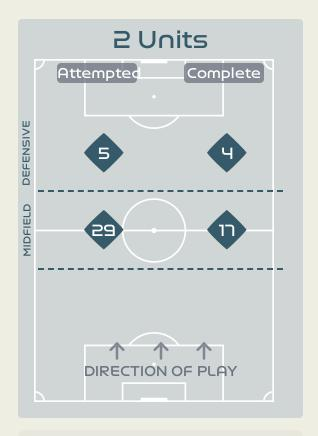












Attempted Line Breaks 34
Inside Shape 29
Outside Shape 5





					4 U	nits			3 Units		2 (Jnits		Direction		Di	stributio	n Type
#	Player	Line Breaks Attempted	Line Breaks Completed	Line Break Completion 8	Attacking Midfield Line	Midfield Line	Defensive Line	Attacking Line	Midfield Line	Defensive Line	Midfield Line	Defensive Line	Through	Around	Over	Pass	Cross	Ball Progression
21	ESSON Victoria	10	Ч	40%				5			5				10	10		
2	PERCIVAL Ria	12	8	66%			1	1	٦		2	1	3	5	Ч	11	1	
Ч	BOTT C.J.	24	13	54%		1		3	٦	1	11	1	2	٦	15	21	2	1
6	STEINMETZ Malia	12	٦	58%				2	6	1	3		5	2	5	10		2
٦	RILEY Ali	13	8	61%				2	2	1	8		1	3	9	12		1
12	HASSETT Betsy	13	10	76%			2		6	1	2	2	3	6	Ч	11		2
13	STOTT Rebekah	13	6	46%					5		٦	1	1	2	10	13		
14	BOWEN Katie	רו	11	64%				9	3		5		5	2	10	רו		
16	HAND Jacqui	Ч	1	25%						1	1	5			Ч	Ч		
רו	WILKINSON Hannah																	
20	RILEY Indiah-Paige	8	6	ר5%		1	2		3	1	1		3	3	2	٦	1	
3	BUNGE Claudia	Ч	1	25%				2	1		1			1	3	Ч		
9	RENNIE Gabi																	
15	SATCHELL Paige	1								1				1				1



						4 Un	nits			3 Units		2 (Units		Direction		Di	stributi	on Type
#	Player	Line Breaks Attempted	Line Breaks Completed	Line Break Completion %	Attacking Line	Attacking Midfield Line	Midfield Line	Defensive Line	Attacking Line	Midfield Line	Defensive Line	Midfield Line	Defensive Line	Through	Around	Over	Pass	Cross	Ball Progression
23	MIKALSEN Aurora	19	٦	36%					14	1		Ч				19	19		
Ч	HANSEN Tuva	26	19	73%		1			8	10		5	5	Ч	9	13	26		
6	MJELDE Maren	9	Ч	44%			1		2	ч		2		1	1	٦	9		
٦	SYRSTAD ENGEN Ingrid	21	12	57%		1		1	Ч	9		6		٦	3	11	21		
10	GRAHAM HANSEN Caroline	8	٦	87%						٦		1		3	3	2	٦		1
11	REITEN Guro	9	Ч	44%						ч	2	1	5	3	3	3	8		1
13	BJELDE Thea	12	8	66%					6	5		1			3	9	12		
14	HEGERBERG Ada	3	1	33%						3				3			3		
16	HARVIKEN Mathilde	14	9	64%		1			9	3		1		2	6	6	13		1
רו	BLAKSTAD Julie	Ч	1	25%						2		2		2		2	Ч		
18	MAANUM Frida	5	5	100%					1	3	1			2	1	2	Ч	1	
2	SONSTEVOLD Anja	3	3	100%					2			1			1	2	2	1	
8	BOE RISA Vilde	6	1	16%					1	1		Ч		1		5	6		
50	HAAVI Emilie	6	3	50%						5	2	1	1		3	3	5		1

Passing Networks





#	Passes From ↓ to →	ESSON Victoria	PERCIVAL Ria	BOTT C.J.	STEINMETZ Malia	RILEY Ali	HASSETT Betsy	STOTT Rebekah	BOWEN Katie	Jacqui HAND	WILKINSON Hannah	RILEY Indiah- Paige	BUNGE Claudia	RENNIE Gabi	SATCHELL Paige
21	ESSON Victoria		0	2	1	1	0	٦	Ч	0	1	0	0	0	0
2	PERCIVAL Ria	0		1		1	2	2	1	3	6	2			
Ч	BOTT C.J.	2	1		2	1	2	6	1		1	1			
6	STEINMETZ Malia		1	٦		1	5	2	Ч	2	1	1	1		1
٦	RILEY Ali	1	1		6		2		Ч	2					
12	HASSETT Betsy		1		3	Ч		1	1	5	Ч				Ч
13	STOTT Rebekah	Ч	Ч	6	1	1	1		٦	2		2			
14	BOWEN Katie	5		3	3	6	3	6		1	3	1			
16	HAND Jacqui		1	3	3		2		0		1	5			
רו	WILKINSON Hannah		1	5	1	1	Ч		1			5	0		
20	RILEY Indiah-Paige			Ч	1					5	5		0		
3	BUNGE Claudia													0	0
9	RENNIE Gabi												0		1
15	SATCHELL Paige				1	1	1								

Top 5 Player to Player Passers										
Player	Passed To	% of Total Team Passes								
ESSON Victoria	STOTT Rebekah	3.3%								
STEINMETZ Malia	BOTT C.J.	3.3%								
STOTT Rebekah	BOWEN Katie	3.3%								
PERCIVAL Ria	WILKINSON Hannah	2.8%								
BOTT C.J.	STOTT Rebekah	2.8%								

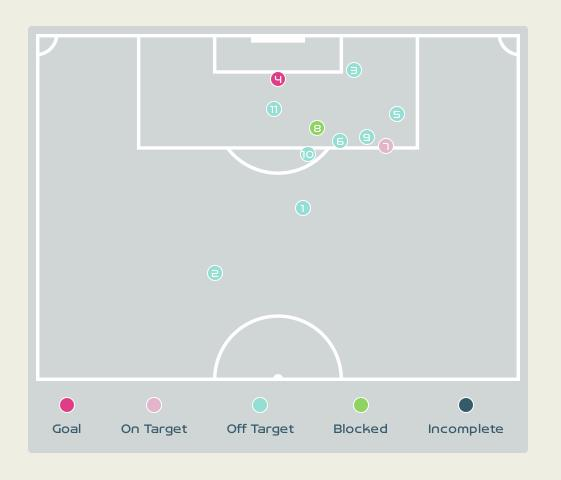
Passing Networks

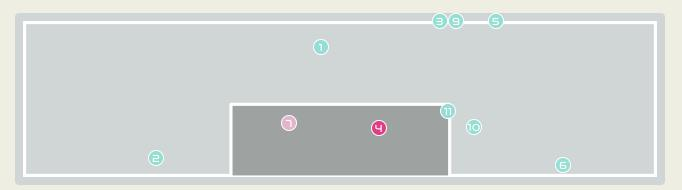


#	Passes From \downarrow to $ ightarrow$	MIKALSEN Aurora	HANSEN Tuva	MJELDE	SYRSTAD ENGEN Ingrid	GRAHAM HANSEN Caroline	REITEN Guro	BJELDE Thea	HEGERBERG Ada	HARVIKEN Mathilde	BLAKSTAD Julie	MAANUM Frida	SONSTEVOLD Anja		HAAVI Emilie
23	MIKALSEN Aurora		2	2	2	0	1	0	0	2	1	0	0	0	0
Ч	HANSEN Tuva	1			3		1		2	6	٦	1		1	5
6	MJELDE Maren	2	Ш		1	0	1	1		10			1		
٦	SYRSTAD ENGEN Ingrid		2	1		Ч	3	2	3	2	3		1	2	2
10	GRAHAM HANSEN Caroline			3	1		0	3	1	1		6	1		1
11	REITEN Guro		Ч		2	0		1	1	2		2			2
13	BJELDE Thea		1	5	Ч	٦			0	1		1		1	
14	HEGERBERG Ada		2				3	1		0		1	1		
16	HARVIKEN Mathilde	3	11	8	2		5		0		5				
רו	BLAKSTAD Julie		3		1		1		1	1		1			
18	MAANUM Frida				2	3	1	3	3		0		0	0	
5	SONSTEVOLD Anja					1								1	
8	BOE RISA Vilde			1		2		5		1					0
50	HAAVI Emilie		1	1			2					1		0	

Top 5 Player to Player Passers									
Player	Passed To	% c Tot Tea Pass							
HARVIKEN Mathilde	HANSEN Tuva	5.6							
MJELDE Maren	HARVIKEN Mathilde	5.15							
HARVIKEN Mathilde	MJELDE Maren	Ч%							
HANSEN Tuva	BLAKSTAD Julie	3.5							
BJELDE Thea	GRAHAM HANSEN Caroline	3.5							





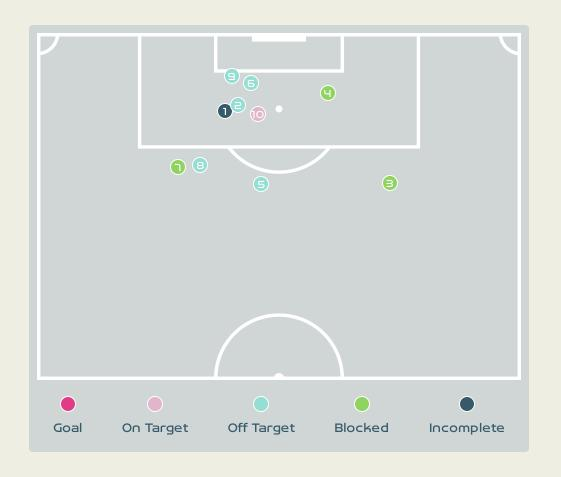


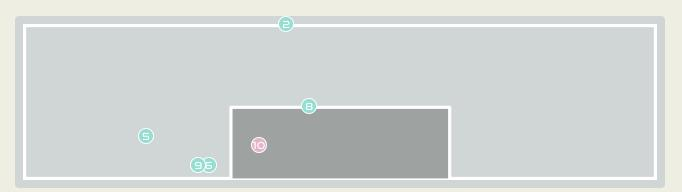
Key	Outcome	Shots
•	Goals	1
	On Target	1
	Off Target	8
•	Blocked	1
•	Incomplete	0



Time	Player	Outcome	Body Part	Delivery Type
Ч	6 STEINMETZ Malia	Off Target	Right Foot	Loose Ball
32	16HAND Jacqui	Off Target - Saved	Right Foot	Pass
43	17 WILKINSON Hannah	Deflected Off Target - Defensive Event	Right Foot	Loose Ball
чา	17 WILKINSON Hannah	On Target - Goal	Right Foot	Cross
51	17 WILKINSON Hannah	Deflected Off Target - Defensive Event	Right Foot	Pass
60	17 WILKINSON Hannah	Off Target	Right Foot	Pass
62	20RILEY Indiah-Paige	On Target - Saved	Left Foot	Pass
62	6 STEINMETZ Malia	Incomplete - Blocked	Right Foot	Loose Ball
63	Ч ВОТТ С.Ј.	Off Target	Right Foot	Pass
75	≥ PERCIVAL Ria	Off Target	Right Foot	Pass
89	2 PERCIVAL Ria	Off Target	Right Foot	Penalty





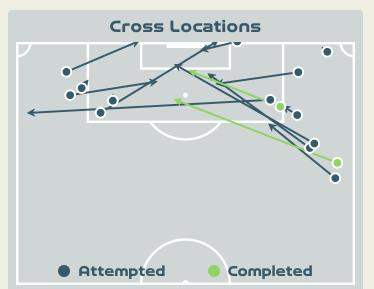


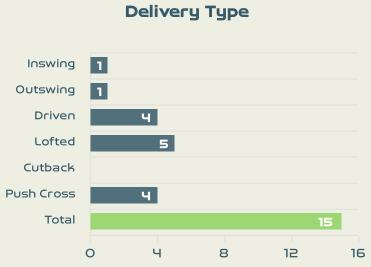
Key	Outcome	Shots
•	Goals	0
	On Target	1
	Off Target	5
•	Blocked	3
•	Incomplete	1



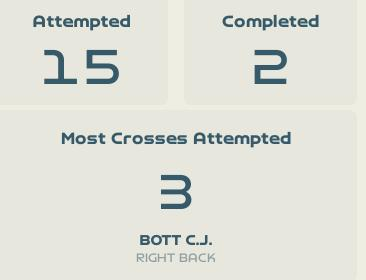
Time	Player	Outcome	Body Part	Delivery Type
6	14 HEGERBERG Ada	Incomplete - Referee Event	Right Foot	Cross
19	18 MAANUM Frida	Off Target	Right Foot	Pass
28	14 HEGERBERG Ada	Incomplete - Blocked	Left Foot	Pass
36	14 HEGERBERG Ada	Incomplete - Blocked	Right Foot	Pass
56	20HAAVI Emilie	Off Target	Right Foot	Loose Ball
58	18MAANUM Frida	Off Target	Right Foot	Pass
64	20HAAVI Emilie	Incomplete - Blocked	Right Foot	Loose Ball
80	4 HANSEN Tuva	Off Target	Right Foot	Pass
97	11 REITEN Guro	Off Target	Left Foot	Pass
99	☐ SYRSTAD ENGEN Ingrid	On Target – Saved	Head	Pass

Crosses (Open Play)









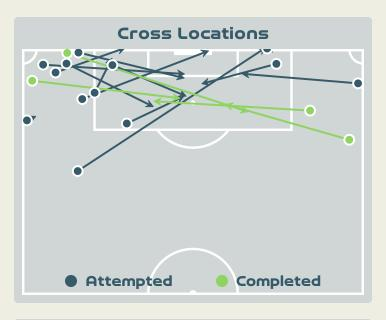
New Zealand

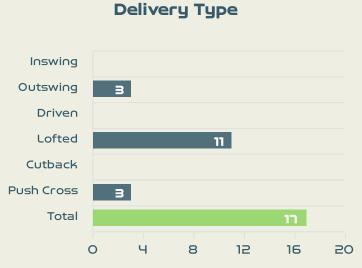


#	Player	Inswing	Outswing	Driven	Lofted	Cutback	Push Cross	Total Attempt
21	ESSON Victoria							
2	PERCIVAL Ria		1				1	2
Ч	BOTT C.J.				3			3
6	STEINMETZ Malia			1				1
٦	RILEY Ali				1			1
12	HASSETT Betsy	1					1	2
13	STOTT Rebekah							
14	BOWEN Katie							
16	HAND Jacqui						1	1
רו	WILKINSON Hannah				1		1	2
50	RILEY Indiah-Paige			3				3
3	BUNGE Claudia							
9	RENNIE Gabi							
15	SATCHELL Paige							

Crosses (Open Play)











#	Player	Inswing	Outswing	Driven	Lofted	Cutback	Push Cross
23	MIKALSEN Aurora						
Ч	HANSEN Tuva				1		1
6	MJELDE Maren						
٦	SYRSTAD ENGEN Ingrid						
10	GRAHAM HANSEN Caroline				2		1
11	REITEN Guro		2				
13	BJELDE Thea						
14	HEGERBERG Ada				1		
16	HARVIKEN Mathilde						
רו	BLAKSTAD Julie				5		
18	MAANUM Frida				1		
2	SONSTEVOLD Anja		1				
8	BOE RISA Vilde						
20	HAAVI Emilie				Ч		1

Offering to Receive

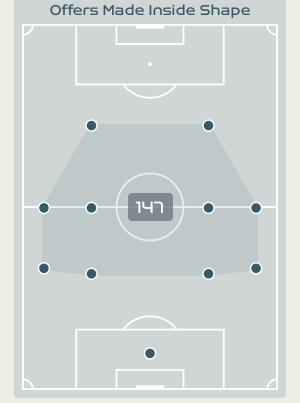


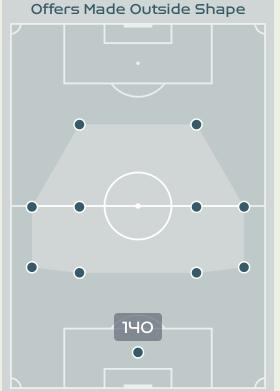


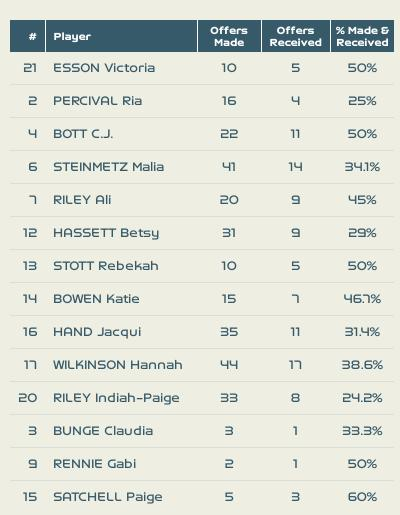












New Zealand





Offers Made in Defensive Third

Offering to Receive





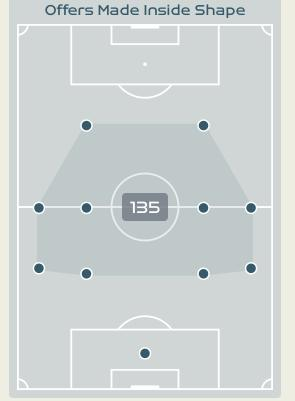


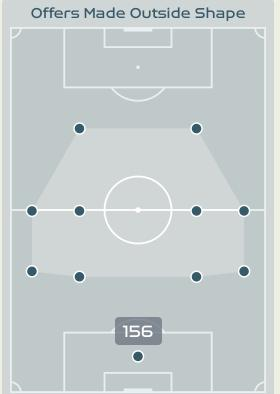




129

Offers Made in Middle Third





#	Player	Offers Made	Offers Received	% Made & Received
23	MIKALSEN Aurora	Ч	1	25%
Ч	HANSEN Tuva	19	11	57.9%
6	MJELDE Maren	Ч	3	٦5%
٦	SYRSTAD ENGEN Ingrid	ЧІ	12	29.3%
10	GRAHAM HANSEN Caroline	28	6	21.4%
11	REITEN Guro	65	11	16.9%
13	BJELDE Thea	8	5	25%
14	HEGERBERG Ada	38	9	23.7%
16	HARVIKEN Mathilde	9	3	33.3%
רו	BLAKSTAD Julie	24	11	45.8%
18	MAANUM Frida	19	٦	36.8%
2	SONSTEVOLD Anja	3	1	33.3%
8	BOE RISA Vilde	9	3	33.3%
50	HAAVI Emilie	50	8	40%

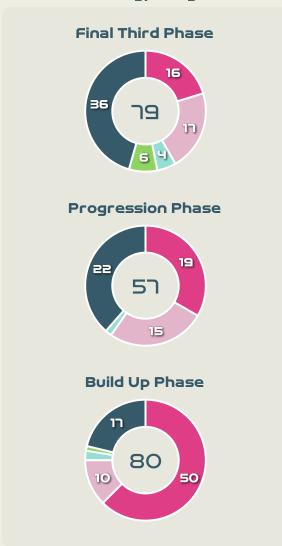


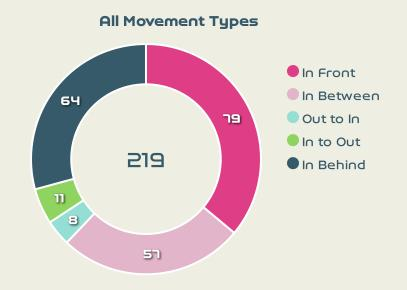
Offers Made in Defensive Third

Movement to Receive

New Zealand

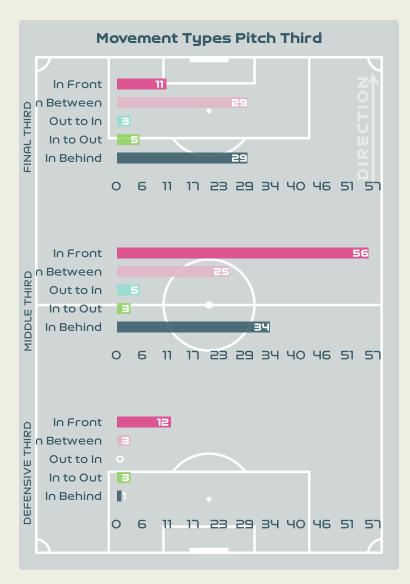
Movement Types by Phase





Top Ranked Players

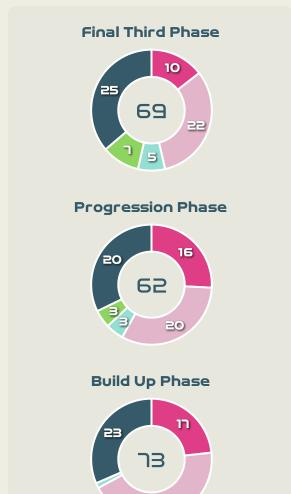
Туре	Player	Movements
In Front	6 STEINMETZ Malia	25
In Between	17 WILKINSON Hannah	רו
Out to In	12 HASSETT Betsy	3
In to Out	12 HASSETT Betsy	3
In Behind	17 WILKINSON Hannah	19

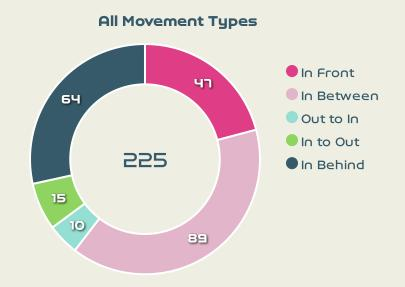


Movement to Receive



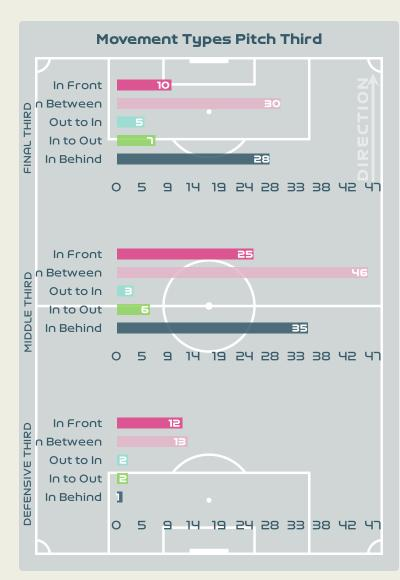
Movement Types by Phase





Top Ranked Players

Туре	Player	Movements
In Front	☐ SYRSTAD ENGEN Ingrid	13
In Between	11 REITEN Guro	38
Out to In	☐ SYRSTAD ENGEN Ingrid	3
In to Out	11 REITEN Guro	8
In Behind	14 HEGERBERG Ada	23





OUT OF POSSESSION





New Zealand v Norway

Defensive Actions

New Zealand







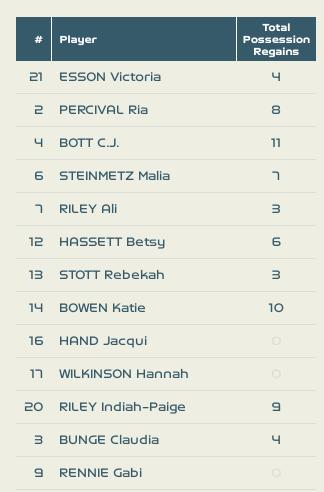






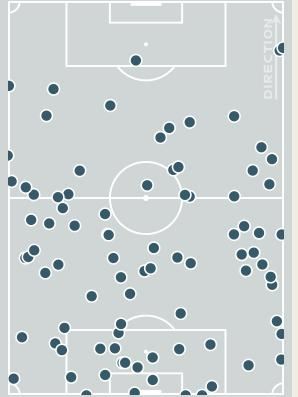


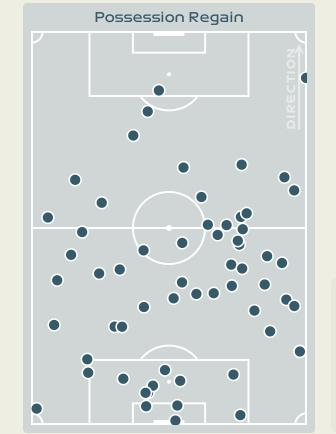




SATCHELL Paige







Possession Contests



Most Possession Regains

BOTT C.J. RIGHT BACK



Defensive Actions







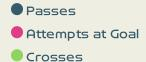


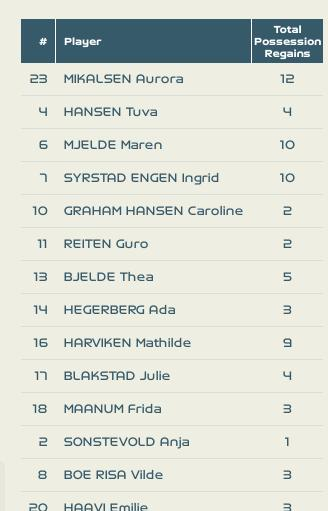





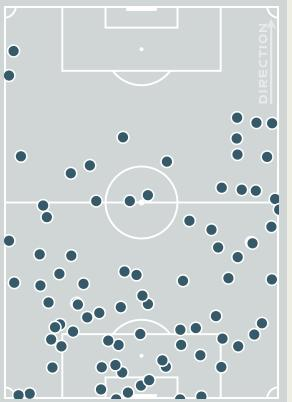


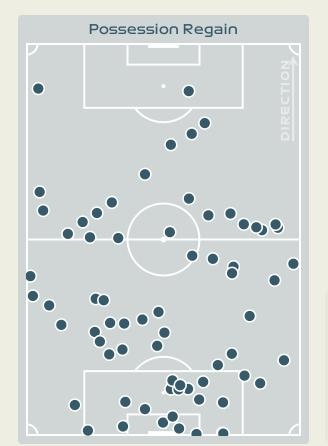












Possession Contests

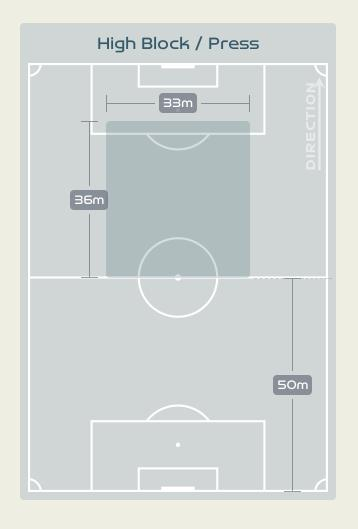


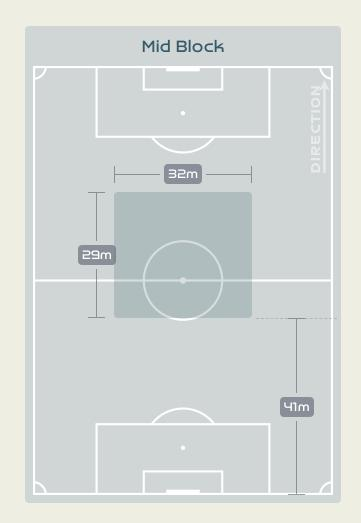
Most Possession Regains

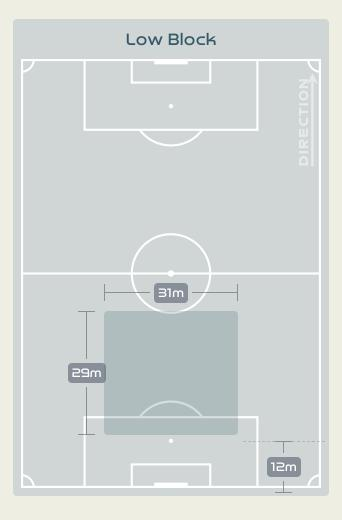
MIKALSEN Aurora
GOALKEEPER

Defensive Line Height & Team Length



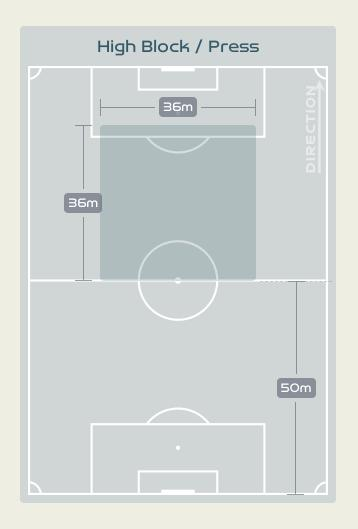


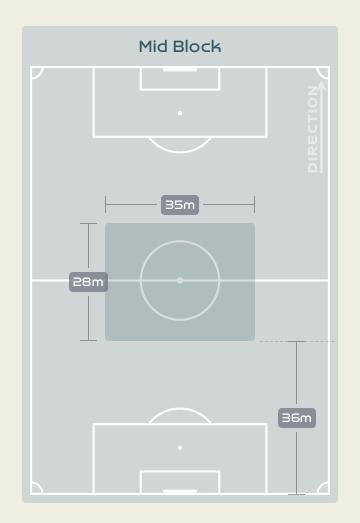


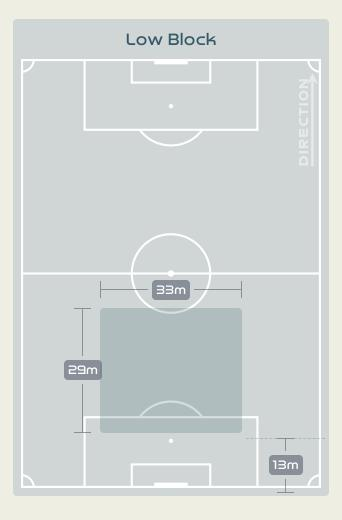


Defensive Line Height & Team Length










Defensive Pressure



New Zealand





181	Total Pressures	204
70	Direct Pressures	66
1.28s	Avg Pressure Duration	1.55s
88	Forced Turnovers	84
8.าาร	Ball Recovery Time	7.83s
69	Pushing on into Pressing	67
167	Pushing on	166
28	Pressing Direction Inside	25
90	Pressing Direction Outside	113

Most Direct
Pressures

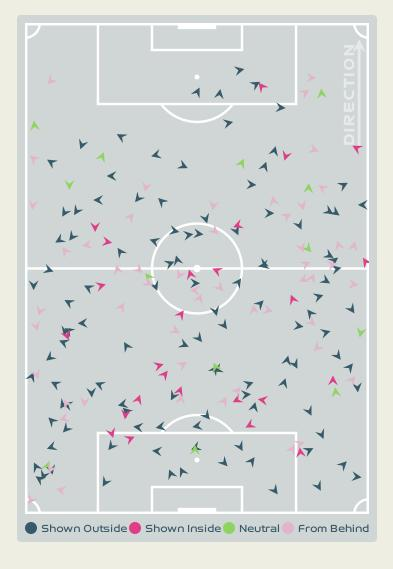
16

RILEY Indiah-Paige
RIGHT WINGER

Most Direct
Pressures

13

SYRSTAD ENGEN Ingrid
DEFENSIVE MIDFIELD CENTRE





GOALKEEPING





New Zealand v Norway

Goalkeeping Involvement



New Zealand

New Zealand GK Involvement Timeline







Norway GK Involvement Timeline

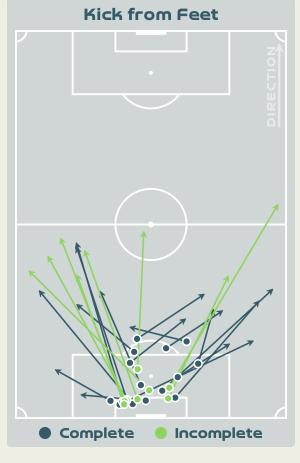


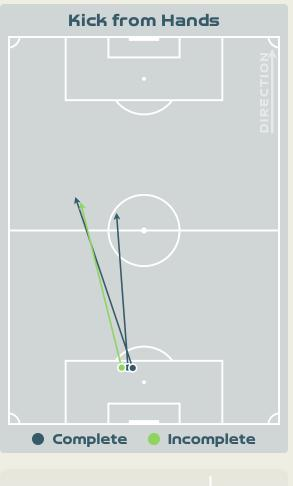


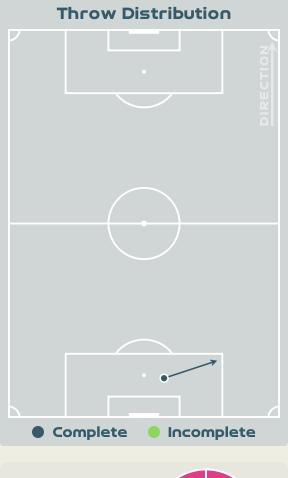
Goalkeeping Distribution

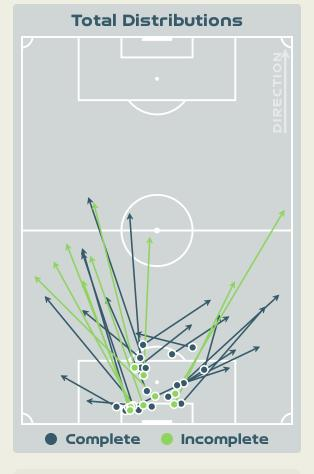














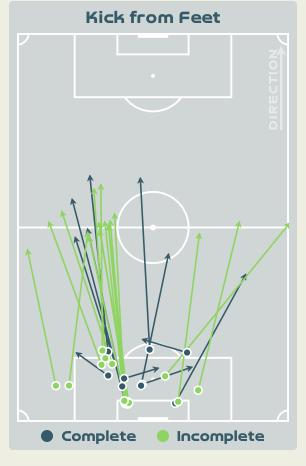


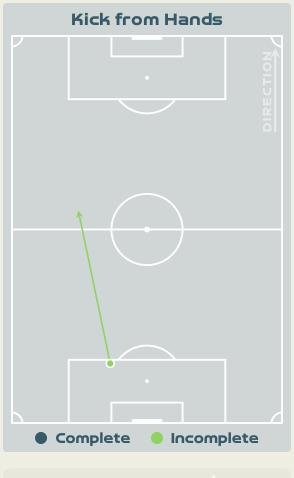


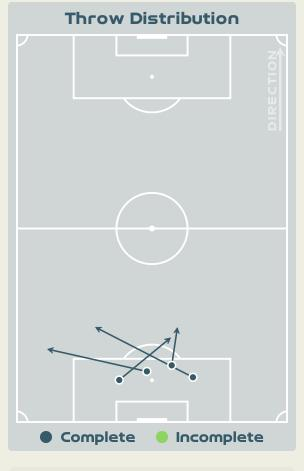


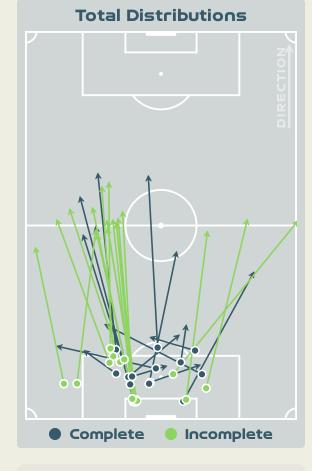
Goalkeeping Distribution















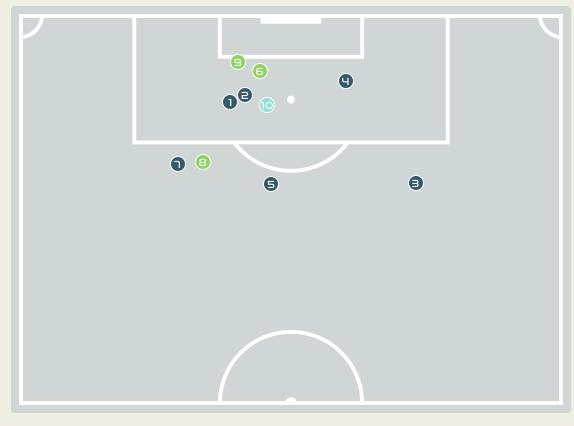


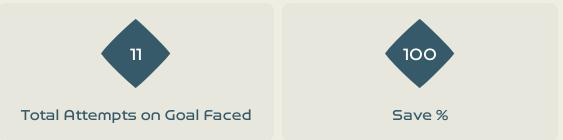


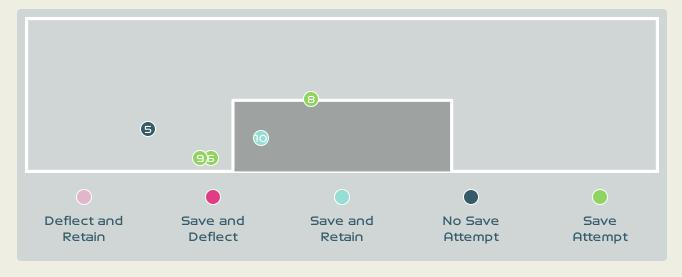
Goal Prevention

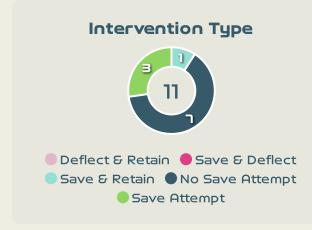










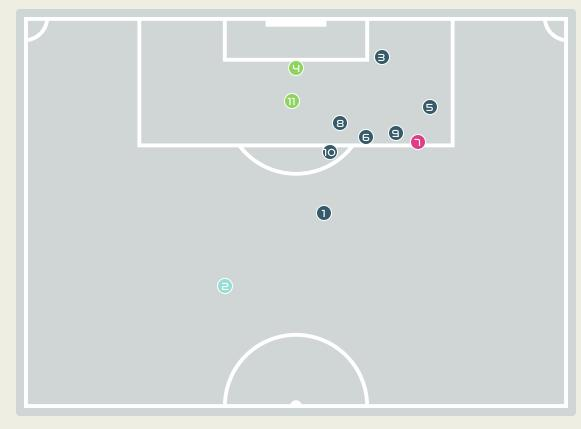


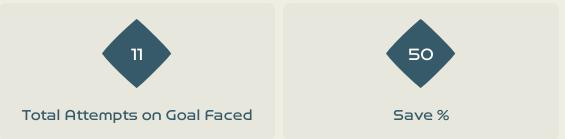


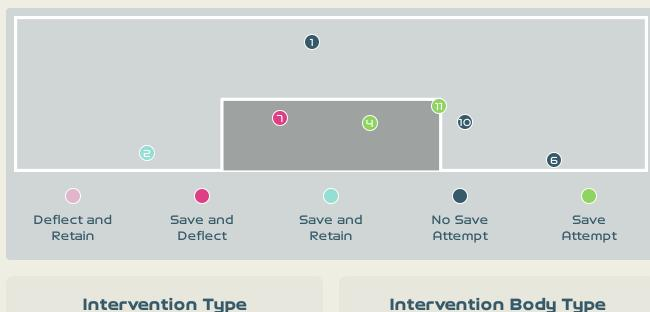
Total Attempts on Goal Faced	Total Goal Interventions	Save & Retain	Deflect & Retain	 Save Attempt	No Save Attempt	
	_	_		_	_	Ī

Goal Prevention














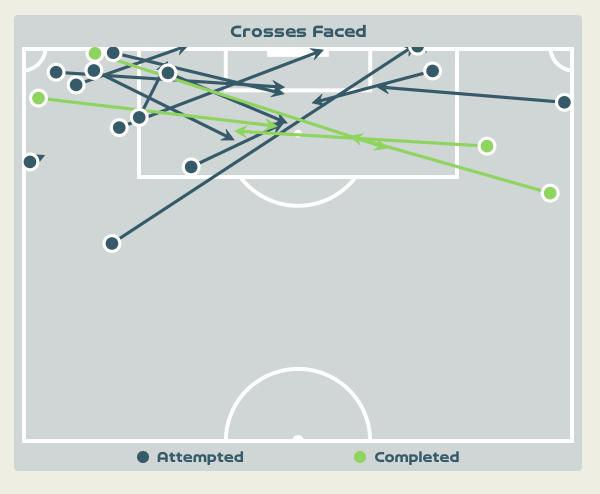
Total Attempts on	Total Goal	Save &	Deflect &	Save &	Save	No Save	
Goal Faced	Interventions	Retain	Retain	Deflect	Attempt	Attempt	
11		,	0	,		_	

Aerial Control










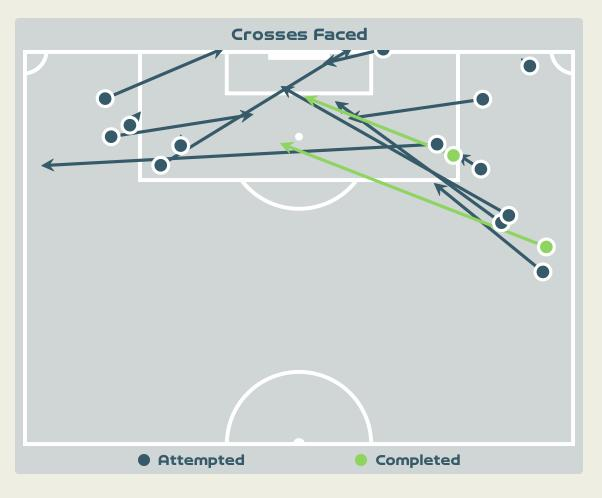
Delivery Types Faced

Total	In Swing	Out Swing	Driven	Lofted	Cutback	Push
19	2	3		11		3

Aerial Control







Delivery Types Faced

Total	In Swing	Out Swing	Driven	Lofted	Cutback	Push	
22	3	2	5	8		Ч	



SET PLAYS





Set Plays - Corners



Free Kicks







Type

Direct


Indirect

Direct (on target)

Direct (off target)







2

Corners - First Contact New Zealand Norway

First Contacts on New Zealand Crosses









Delivery Type	From Left Side	From Right Side	Total
Direct to Area	3	Ч	٦
Short			
Edge of Penalty Area	1		1

Delivery Style	Total
Inswing	2
Outswing	1
Driven	1

Top 5 Player First Contacts								
Player	Team	Total						
BOTT C.J.	New Zealand	1						
BOWEN Katie	New Zealand	1						
MIKALSEN Aurora	Norway	1						
HANSEN Tuva	Norway	1						
MJELDE Maren	Norway	1						

Set Plays - Corners















Delivery Type	From Left Side	From Right Side	Total
Direct to Area	1	1	2
Short			
Edge of Penalty Area			

Delivery Style	Total
Inswing	2
Outswing	
Driven	

Free Kicks					
Туре	Total				
Direct	5				
Direct (on target)					
Direct (off target)					
Indirect	3				

First Contacts on Norway Crosses





Top 5 Player Fir	Top 5 Player First Contacts								
Player	Team	Total							
HEGERBERG Ada	Norway	1							



INDIVIDUAL DATA IN POSSESSION





In Possession -**Distributions**





#	Player	Passes Attempted	Passes Completed	Pass Completion %	Switches of Play	Crosses Attempted	Crosses Completed	Line Breaks Attempted	Line Breaks Completed	Line Break Completion %	Ball Progressions	Take Ons	Step Ins	Attempts at Goal	Goals
21	ESSON Victoria	28	19	68%				10	Ч	40%					
2	PERCIVAL Ria	22	18	82%		9	1	12	8	66%				2	
Ч	BOTT C.J.	48	28	58%		3	1	24	13	54%	1	1		1	
6	STEINMETZ Malia	34	26	76%		1		12	٦	58%	2		5	2	
٦	RILEY Ali	37	29	78%		1		13	8	61%	2		5		
12	HASSETT Betsy	30	23	ארר%		5		13	10	76%	5	1	Ч		
13	STOTT Rebekah	39	29	74%				13	6	46%	1		1		
14	BOWEN Katie	39	32	82%				רו	11	64%	2		2		
16	HAND Jacqui	23	13	57%		1	1	Ч	1	25%	2	1	1	1	
רו	WILKINSON Hannah	16	12	75%	1	5					2	1	1	Ч	1
50	RILEY Indiah-Paige	12	11	92%		3		8	6	٦5%	٦	3	Ч	1	
3	BUNGE Claudia	ч	1	25%				Ч	1	25%					
9	RENNIE Gabi	1	1	100%											
15	SATCHELL Paige	5	3	60%				1			1	1			

In Possession - Offers & Receptions





			Offer movement types						
# Player	Total Offers	In Front	In Between	Out to In	In to Out	In Behind	No Movement	Offers Received	
21 ESSON Victoria	10						10	5	
2 PERCIVAL Ria	16	6	3			٦		Ч	
Ч ВОТТ С.Ј.	22	12	1				9	11	
6 STEINMETZ Malia	Ч1	25	9	1	1	2	3	14	
7 RILEY Ali	20	10				2	8	9	
12 HASSETT Betsy	31	5	8	3	3	6	6	9	
13 STOTT Rebekah	10	3		1			6	5	
14 BOWEN Katie	15	2	2		1	1	9	٦	
16 HAND Jacqui	35	6	12		1	11	5	11	
17 WILKINSON Hannah	44	3	רו	2	3	19		רו	
20 RILEY Indiah-Paige	33	٦	Ч	1	2	10	9	8	
3 BUNGE Claudia	3						3	1	
9 RENNIE Gabi	2		1			1		1	
15 SATCHELL Paige	5					5		3	

In Possession – Distributions



#	Player	Passes Attempted	Passes Completed	Pass Completion %	Switches of Play	Crosses Attempted	Crosses Completed	Line Breaks Attempted	Line Breaks Completed	Line Break Completion %	Ball Progressions	Take Ons	Step Ins	Attempts at Goal	Goals
23	MIKALSEN Aurora	33	15	45%	0	0	0	19	٦	36%	0	0	0	0	0
Ч	HANSEN Tuva	50	40	80%		2		26	19	73%	1		1	1	
6	MJELDE Maren	27	21	78%				9	Ч	44%	1	1			
٦	SYRSTAD ENGEN Ingrid	41	25	61%				21	12	57%	1	1		1	
10	GRAHAM HANSEN Caroline	26	24	92%	1	Ч		8	٦	87%	6	Ч	2		
11	REITEN Guro	55	15	68%	1	3	1	9	Ч	44%	1		1	1	
13	BJELDE Thea	36	28	א8%				12	8	66%					
14	HEGERBERG Ada	15	9	60%		1		3	1	33%	2		5	3	
16	HARVIKEN Mathilde	37	29	א8%				14	9	64%	2		2		
רו	BLAKSTAD Julie	18	8	44%		2	1	Ч	1	25%					
18	MAANUM Frida	רו	12	%ור	1	1	1	5	5	100%				2	
2	SONSTEVOLD Anja	5	Ч	80%		1	1	3	3	100%					
8	BOE RISA Vilde	12	6	50%				6	1	16%					
50	HAAVI Emilie	10	5	50%		5	1	6	3	50%	1		1	2	

In Possession - Offers & Receptions



				Offer move	ement types			
# Player	Total Offers	In Front	In Between	Out to In	In to Out	In Behind	No Movement	Offers Received
23 MIKALSEN Aurora	Ч						Ч	1
4 HANSEN Tuva	19	5	2			Ч	8	11
6 MJELDE Maren	Ч						Ч	3
7 SYRSTAD ENGEN Ingrid	Ч	13	24	3			1	12
10 GRAHAM HANSEN Caroline	28	Ч			1	15	8	6
11 REITEN Guro	65	5	38	1	8	11	2	11
13 BJELDE Thea	8	3					5	2
14 HEGERBERG Ada	38	1	10	1		23	3	9
16 HARVIKEN Mathilde	9	3					6	3
17 BLAKSTAD Julie	24	1	5	2	Ч	5	٦	11
18 MAANUM Frida	19	2	8	2	2	2	3	٦
2 SONSTEVOLD Anja	3	1				1	1	1
8 BOE RISA Vilde	9	6	2	1				3
20 HAAVI Emilie	50	3				3	14	8



INDIVIDUAL DATA OUT OF POSSESSION





Out of Possession





#	Player	Tackles Made / Won	Blocks	Interceptions	Pressing Direct	Pressing Indirect	Duels Won – Aerial	Duels Won – Physical		Clearances	Loose Ball Receptions	Pushing On	Pushing On into Pressing	Possession Regains	Possession Interrupted
21	ESSON Victoria	0/0	0	0	0	0	0	0	0	0	2	0	0	Ч	0
2	PERCIVAL Ria	6/0	2	2	8	8	6		8	Ч	6	18	Ч	8	8
Ч	BOTT C.J.	8/3	5	5	10	6	3		3	6	11	21	10	11	6
6	STEINMETZ Malia	5/1	6		10	6	6		6	5	16	10	Ч	٦	9
٦	RILEY Ali	6/0	3	3	9	12			1	Ч	6	23	11	3	٦
12	HASSETT Betsy	6/3	Ч		9	21	2		2		8	25	13	6	3
13	STOTT Rebekah	2/0	3		1	2	2		2	10	9	2		3	12
14	BOWEN Katie	1/1	3	1		1	1		2	14	٦	6		10	8
16	HAND Jacqui	3/0	1		3	50			1	1	13	19	8		3
רו	WILKINSON Hannah		1		3	9	Ч		ч		5	13	Ч		
50	RILEY Indiah-Paige	9/3	2	1	16	50	1		1	Ч	٦	19	12	9	Ч
3	BUNGE Claudia		1		1	3	1		1	3		5	2	Ч	3
9	RENNIE Gabi	1/0				1				1		3	1		2
15	SATCHELL Paige					2				1		6			

Out of Possession



#	Player	Tackles Made / Won	Blocks	Interceptions	Pressing Direct	Pressing Indirect	Duels Won – Aerial	Duels Won – Physical	Possession Contests won	Clearances	Loose Ball Receptions	Pushing On	Pushing On into Pressing	Possession Regains	Possession Interrupted
23	MIKALSEN Aurora										٦			12	
Ч	HANSEN Tuva	4/0	٦	3	6	15				8	5	29	Ч	Ч	12
6	MJELDE Maren	2/2	3	2	3	٦	5		5	11	6	15	5	10	10
٦	SYRSTAD ENGEN Ingrid	5/3	1	1	13	55	8		10	6	14	13	6	10	٦
10	GRAHAM HANSEN Caroline	3/1	1		٦	8			1		6	8	6	2	
11	REITEN Guro	2/2	1		6	11	2		2	1	9	27	9	2	2
13	BJELDE Thea	8/2	3	1	6	Ч	1		1	Ч	11	12	5	5	٦
14	HEGERBERG Ada	1/0	1		2	19	Ч	1	5	2	٦	רו	9	3	1
16	HARVIKEN Mathilde		٦	2	٦	10	2		Ч	12	6	13	6	9	6
רו	BLAKSTAD Julie	3/0	5	1	Ч	13	3		3	3	10	9	٦	Ч	Ч
18	MAANUM Frida	1/1	1		5	18	3		Ч	3	3	15	٦	3	2
2	SONSTEVOLD Anja				1		1		1	2		1		1	1
8	BOE RISA Vilde	2/0	2	1	Ч	8	3		3		3	6	5	3	2
20	HAAVI Emilie	1/1	1		2	3	1		1	1	6	1	1	3	1



INDIVIDUAL DATA PHYSICAL





Physical Data

New Zealand



#	Player	Total Distance (m)	Zone 1: 0-7 km/h (m)	Zone 2: 7-13km/h (m)	Zone 3: 13–19km/h (m)	Zone 4: 19–23km/h (m)	Zone 5: 23+ km/h (m)	High Speed Runs (Zone 4)	Sprints (Zone 5)	Top Speed (km/h)
21	ESSON Victoria	4434.1	3083.0	1164.4	180.9	5.8		28.0	1.0	20.9
2	PERCIVAL Ria	א.בררסב	4052.9	3590.8	2341.1	551.6	237.0	183.0	40.0	27.1
Ч	BOTT C.J.	10125.9	4034.1	3246.4	2289.5	345.3	210.6	172.0	35.0	28.2
6	STEINMETZ Malia	10799.6	3897.6	4011.0	2262.5	459.0	169.6	183.0	32.0	28.7
٦	RILEY Ali	10038.5	3511.5	3625.9	2172.3	507.9	220.8	165.0	ч1.0	28.8
12	HASSETT Betsy	11658.9	3211.3	4114.4	3261.0	861.6	144.6	268.0	60.0	28.5
13	STOTT Rebekah	6224.7	2349.2	2595.7	970.4	262.1	46.7	89.0	16.0	26.5
14	BOWEN Katie	9280.5	3990.6	2591.1	2129.0	412.1	157.8	169.0	31.0	26.5
16	HAND Jacqui	10364.2	3156.9	3976.7	2219.0	759.7	252.9	196.0	59.0	30.1
רו	WILKINSON Hannah	8781.7	3503.0	3075.3	1387.5	375.9	440.0	135.0	42.0	30.9
50	RILEY Indiah-Paige	10185.8	3566.1	3578.3	2395.7	495.0	150.8	193.0	34.0	30.0
3	BUNGE Claudia	2801.5	1145.8	1052.8	525.3	ב.רר		46.0	8.0	22.7
9	RENNIE Gabi	950.8	158.6	397.4	301.3	93.6		26.0	8.0	22.6
15	SATCHELL Paige	1567.2	550.4	392.6	351.2	119.4	153.4	31.0	15.0	29.7

Physical Data



#	Player	Total Distance (m)	Zone 1: O-7 km/h (m)	Zone 2: 7-13km/h (m)	Zone 3: 13-19km/h (m)	Zone 4: 19-23km/h (m)	Zone 5: 23+ km/h (m)	High Speed Runs (Zone Y)	Sprints (Zone 5)	Top Speed (km/h)
23	MIKALSEN Aurora	4322.1	2885.0	1050.7	312.5	74.3		33.0	8.0	22.9
Ч	HANSEN Tuva	10003.3	3419.1	4099.4	1991.7	ב.סרצ	123.0	163.0	28.0	29.9
6	MJELDE Maren	9278.2	3819.8	3252.9	1649.7	368.3	187.4	149.0	32.0	29.0
٦	SYRSTAD ENGEN Ingrid	11891.4	2343.9	3701.8	4068.1	593.4	184.3	254.0	46.0	28.0
10	GRAHAM HANSEN Caroline	9361.4	4178.0	2600.6	1810.5	500.8	270.5	143.0	39.0	32.5
11	REITEN Guro	10299.3	3825.1	3506.9	2503.8	372.8	90.6	199.0	28.0	31.0
13	BJELDE Thea	8862.5	2955.7	3230.4	2082.7	469.7	123.2	182.0	38.0	28.8
14	HEGERBERG Ada	9359.5	3662.4	3292.7	1875.6	360.3	167.5	ס.סרב.	38.0	28.1
16	HARVIKEN Mathilde	9365.4	3478.3	3384.6	1892.7	315.6	293.1	162.0	39.0	31.5
רו	BLAKSTAD Julie	6728.0	1641.0	2874.9	2.8011	372.1	131.2	139.0	31.0	26.8
18	MAANUM Frida	8040.9	2817.5	2557.8	2265.1	355.4	45.0	156.0	29.0	28.9
2	SONSTEVOLD Anja	1004.8	235.8	388.4	319.0	61.5		22.0	3.0	22.0
8	BOE RISA Vilde	2815.8	856.3	1233.0	606.2	61.9	58.3	44.0	5.0	26.4
20	HAAVI Emilie	4537.9	1837.4	1260.2	פ.רנסנ	275.5	146.6	ס.רר	22.0	28.5



•

· · · • • • • 🐞 • • • • · ·

. 👛