


## Solution States States

Round of 16 – Match 54 05 December 2022 22:00 Kick Off Stadium 974



· · · • • • • • 💠 🔶 • • • • • • •

## **POST MATCH SUMMARY REPORT**

#### Match Summary - Teams

8	1	GK	ALISSON 🖡 80'
$\bigcirc$	2	DF	DANILO + 72'
$\bigcirc$	3	DF	THIAGO SILVA (C)
$\bigcirc$	4	DF	MARQUINHOS
Ō	5	MF	CASEMIRO
$\bigcirc$	7	MF	LUCAS PAQUETA 💿 36'
8	9	FW	RICHARLISON 3 29'
$\bigcirc$	10	FW	NEYMAR 😟 13' 🖊 81'
$\bigcirc$	11	FW	RAPHINHA
$\bigcirc$	14	DF	EDER MILITAO 🛛 🖡 63'
8	20	FW	VINICIUS JUNIOR 💿 7' 🖡 72'

#### SUBSTITUTES

-			
$\bigcirc$	12	GK	WEVERTON 180'
$\bigcirc$	23	GK	EDERSON
$\bigcirc$	6	DF	ALEX SANDRO
$\bigcirc$	8	MF	FRED
$\bigcirc$	13	DF	DANI ALVES 🕇 63'
$\bigcirc$	15	MF	FABINHO
$\bigcirc$	16	DF	ALEX TELLES
$\bigcirc$	17	MF	BRUNO GUIMARAES
$\bigcirc$	18	FW	GABRIEL JESUS
$\bigcirc$	19	FW	ANTONY
$\bigcirc$	21	FW	RODRYGO 🕇 81'
$\bigcirc$	22	MF	EVERTON RIBEIRO
$\bigcirc$	24	DF	BREMER <b>† 72'</b>
$\bigcirc$	25	FW	PEDRO

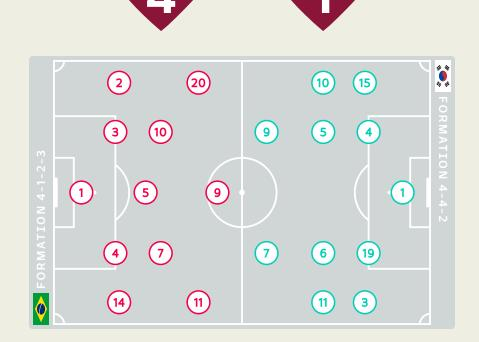
🙁 26 FW GABRIEL MARTINELLI 🚹 72'



				STAR	TING
	KI	M Seunggyı	u G	К 1	$\otimes$
•	<b>↓</b> 46'	KIM Jins	u D	F 3	$\otimes$
		KIM Minja	e D	F 4	8
46' 44'	JUNG	5 Wooyoun	g M	IF 5	$\otimes$
<b>4</b> 65'	HWA	ANG Inbeon	n M	IF 6	8
	(C) SO	N Heungmii	n M	IF 7	8
+ 80	<b>D'</b> C	HO Guesun	g F'	W 9	8
+	74'	LEE Jaesun	g M	IF 10	8
	HWA	NG Heechai	n M	IF 11	8
	KIN	l Moonhwai	n D	F 15	8
	KIM	Younggwoi	n D	F 19	8

#### SUBSTITUTES

	SONG Bumkeun	GK	12	8						
	JO Hyeonwoo	GK	21	0						
	YOON Jonggyu	DF	2	8						
9 76' 🕇 65'	PAIK Seungho	MF	8	8						
<b>+</b>	46' SON Junho	MF	13	8						
<b>†</b> 4	HONG Chul	DF	14	8						
<b>†</b> 80	HWANG Uijo	FW	16	8						
	NA Sangho	MF	17	8						
17	74' LEE Kangin	MF	18	8						
ŀ	KWON Kyungwon									
К	WON Changhoon	MF	22	0000						
	KIM Taehwan									
	CHO Yumin	DF	24	0000						
J	EONG Wooyeong	MF	25	000						
	SONG Minkyu	MF	26	8						



**Distribution in the Final Third** 

45 HT

Brazil 🗧 Korea Republic

60

۲

90FT

75

13

0

9.75 6.5 3.25 0 3.25 6.5 9.75 13  $\bigcirc$ 

15

•

30

#### Match Summary - Key Statistics





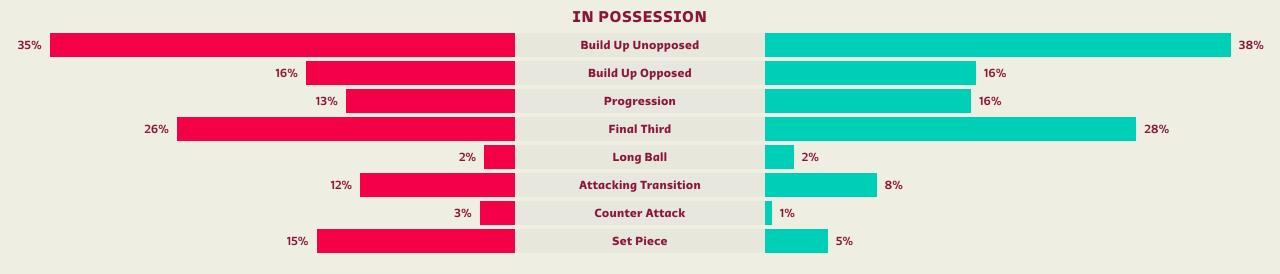


	Possession	
Total	47.7% 7.9% 44.4%	Total
4	Goals	1
18 (9)	Attempts at Goal (On Target)	10 (6)
616 (556)	Total Passes (Complete)	548 (486)
90 %	Pass Completion %	89 %
122	Completed Line Breaks	115
17	Defensive Line Breaks	14
112	Receptions in the Final Third	126
18	Crosses	14
25	Ball Progressions	16
310 (50)	Defensive Pressures Applied (Direct Pressures)	329 (49)
73	Forced Turnovers	81
63	Second Balls	63
108.5 km	Total Distance Covered	109.8 km
13.7 km	High Speed (Zone 4) Distance Covered	15 km

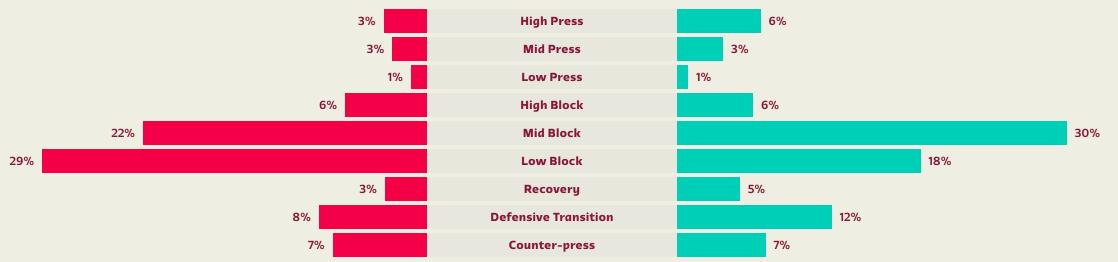
**Brazil** 

#### **Phases of Play**





**OUT OF POSSESSION** 





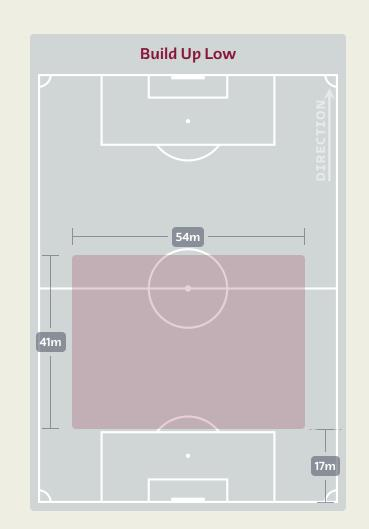


## **IN POSSESSION**

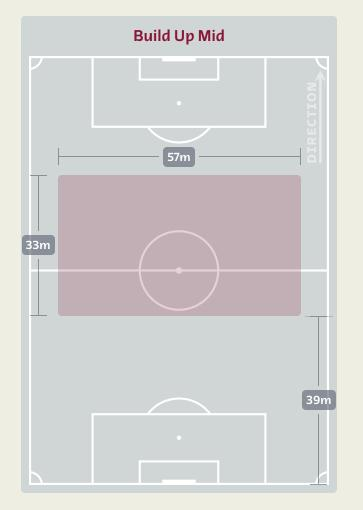


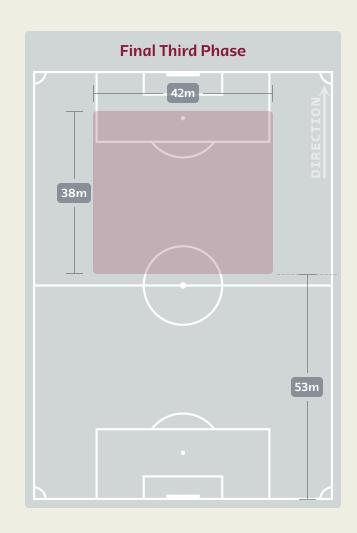
## Brazil 💿

· 🕲 ·



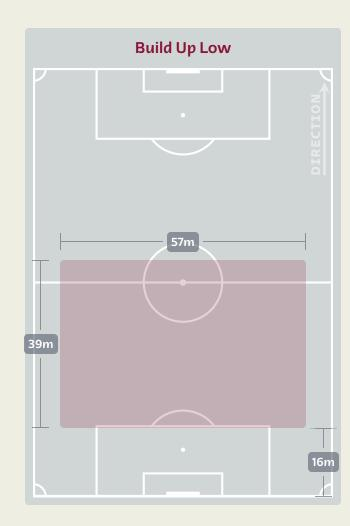
In Possession Line Height & Team Length

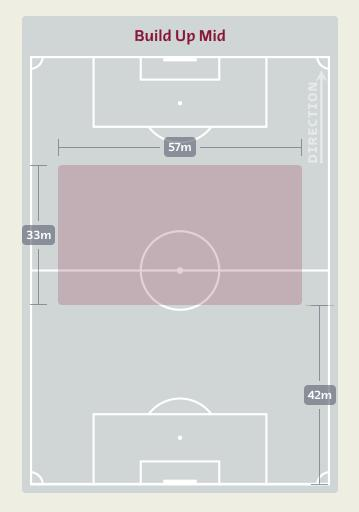


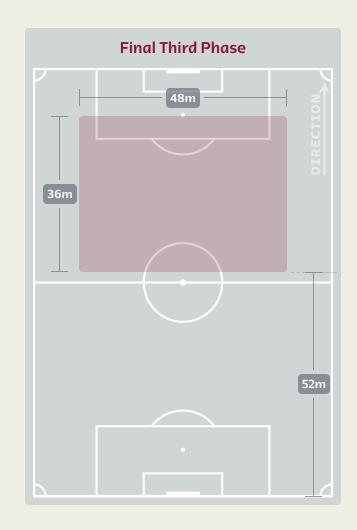


#### In Possession Line Height & Team Length









**Attempted Line Breaks** 

153

45

37

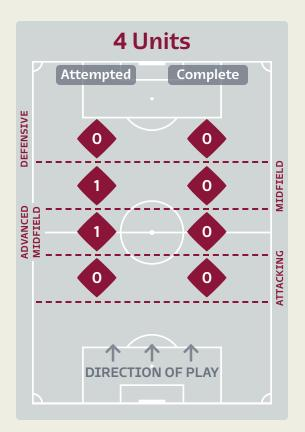


24

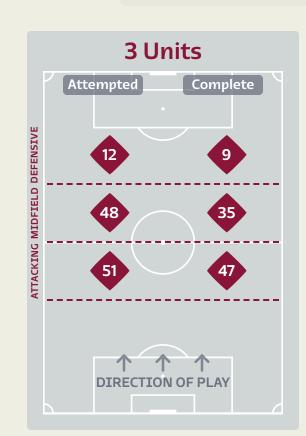
Complete

42

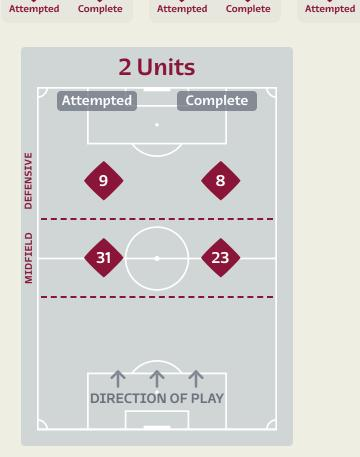
## Brazil



2
2
0



Attempted Line Breaks	111
Inside Shape	52
Outside Shape	59



66

61

Attempted Line Breaks	40
Inside Shape	19
Outside Shape	21

**Attempted Line Breaks** 

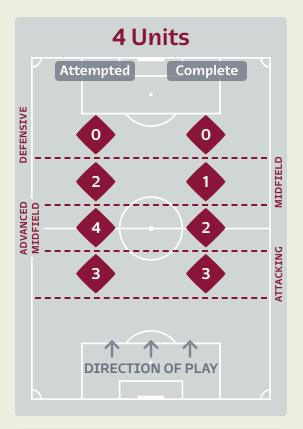
149

60

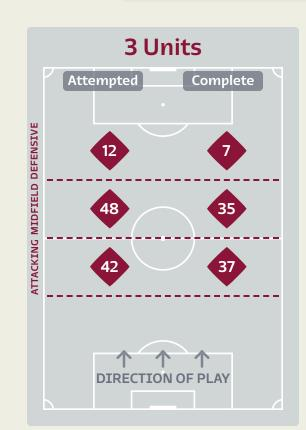
43

#### **Line Breaks**

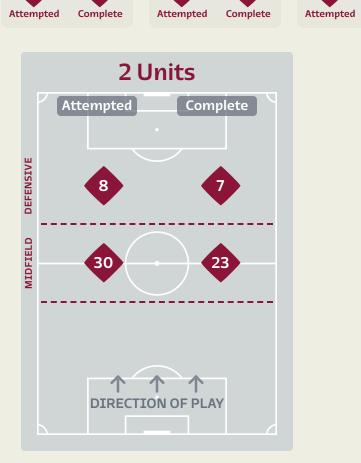




Attempted Line Breaks	9
Inside Shape	6
Outside Shape	3



Attempted Line Breaks	102
Inside Shape	51
Outside Shape	51



51

50

Attempted Line Breaks	38
Inside Shape	21
Outside Shape	17

22

Complete

1

38

#### **Line Breaks**



			4 Units			3 Units			2 Units		Direction			Distribution Type					
#	Player	Line Breaks Attempted	Line Breaks Completed	Line Break Completion %	Attacking Line	Attacking Midfield Line	Midfield Line	Defensive Line	Attacking Line	Midfield Line	Defensive Line	Midfield Line	Defensive Line	Through	Around	Over	Pass	Cross	Ball Progression
1	ALISSON	4	2	50%					2	2				1	1	2	4		
2	DANILO	21	18	85%			1		12	2		5	1	4	13	4	20	1	
3	THIAGO SILVA	19	17	89%					11	3	1	3	1	2	11	6	19		
4	MARQUINHOS	11	7	63%		1			7	3				3	4	4	11		
5	CASEMIRO	25	19	<b>76</b> %					4	10	2	7	2	11	6	8	24	1	
7	LUCAS PAQUETA	14	13	<b>92</b> %					2	6		5	1	7	4	3	14		
9	RICHARLISON	3	2	66%						1	1		1	3			3		
10	NEYMAR	14	11	<b>78</b> %					3	8	3			6	7	1	13		1
11	RAPHINHA	8	4	50%						2	1	4	1	1	5	2	6	1	1
14	EDER MILITAO	16	15	93%					6	6	1	2	1	3	9	4	16		
20	VINICIUS JUNIOR	3	3	100%					1	1	1			1	2		2		1
12	WEVERTON	4	2	50%					2	2						4	4		
13	DANI ALVES	7	6	85%					1	2	1	3		1	4	2	7		
21	RODRYGO	1	1	100%							1			1			1		
24	BREMER	2	1	50%								2		1		1	2		
26	GABRIEL MARTINELLI	1	1	100%									1			1	1		

#### **Line Breaks**





						<b>4 U</b> i	nits			3 Units		2 U	Inits		Direction		Di	stribution 1	Гуре
#	Player	Line Breaks Attempted	Line Breaks Completed	Line Break Completion %	Attacking Line	Attacking Midfield Line	Midfield Line	Defensive Line	Attacking Line	Midfield Line	Defensive Line	Midfield Line	Defensive Line	Through	Around	Over	Pass	Cross	Ball Progression
1	KIM Seunggyu	9	3	33%	1	0	0	0	6	1	0	1	0	4	1	4	9	0	0
3	KIM Jinsu	7	3	42%		1				3		2	1	1	1	5	7		
4	KIM Minjae	21	19	90%	2				10	6		2	1	8	13		19		2
5	JUNG Wooyoung	14	12	85%					5	7		2		4	6	4	14		
6	HWANG Inbeom	15	13	86%		2			3	4	3	3		4	7	4	15		
7	SON Heungmin	5	2	40%			1			1		2	1	4		1	5		
9	CHO Guesung	4	4	100%						2		2		2	2		4		
10	LEE Jaesung	12	10	83%					3	3	1	4	1	6	5	1	11		1
11	HWANG Heechan	11	9	81%						4	3	2	2	4	4	3	9		2
15	KIM Moonhwan	7	7	100%					2	1	2	2		2	3	2	7		
19	KIM Younggwon	18	14	77%					9	6		3		9	5	4	18		
8	PAIK Seungho	7	4	57%						4		2	1	5	1	1	7		
13	SON Junho	12	11	<b>91</b> %					4	4	2	1	1	6	1	5	12		
14	HONG Chul	5	4	80%		1	1			2		1		1	1	3	5		
16	HWANG Uijo																		
18	LEE Kangin	2									1	1			1	1		1	1


#### **Passing Networks**



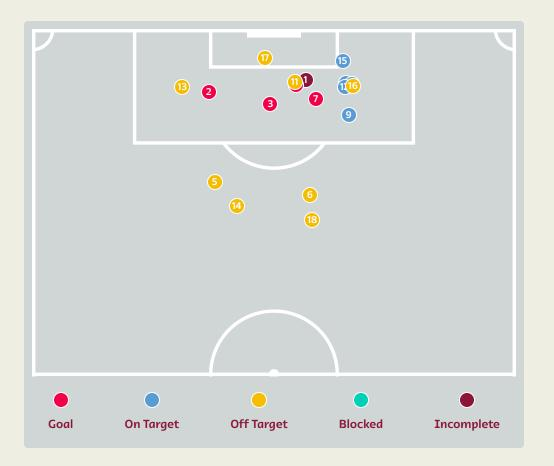
#	Passes From $\downarrow$ to $\rightarrow$	ALISSON	DANILO	THIAGO SILVA	MARQUINHOS	CASEMIRO	LUCAS PAQUETA	RICHARLISON	NEYMAR	RAPHINHA	EDER MILITAO	VINICIUS JUNIOR	WEVERTON	DANI ALVES	RODRYGO	BREMER	GABRIEL MARTINELLI	Top 5 Play	er to Player Passers	_
1	ALISSON		5	6	6	1	0	0	1	1	0	O	0	0	0	0		Player	Passed To	% of Total Team Passes
2	DANILO	2		18	9	13	1	1	11	1	1	4		1				THIAGO SILVA	DANILO	3.7%
3	THIAGO SILVA	2	20		13	8	7	1	5	5	7	6	1	3		2		DANILO	THIAGO SILVA	3.3%
4	MARQUINHOS	4	8	18		7	4	2	3	2	9			2	1	3		MARQUINHOS	THIAGO SILVA	3.3%
5	CASEMIRO	1	13	7	6		5		6	2	4	6		1	3	2	4	DANILO	CASEMIRO	2.4%
7	LUCAS PAQUETA		1	6	5	6		4	2	10	3	4		5		2	1	THIAGO SILVA	MARQUINHOS	2.4%
9	RICHARLISON	1	1		1	3	2		2	1	1	1		1	1					
10	NEYMAR		5	6	1	8	3	5		1	1	4				1				
11	RAPHINHA		3		4	2	5	3	3		6	1		1						
14	EDER MILITAO	1	3	4	11	2	9		1	4		3								
20	VINICIUS JUNIOR		5	2		1		2	7	4	0									
12	WEVERTON						1				0	0		1			1			
13	DANI ALVES			1	2		3			5			1		0		1			
21	RODRYGO					2	1						0	0		1	2			
24	BREMER			8		3				2					1		1			
26	GABRIEL MARTINELLI					2	1		1					1	1	2				

#### **Passing Networks**













Time	Player	Outcome	Body Part	Delivery Type
6	10 NEYMAR	Incomplete - Assist	Right Foot	Cross
6	20 VINICIUS JUNIOR	On Target - Goal	Right Foot	Loose Ball
12	10 NEYMAR	On Target - Goal	Right Foot	Penalty
28	9 RICHARLISON	On Target - Goal	Left Foot	Pass
30	11 RAPHINHA	Off Target	Left Foot	Pass
33	5 CASEMIRO	Off Target	Right Foot	Pass
35	7 LUCAS PAQUETA	On Target - Goal	Right Foot	Cross
45	7 LUCAS PAQUETA	On Target - Saved	Left Foot	Pass
45	11 RAPHINHA	Deflected On Target - Defensive Event	Left Foot	Interception
48	9 RICHARLISON	On Target - Saved	Right Foot	Pass
48	10 NEYMAR	Off Target	Right Foot	Other
53	11 RAPHINHA	On Target - Saved	Left Foot	Pass
54	20 VINICIUS JUNIOR	Off Target	Right Foot	Pass
57	11 RAPHINHA	Deflected Off Target - Defensive Event	Left Foot	Freekick
61	11 RAPHINHA	On Target - Saved	Right Foot	Ball Progression
88	13 DANI ALVES	Deflected Off Target - Defensive Event	Right Foot	Cross
89	24 BREMER	Off Target	Head	Cross

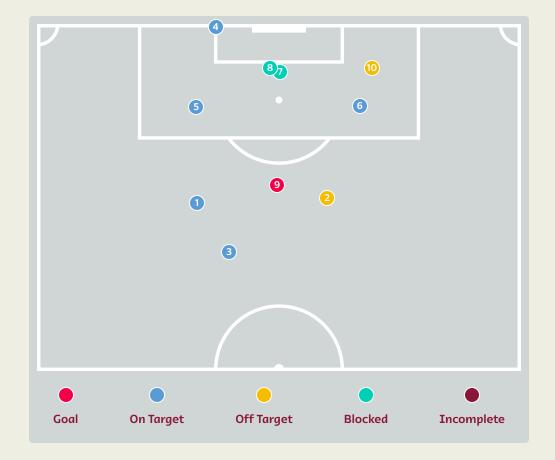
#### · 🕲 ·



Time	Player	Outcome	Body Part	Delivery Type
92	13 DANI ALVES	Off Target	Right Foot	Loose Ball

#### • 🕲 •





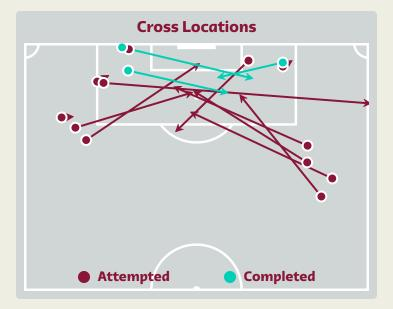


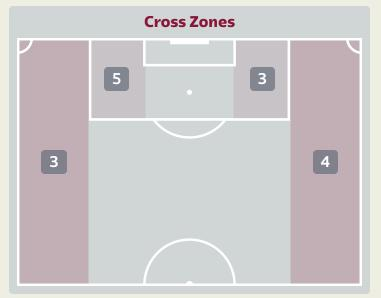




Time	Player	Outcome	Body Part	Delivery Type
16	11 HWANG Heechan	On Target - Saved	Right Foot	Other
16	6 HWANG Inbeom	Off Target	Left Foot	Pass
24	11 HWANG Heechan	On Target - Saved	Right Foot	Pass
31	11 HWANG Heechan	On Target - Saved	Right Foot	Ball Progression
46	7 SON Heungmin	On Target - Saved	Right Foot	Pass
67	11 HWANG Heechan	On Target - Saved	Right Foot	Loose Ball
67	7 SON Heungmin	Incomplete - Blocked	Right Foot	Loose Ball
67	7 SON Heungmin	Incomplete - Blocked	Right Foot	Loose Ball
75	8 PAIK Seungho	On Target - Goal	Left Foot	Loose Ball
89	11 HWANG Heechan	Off Target	Right Foot	Pass

#### Crosses (Open Play)





	Delivery Type								
Inswing	2								
Outswing									
Driven	3								
Lofted			8						
Cutback	1								
Push Cross	1								
Total					15				
	0	4	8	12	16				
	empted	l	Co	ompleted 3					
	Most Crosses Attempted <b>5</b>								
RAPHINHA									
		PTCHT V	VINGER						

Deliveru Tune

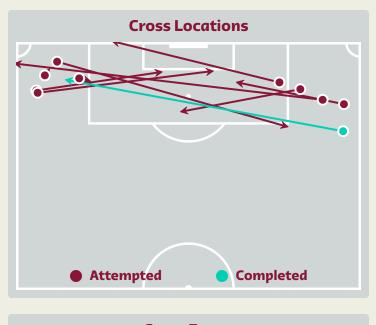
				<b>.</b>			Push	Total
#	Player	Inswing	Outswing	Driven	Lofted	Cutback	Cross	Attempted
1	ALISSON							
2	DANILO				1			1
3	THIAGO SILVA							
4	MARQUINHOS							
5	CASEMIRO				1			1
7	LUCAS PAQUETA							
9	RICHARLISON							
10	NEYMAR							
11	RAPHINHA	2		2		1		5
14	EDER MILITAO							
20	VINICIUS JUNIOR			1	4			5
12	WEVERTON							
13	DANI ALVES				1			1
21	RODRYGO						1	1
24	BREMER							
26	GABRIEL MARTINELLI				1			1



Brazil

12

#### Crosses (Open Play)





Delivery Type								
Inswing								
Outswing		3						
Driven		4						
Lofted								
Cutback	1							
Push Cross	2							
Total				10				
	0	3	6	9				
Atte	empte	d	Со	mpleted				
1	.0			1				
<b>1</b>	.0			<b>H</b> (1)				
Most Crosses Attempted								
wost crosses Attempted								
Λ								
KIM Moonhwan								

KIM Moonhwan **RIGHT BACK** 

### Korea Republic



#	Player	Inswing	Outswing	Driven	Lofted	Cutback	Push Cross	Total Attempted
1	KIM Seunggyu							
3	KIM Jinsu			1				1
4	KIM Minjae							
5	JUNG Wooyoung							
6	HWANG Inbeom							
7	SON Heungmin							
9	CHO Guesung							
10	LEE Jaesung							
11	HWANG Heechan			1			2	3
15	KIM Moonhwan		1	2		1		4
19	KIM Younggwon							
8	PAIK Seungho							
13	SON Junho							
14	HONG Chul		2					2
16	HWANG Uijo							
18	LEE Kangin							

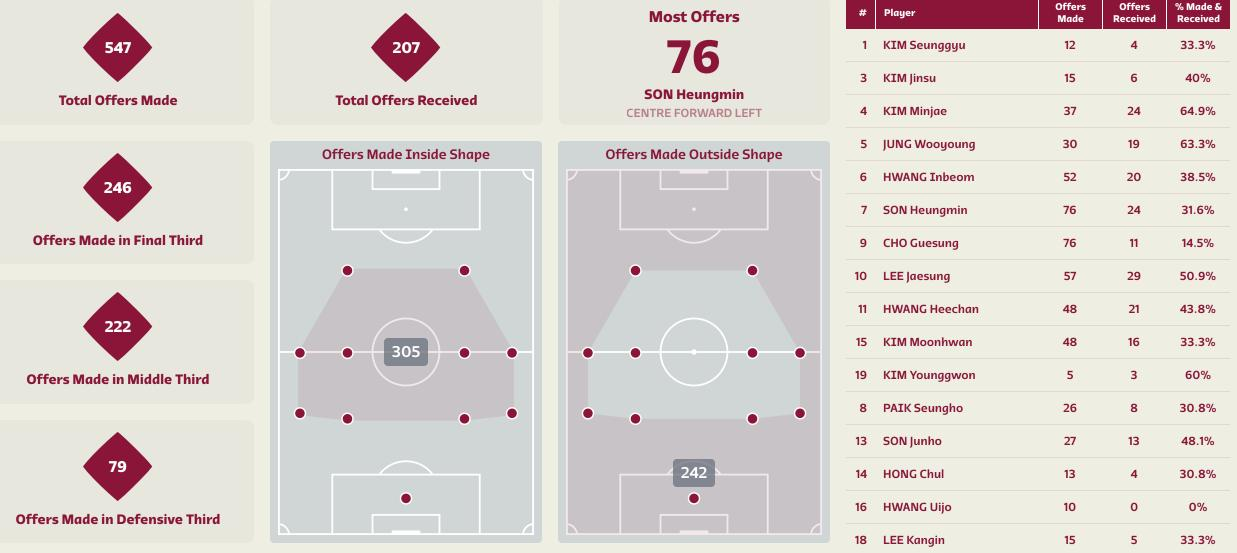
#### **Offering to Receive**



		Most Offers	#	Player	Offers Made	Offers Received	% Made & Received
666	240	93	1	ALISSON	9	3	33.3%
		LUCAS PAQUETA	2	DANILO	66	28	42.4%
Total Offers Made	Total Offers Received	RIGHT CENTRE MIDFIELD	3	THIAGO SILVA	17	13	76.5%
	Offers Made Inside Shape	Offers Made Outside Shape	4	MARQUINHOS	65	31	47.7%
239			5	CASEMIRO	68	28	41.2%
			7	LUCAS PAQUETA	93	23	24.7%
Offers Made in Final Third			9	RICHARLISON	84	12	14.3%
	•	• •	10	NEYMAR	66	27	40.9%
200			11	RAPHINHA	51	23	45.1%
288	<b>350</b>		14	EDER MILITAO	32	18	56.2%
Offers Made in Middle Third			20	VINICIUS JUNIOR	56	14	25%
		• • • •	12	WEVERTON	2	0	0%
			13	DANI ALVES	25	12	48%
139		316	21	RODRYGO	5	1	20%
Offers Made in Defensive Third			24	BREMER	5	3	60%
			26	GABRIEL MARTINELLI	22	4	18.2%

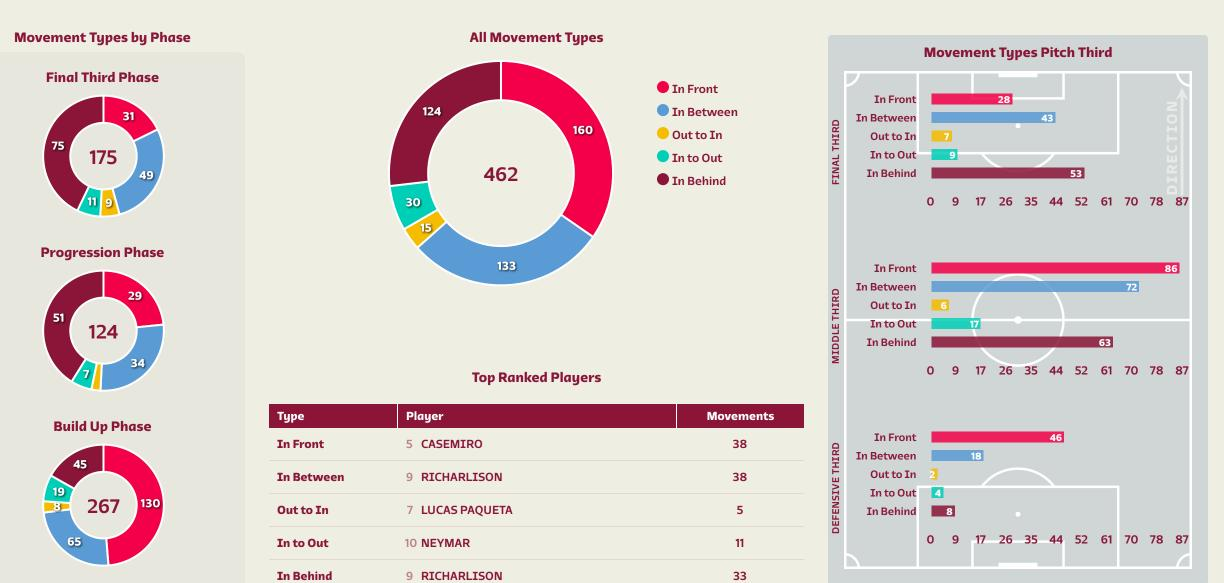






#### **Movement to Receive**

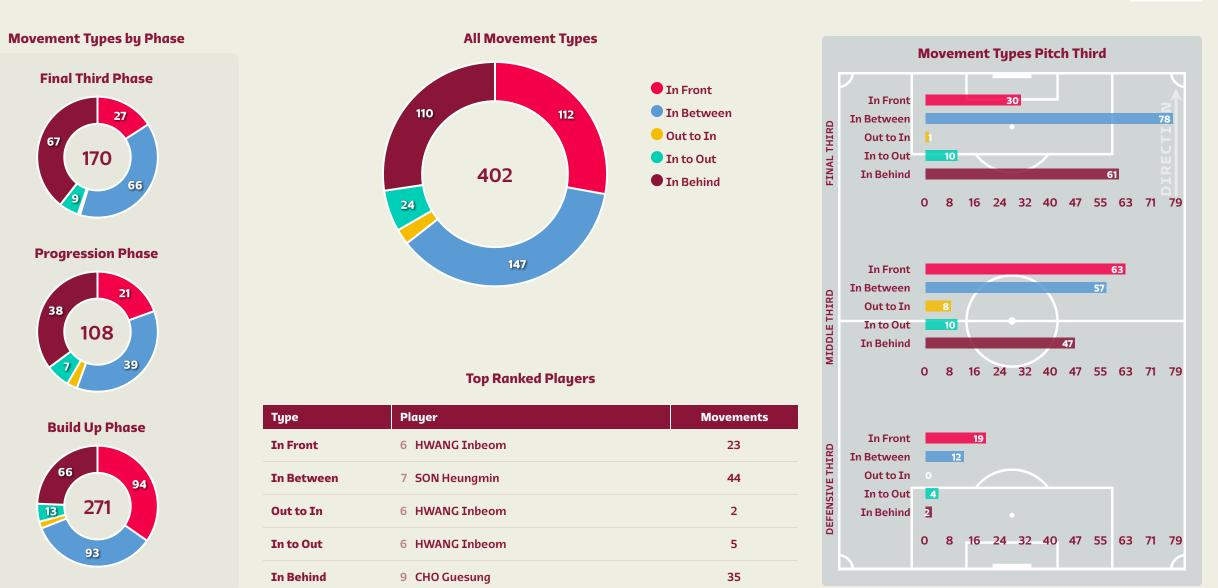




• 🕲 •

#### **Movement to Receive**





• 🕲 •



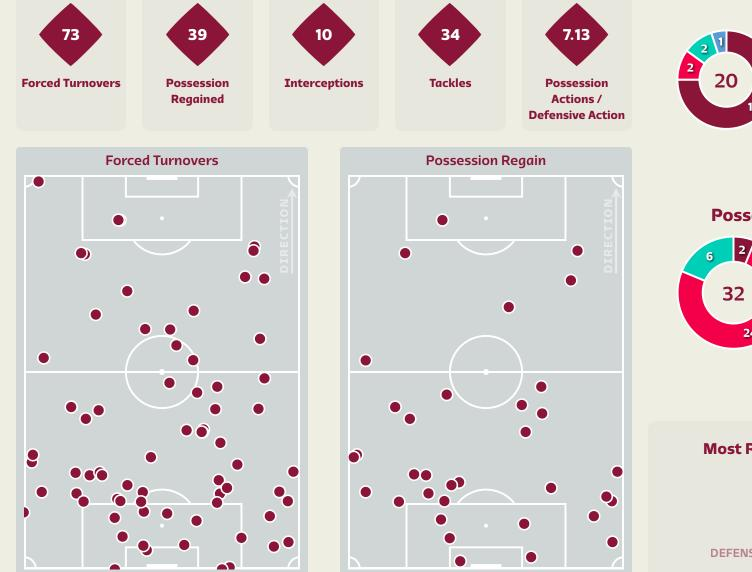
#### ------ 🔹 🖕 🖕 • • • • • • •

## **OUT OF POSSESSION**



#### • 🕲 •

#### **Defensive Actions**



Blo	cks
	Passes
	Attempts at Goal
	Crosses
	Clearances

#### **Possession Contests**



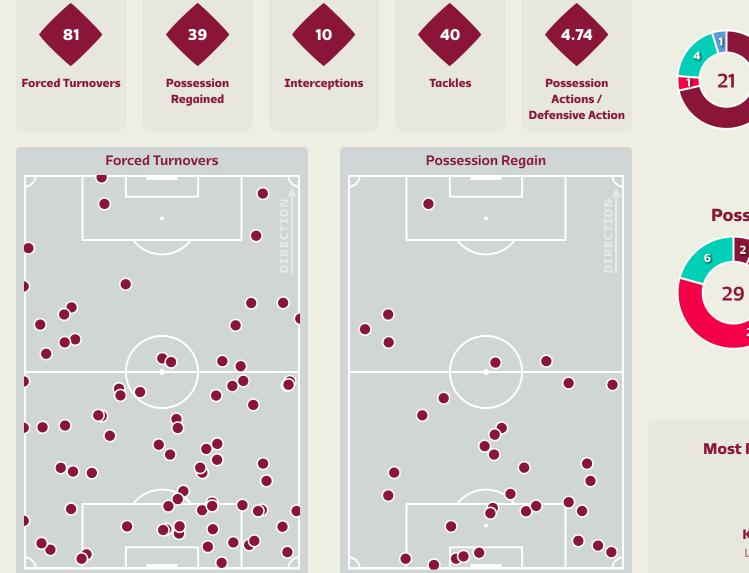
Most Possession Regains

**CASEMIRO** DEFENSIVE MIDFIELD CENTRE

#	Player	Total Possession Regains
1	ALISSON	2
2	DANILO	1
3	THIAGO SILVA	4
4	MARQUINHOS	3
5	CASEMIRO	6
7	LUCAS PAQUETA	6
9	RICHARLISON	1
10	NEYMAR	
11	RAPHINHA	4
14	EDER MILITAO	5
20	VINICIUS JUNIOR	4
12	WEVERTON	
13	DANI ALVES	
21	RODRYGO	2
24	BREMER	1
26	GABRIEL MARTINELLI	

Brazil

#### **Defensive Actions**



#### Blocks Passes Attempts at Goal Crosses Clearances

#### **Possession Contests**



Most Possession Regains

**KIM Younggwon** LEFT CENTRE BACK

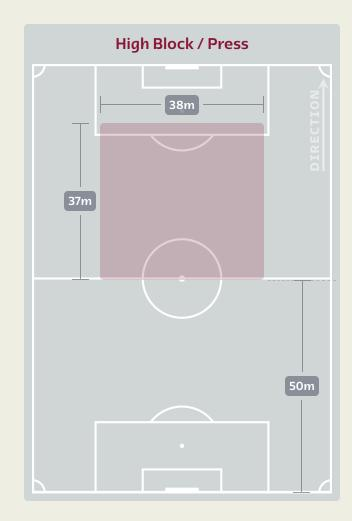
#	Player	Total Possession Regains
1	KIM Seunggyu	4
3	KIM Jinsu	3
4	KIM Minjae	5
5	JUNG Wooyoung	
6	HWANG Inbeom	1
7	SON Heungmin	
9	CHO Guesung	1
10	LEE Jaesung	2
11	HWANG Heechan	3
15	KIM Moonhwan	5
19	KIM Younggwon	8
8	PAIK Seungho	1
13	SON Junho	5
14	HONG Chul	1
16	HWANG Uijo	
18	LEE Kangin	

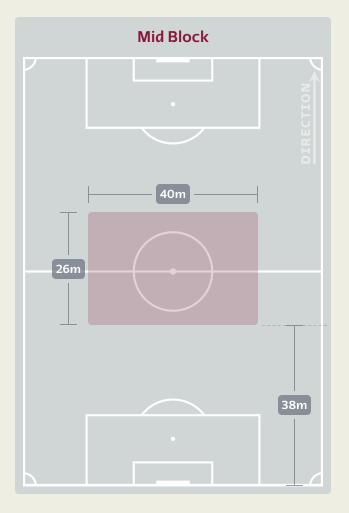
Korea Republic

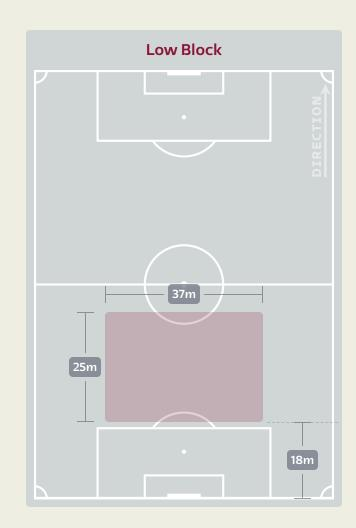
· 🕲 ·

#### **Defensive Line Height & Team Length**



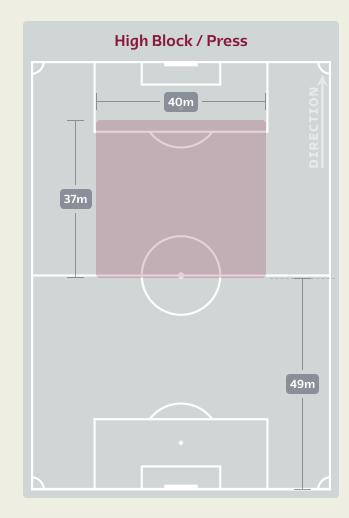


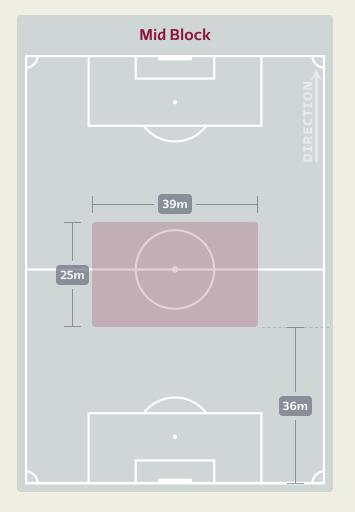


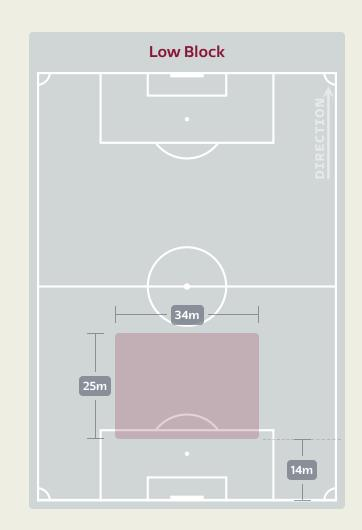


#### **Defensive Line Height & Team Length**



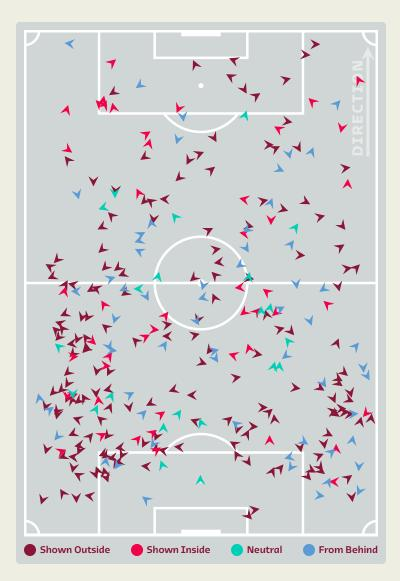






#### **Defensive Pressure**

Brazil





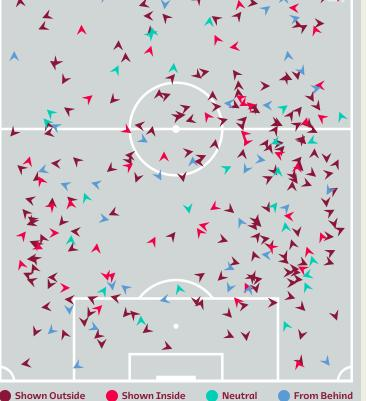
**Most Direct Pressures** 



#### **Most Direct Pressures**



# Korea Republic









## GOALKEEPING

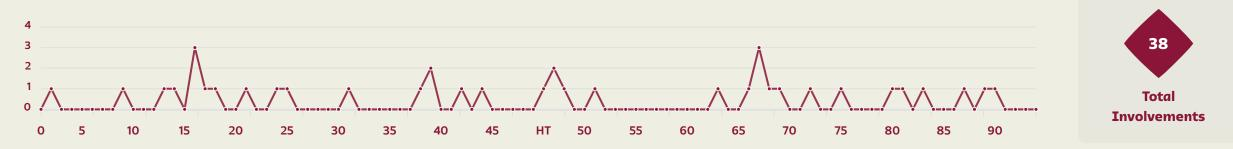


#### • 🕲 •

#### **Goalkeeping Involvement**











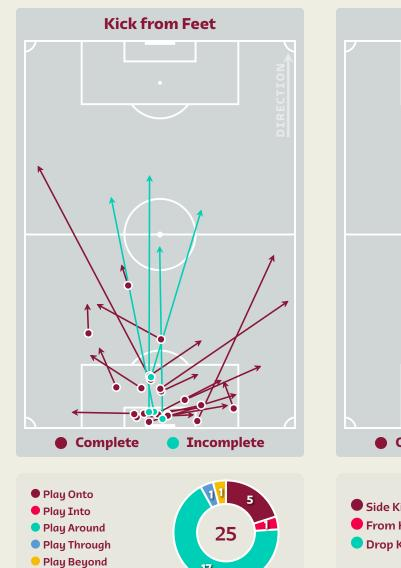


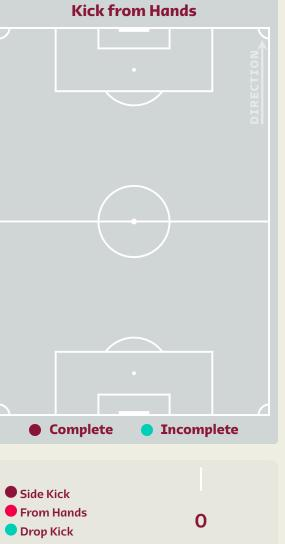
• Other

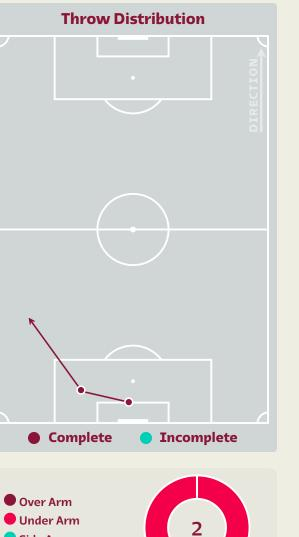


#### **Goalkeeping Distribution**



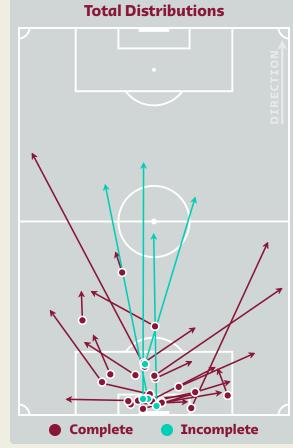






Side Arm

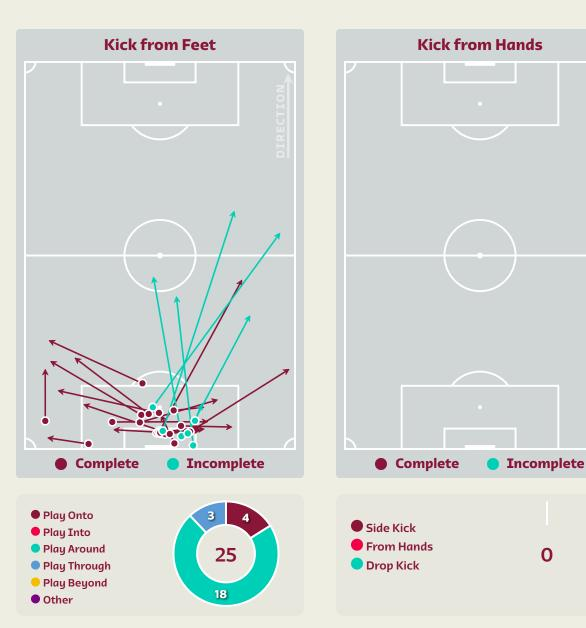
Chest

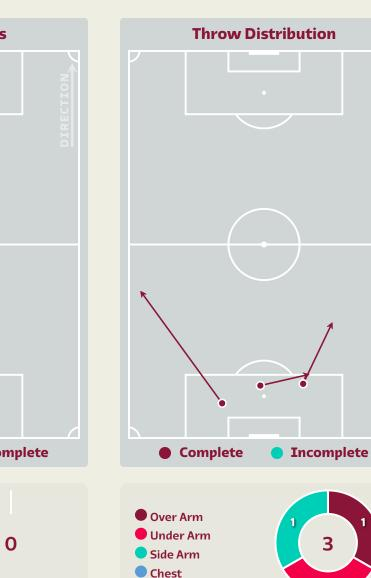


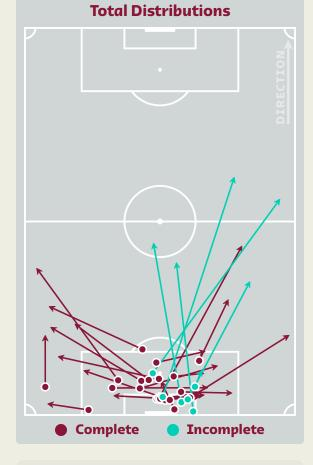


#### **Goalkeeping Distribution**





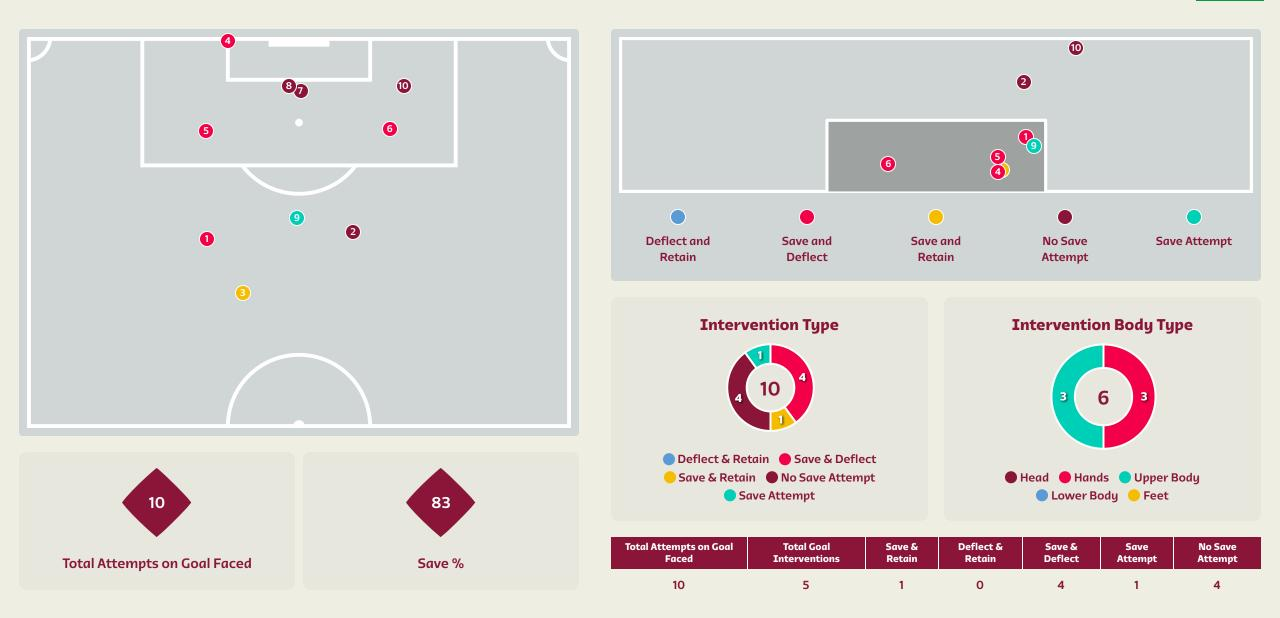






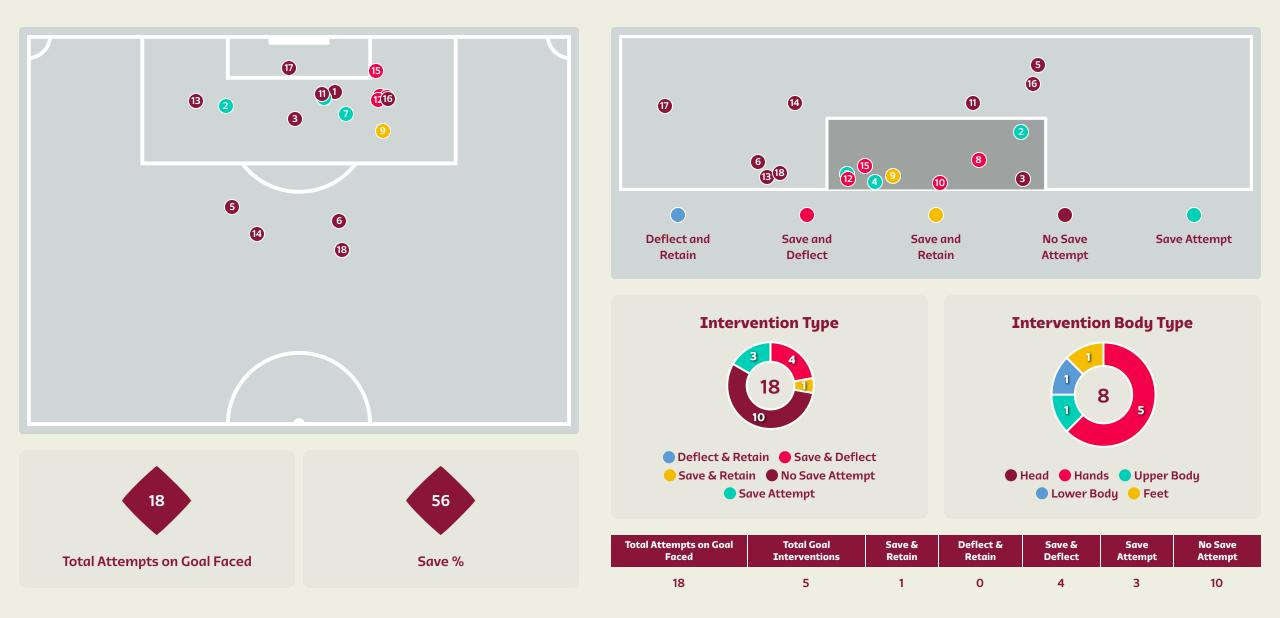
#### **Goal Prevention**





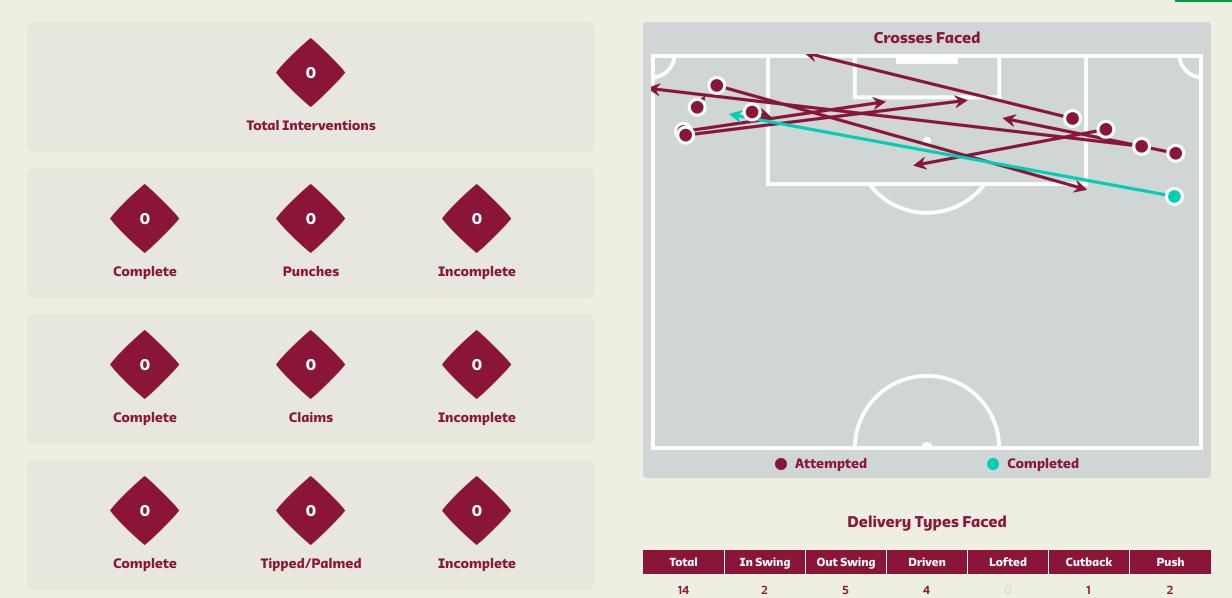
#### **Goal Prevention**





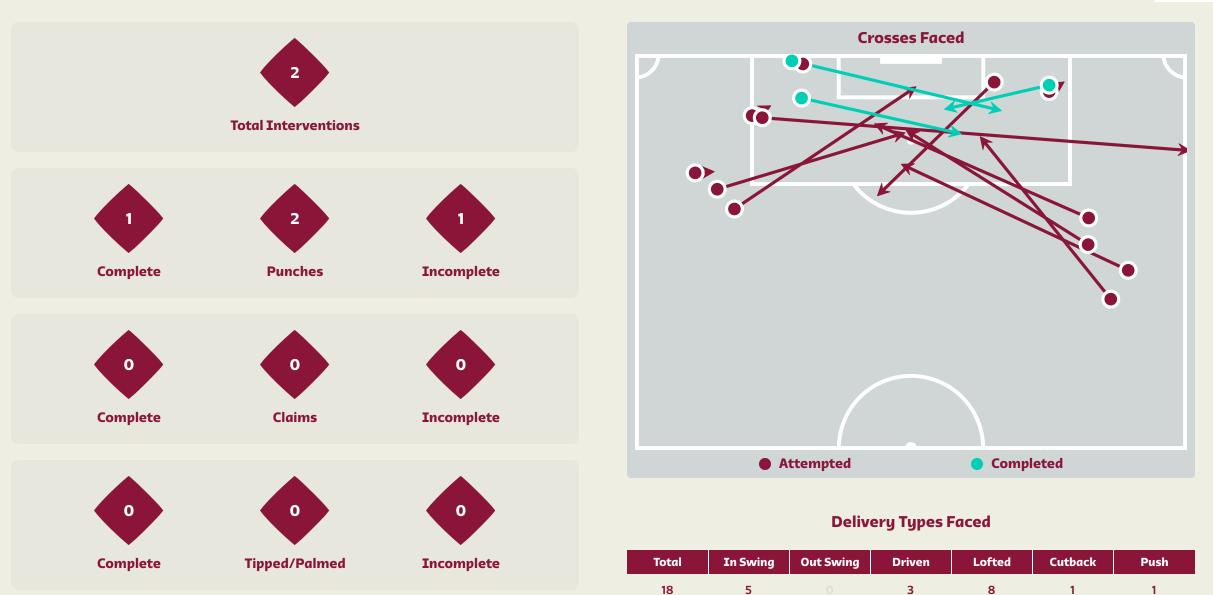
#### **Aerial Control**





### **Aerial Control**









# **SET PLAYS**

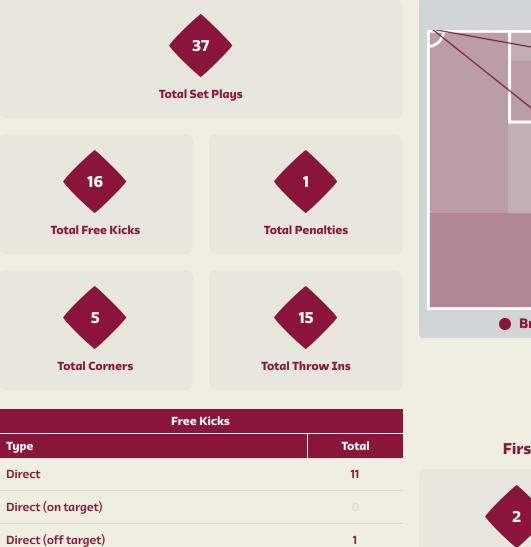


Indirect

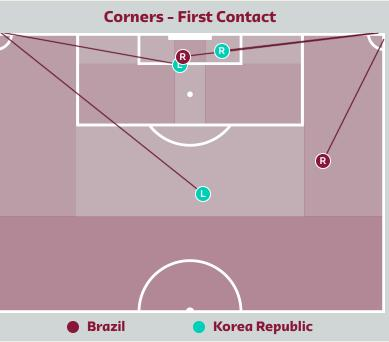
• 🕲 •

### **Set Plays - Corners**





5



Delivery Type	From Left Side	From Right Side	Total
Direct to Area	1	2	3
Short	1	1	2
Edge of Penalty Area			

Delivery Style	Total
Inswing	3
Outswing	
Driven	

Top 5 Player First Contacts											
Player	Team	Total									
NEYMAR	Brazil	1									
BREMER	Brazil	1									
KIM Minjae	Korea Republic	1									
CHO Guesung	Korea Republic	1									
SON Junho	Korea Republic	1									

#### **First Contacts on Brazil Crosses**







By Korea Republic

Direct

Indirect

Direct (on target)

Direct (off target)

### **Set Plays - Corners**





Total

3

1

Total

1

2

	Corners - First	Contact	Delivery Type	From Left Side	From Right Side
25		RR	Direct to Area	1	2
Total Set Plays	•		Short		1
8		R	Edge of Penalty Area		
Total Free Kicks Total Penalti	ties				
			Delivery Style		
			Inswing		
4 13	Korea Republic	🔵 Brazil	Outswing		
Total Corners Total Throw 1	Ins		Driven		
Free Kicks					
Туре	Total First Contacts on Korea	Republic Crosses			

#### First Contacts on Korea Republic Crosses



8

**By Korea Republic** 



3	
By Brazil	

Top 5 Player First Contacts											
Player	Team	Total									
RICHARLISON	Brazil	3									
HWANG Inbeom	Korea Republic	1									



#### 

## INDIVIDUAL DATA IN POSSESSION



## **In Possession - Distributions**



#	Player	Passes Attempted	Passes Completed	Pass Completion %	Switches of Play	Crosses Attempted	Crosses Completed	Line Breaks Attempted	Line Breaks Completed	Line Break Completion %	Ball Progressions	Take Ons	Step Ins	Attempts at Goal	Goals
1	ALISSON	22	20	91%	0	0	0	4	2	50%	0	0	0	0	0
2	DANILO	74	68	92%	1	1		21	18	85%					
3	THIAGO SILVA	85	83	98%	5			19	17	89%	1		1		
4	MARQUINHOS	74	68	92%	1			11	7	63%	2		2		
5	CASEMIRO	73	65	89%	2	1		25	19	76%	1		1	1	
7	LUCAS PAQUETA	57	52	91%				14	13	92%				2	1
9	RICHARLISON	19	15	<b>79%</b>				3	2	66%	4	3	1	2	1
10	NEYMAR	45	36	80%		1		14	11	78%	3	2	1	3	1
11	RAPHINHA	39	32	82%		7	2	8	4	50%	6	3	3	5	
14	EDER MILITAO	47	46	98%	2			16	15	93%					
20	VINICIUS JUNIOR	23	21	91%		5	1	3	3	100%	8	3	5	2	1
12	WEVERTON	5	3	60%				4	2	50%					
13	DANI ALVES	17	15	88%		1		7	6	85%				2	
21	RODRYGO	7	6	86%		1		1	1	100%					
24	BREMER	18	16	89%				2	1	50%				1	
26	GABRIEL MARTINELLI	11	10	91%		1	1	1	1	100%					

## **In Possession - Offers & Receptions**



				Offer move	ement types			
# Player	Total Offers	In Front	In Between	Out to In	In to Out	In Behind	No Movement	Offers Received
1 ALISSON	9	0	0	0	0	0	9	3
2 DANILO	66	30	9			5	22	28
3 THIAGO SILVA	17						17	13
4 MARQUINHOS	65	8	4			1	52	31
5 CASEMIRO	68	38	18		1		11	28
7 LUCAS PAQUETA	93	31	28	5	8	10	11	23
9 RICHARLISON	84	1	38	2	6	33	4	12
10 NEYMAR	66	8	22	4	11	14	7	27
11 RAPHINHA	51	5	2	2		23	19	23
14 EDER MILITAO	32	17	1				14	18
20 VINICIUS JUNIOR	56	4	8		1	26	17	14
12 WEVERTON	2						2	
13 DANI ALVES	25	14	1	1	1	3	5	12
21 RODRYGO	5	1	1		1	1	1	1
24 BREMER	5	3					2	3
26 GABRIEL MARTINELLI	22		1	1	1	8	11	4

### **In Possession - Distributions**



#	Player	Passes Attempted	Passes Completed	Pass Completion %	Switches of Play	Crosses Attempted	Crosses Completed	Line Breaks Attempted	Line Breaks Completed	Line Break Completion %	Ball Progressions	Take Ons	Step Ins	Attempts at Goal	Goals
1	KIM Seunggyu	28	22	79%				9	3	33%					
3	KIM Jinsu	27	23	85%		1		7	3	42%					
4	KIM Minjae	70	66	94%	2			21	19	90%	3		3		
5	JUNG Wooyoung	35	33	94%	2			14	12	85%					
6	HWANG Inbeom	51	42	82%	2			15	13	86%	3	1	2	1	
7	SON Heungmin	26	19	73%		3		5	2	40%				3	
9	CHO Guesung	15	12	80%				4	4	100%	1	1			
10	LEE Jaesung	46	40	87%	1			12	10	83%	1		1		
11	HWANG Heechan	53	46	87%		3		11	9	81%	6	2	4	5	
15	KIM Moonhwan	46	46	100%	1	4	1	7	7	100%	1	1			
19	KIM Younggwon	62	55	89%	1			18	14	77%					
8	PAIK Seungho	25	20	80%				7	4	57%				1	1
13	SON Junho	39	38	97%	2			12	11	<b>91</b> %					
14	HONG Chul	18	17	94%	3	2		5	4	80%					
16	HWANG Uijo														
18	LEE Kangin	7	7	100%		1		2			1		1		

## **In Possession - Offers & Receptions**



		Offer movement types												
# Player	Total Offers	In Front	In Between	Out to In	In to Out	In Behind	No Movement	Offers Received						
1 KIM Seunggyu	12	0	0	0	0	0	12	4						
3 KIM Jinsu	15		1	1	1	6	6	6						
4 KIM Minjae	37	1	1				35	24						
5 JUNG Wooyoung	30	17	6				7	19						
6 HWANG Inbeom	52	23	13	2	5	3	6	20						
7 SON Heungmin	76	8	44	1	3	14	6	24						
9 CHO Guesung	76	2	32	2	5	35		11						
10 LEE Jaesung	57	11	19	2	4	10	11	29						
11 HWANG Heechan	48	6	10	1		12	19	21						
15 KIM Moonhwan	48	11	1		1	16	19	16						
19 KIM Younggwon	5	1					4	3						
8 PAIK Seungho	26	9	12		4	1		8						
13 SON Junho	27	14	2				11	13						
14 HONG Chul	13	1				5	7	4						
16 HWANG Uijo	10	1	2			7								
18 LEE Kangin	15	7	4		1	1	2	5						



#### 

# INDIVIDUAL DATA OUT OF POSSESSION



## **Out of Possession**



#	Player	Tackles Made / Won	Blocks	Interceptions	Pressing Direct	Pressing Indirect	Forced Turnovers	Duels Won - Aerial	Duels Won - Physical	Possession Contests won	Clearances	Loose Ball Receptions	Pushing On	Pushing On into Pressing	Possession Regains	Possession Interrupted
1	ALISSON	0/0	0	0	0	0	0	0	0	0	0	2	0	0	2	0
2	DANILO	3/0		1	3	22		1		1	1	5	29	16	1	2
3	THIAGO SILVA	2/1	3	1	2	10		1		1	2	3	24	10	4	3
4	MARQUINHOS		3		3	5		2		3	3	5	21	3	3	3
5	CASEMIRO	10 / 2	2	3	13	23					2	8	29	12	6	4
7	LUCAS PAQUETA	4/3	1	2	4	27		1		1	1	4	47	13	6	2
9	RICHARLISON	1/0	2		2	53			1	2	3	7	33	17	1	4
10	NEYMAR					15						3	9	7		
11	RAPHINHA	4/2	3	1	6	29						6	37	13	4	4
14	EDER MILITAO	4/2	3		8	14			1	2	2	5	22	10	5	2
20	VINICIUS JUNIOR	4/1	2	1	7	34						2	14	7	4	1
12	WEVERTON															
13	DANI ALVES					3		1		1		2	4	2		
21	RODRYGO		2			10						1	9	2	2	
24	BREMER	1/0		1	2	4		2		2		2	6		1	1
26	GABRIEL MARTINELLI	1/0				11						1	10	5		

## **Out of Possession**



#	Player	Tackles Made / Won	Blocks	Interceptions	Pressing Direct	Pressing Indirect	Forced Turnovers	Duels Won - Aerial	Duels Won - Physical	Possession Contests won	Clearances	Loose Ball Receptions	Pushing On	Pushing On into Pressing	Possession Regains	Possession Interrupted
1	KIM Seunggyu											3			4	
3	KIM Jinsu	4/0		2	3	11					1	2	17	5	3	2
4	KIM Minjae	1/0	2	2	1	11		4		4	4	5	52	8	5	4
5	JUNG Wooyoung	1/0	1		3	11		2		2		5	24	4		1
6	HWANG Inbeom	4/1	1		3	20		1		1		3	42	12	1	1
7	SON Heungmin		1			35					1	7	22	15		2
9	CHO Guesung	1/0	1		2	46		2		2	2	5	51	29	1	1
10	LEE Jaesung	5/1	2		8	42						3	45	31	2	1
11	HWANG Heechan	6 / 1	1	1	9	31				1		4	33	14	3	
15	KIM Moonhwan	7/3	4		5	25				1	4	5	34	14	5	7
19	KIM Younggwon	1/1	3	2	2	3		3		3	4	3	6		8	2
8	PAIK Seungho	4/1			3	7		1		2		6	20	5	1	
13	SON Junho	5/1	5	2	8	4				1	1	3	19	7	5	1
14	HONG Chul		2	1		14		1		1		3	14	7	1	1
16	HWANG Uijo					10							11	9		
18	LEE Kangin	1/0			2	10							9	6		



#### -----

## INDIVIDUAL DATA PHYSICAL



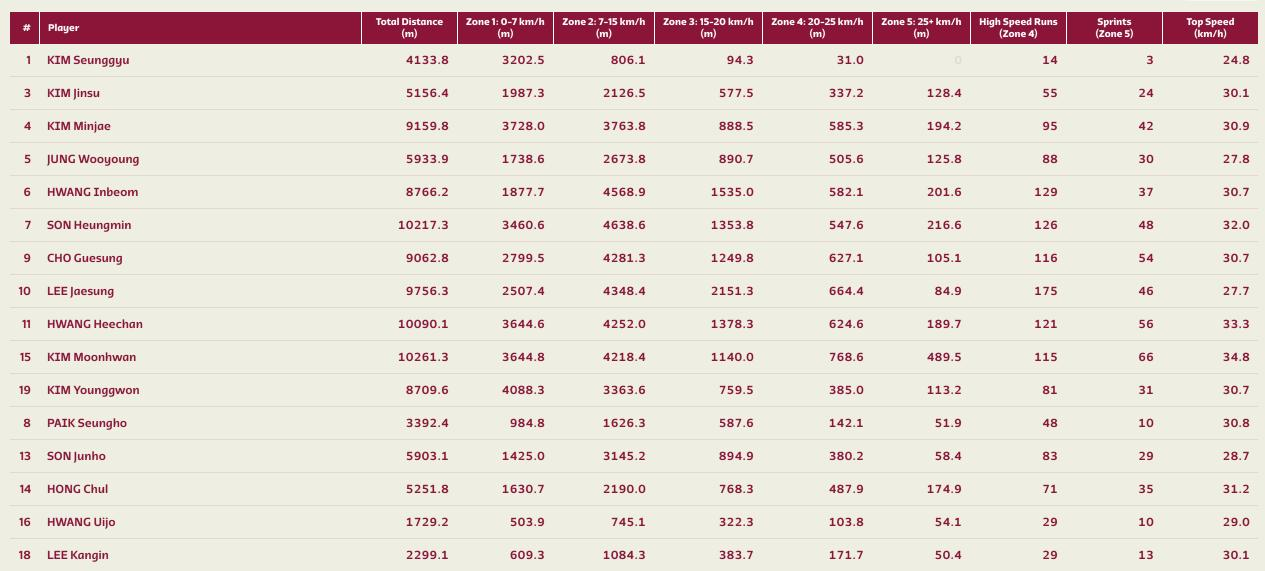
#### • 🕲 •

## **Physical Data**



#	Player	Total Distance (m)	Zone 1: 0-7 km/h (m)	Zone 2: 7-15 km/h (m)	Zone 3: 15-20 km/h (m)	Zone 4: 20-25 km/h (m)	Zone 5: 25+ km/h (m)	High Speed Runs (Zone 4)	Sprints (Zone 5)	Top Speed (km/h)
1	ALISSON	4278.9	3421.0	799.3	52.6	6.0	0	8	1	22.7
2	DANILO	8093.7	2995.5	2968.0	1210.8	682.3	237.1	105	46	33.2
3	THIAGO SILVA	8379.2	4118.4	2946.1	922.5	300.0	92.2	78	27	30.8
4	MARQUINHOS	9619.7	3805.6	4104.7	1068.8	500.2	140.4	94	37	31.6
5	CASEMIRO	11563.9	3284.2	6335.9	1528.7	387.4	27.8	118	29	28.1
7	LUCAS PAQUETA	11080.2	3745.1	4998.3	1537.9	652.6	145.1	137	51	29.8
9	RICHARLISON	11150.0	3608.2	4476.7	1770.6	889.8	404.7	153	68	32.7
10	NEYMAR	7925.9	3383.6	3097.4	853.6	435.9	155.3	77	28	31.1
11	RAPHINHA	10709.3	3913.2	3881.1	1545.4	899.6	470.1	150	70	32.4
14	EDER MILITAO	7142.3	2652.6	3095.5	914.2	386.4	94.3	83	33	31.0
20	VINICIUS JUNIOR	7819.0	3273.8	2420.0	1026.6	621.6	477.0	100	51	34.0
12	WEVERTON	751.0	583.6	124.9	24.0	18.5		3	1	22.8
13	DANI ALVES	3239.4	1052.8	1635.5	322.6	189.2	39.5	29	13	27.7
21	RODRYGO	1989.0	412.7	945.9	372.1	113.4	144.8	33	11	30.5
24	BREMER	2351.6	766.6	1105.0	266.4	179.0	34.6	19	10	31.6
26	GABRIEL MARTINELLI	2373.0	750.6	1078.8	262.2	191.5	89.9	33	17	31.2







#### -----

